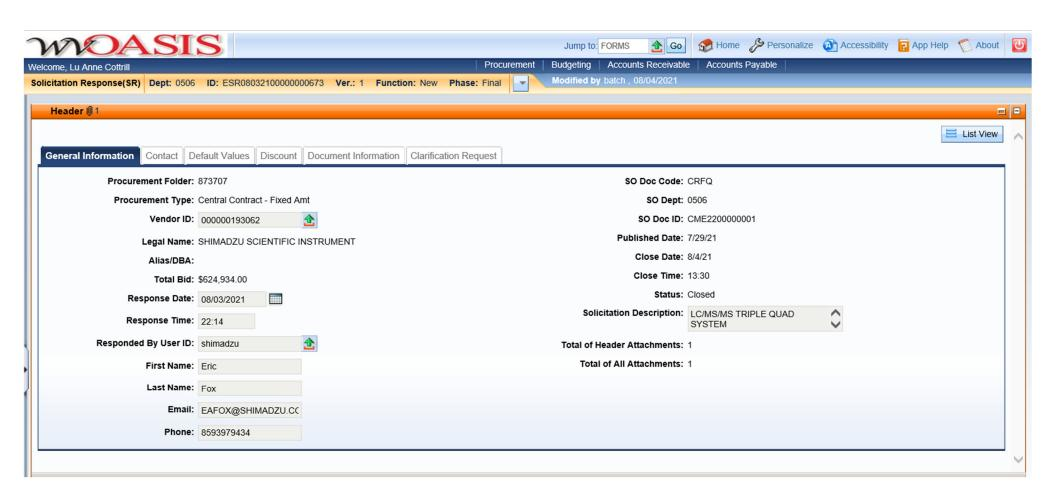
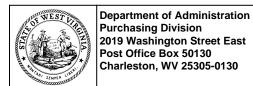


2019 Washington Street, East Charleston, WV 25305 Telephone: 304-558-2306 General Fax: 304-558-6026

Bid Fax: 304-558-3970

The following documentation is an electronically-submitted vendor response to an advertised solicitation from the *West Virginia Purchasing Bulletin* within the Vendor Self-Service portal at *wvOASIS.gov*. As part of the State of West Virginia's procurement process, and to maintain the transparency of the bid-opening process, this documentation submitted online is publicly posted by the West Virginia Purchasing Division at *WVPurchasing.gov* with any other vendor responses to this solicitation submitted to the Purchasing Division in hard copy format.





State of West Virginia Solicitation Response

Proc Folder:

873707

Solicitation Description:

LC/MS/MS TRIPLE QUAD SYSTEM

Proc Type:

Central Contract - Fixed Amt

Solicitation Closes	Solicitation Response	Version
2021-08-04 13:30	SR 0506 ESR08032100000000673	1

VENDOR

000000193062

SHIMADZU SCIENTIFIC INSTRUMENT

Solicitation Number: CRFQ 0506 CME2200000001

Total Bid: 624934 **Response Date:** 2021-08-03 **Response Time:** 22:14:18

Comments: We will offer the same level of discount if the payment is made within the Net30 window.

FOR INFORMATION CONTACT THE BUYER

Crystal G Hustead (304) 558-2402 crystal.g.hustead@wv.gov

Vendor Signature X

FEIN# DATE

All offers subject to all terms and conditions contained in this solicitation

 Date Printed:
 Aug 4, 2021
 Page: 1
 FORM ID: WV-PRC-SR-001 2020/05

Line	Comm Ln Desc	Qty	Unit Issue	Unit Price	Ln Total Or Contract Amount
1	LC/MS/MS Triple Quad System	1.00000	EA	488594.000000	488594.00

Comm Code	Manufacturer	Specification	Model #	
42000000				

Commodity Line Comments: Discounted Pricing Shown In Bid Packet

Extended Description:

Section 3.1 LC/MS/MS Triple Quad System

3.1.9 UHPLC

3.1.10 Pumping System

3.1.11 Autosampler

3.1.12 Column Oven

3.1.13 Triple Quadrupole Mass Spectrometer

Line	Comm Ln Desc	Qty	Unit Issue	Unit Price	Ln Total Or Contract Amount
2	Nitrogen Generator	1.00000	EA	28200.000000	28200.00

Comm Code	Manufacturer	Specification	Model #	
42000000				

Commodity Line Comments: Discounted Pricing Shown In Bid Packet

Extended Description:

3.2 Nitrogen Generator

The supplied generator must meet the requirements of the LC/MS/MS system.

Line	Comm Ln Desc	Qty	Unit Issue	Unit Price	Ln Total Or Contract Amount
3	Plate Changer	1.00000	EA	18400.000000	18400.00

Comm Code	Manufacturer	Specification	Model #	
42000000				

Commodity Line Comments: Discounted Pricing Shown In Bid Packet

Extended Description:

3.3 Plate changer

3.3.1 The system must include a plate changer to allow for expansion of up to 16 additional deep well microtiter plates.

 Date Printed:
 Aug 4, 2021
 Page: 2
 FORM ID: WV-PRC-SR-001 2020/05

Line	Comm Ln Desc	Qty	Unit Issue	Unit Price	Ln Total Or Contract Amount
4	Customer Support and Service	1.00000	EA	70330.000000	70330.00

Comm Code	Manufacturer	Specification	Model #	
81112201				

Commodity Line Comments: Discounted Pricing Shown In Bid Packet

Extended Description:

3.4 Customer Support and Service 3.4.1 through 3.4.8

Line	Comm Ln Desc	Qty	Unit Issue	Unit Price	Ln Total Or Contract Amount
5	Uninterruptible Power SAUpply	1.00000	EA	9410.000000	9410.00

Comm Code	Manufacturer	Specification	Model #	
42000000				

Commodity Line Comments: Discounted Pricing Shown In Bid Packet

Extended Description:

3.5 3.5 Uninterruptable Power Supply

3.5.1 The package must include an Uninterruptable Power Supply (UPS) to power the system during a power outage or fluctuations until the generator is available.

Line	Comm Ln Desc	Qty	Unit Issue	Unit Price	Ln Total Or Contract Amount
6	Toxicology Spectral Libraries	1.00000	EA	10000.000000	10000.00

Comm Code	Manufacturer	Specification	Model #	
42000000				

Commodity Line Comments: Discounted Pricing Shown In Bid Packet

Extended Description:

3.6. Toxicology Spectral Libraries

3.6.1The package must include applicable toxicology spectral libraries for comparison of detected compounds.

Date Printed: Aug 4, 2021 Page: 3 FORM ID: WV-PRC-SR-001 2020/05



SEALED BID

BUYER: Crystal Hustead

SOLICITATION NO: CRFQ CME220000001

BID OPENING DATE: AUGUST 4, 2021

BID OPENING TIME: 1:30PM ET

FAX NUMBER: 304-558-3970



LC/MS/MS Triple Quad System Solicitation CRFQ 0508 CME220000001



SHIMADZU LCMS-8050



Table of Contents

Title Pages	1-3
Completed State of West Virginia Document	4-43
Notarized Purchasing Affidavit	44
Certificate of Insurance	45
Shimadzu Bid Response Letter	46-53
Shimadzu Quote for LCMS-8050 Package	54-63
Shimadzu LCMS-8050 Brochure	64-83
Shimadzu LCMS-8050 Specification Sheet	84-85
LabSolutions Insight Data Processing Software Brochure	86-89
Nexera Series Brochure	90-103
Nexera Series Specifications	104-111
MRM Spectrum Mode and Library Searching for Enhanced Reporting	112-119
MRM Spectrum Mode Infographic	120-123
Forensic Toxicology Database Flier	124-125



Department of Administration **Purchasing Division** 2019 Washington Street East Post Office Box 50130 Charleston, WV 25305-0130

State of West Virginia **Centralized Request for Quote** Info Technology

Proc Folder: 873707 Reason for Modification:

Doc Description: LC/MS/MS TRIPLE QUAD SYSTEM

Proc Type: Central Contract - Fixed Amt

Date Issued **Solicitation Closes Solicitation No** Version 2021-07-15 2021-08-04 13:30 CRFQ 0506 CME2200000001

BID RECEIVING LOCATION

BID CLERK

DEPARTMENT OF ADMINISTRATION

PURCHASING DIVISION 2019 WASHINGTON ST E

CHARLESTON WV 25305

US

VENDOR

Vendor Customer Code: 000000193062

Vendor Name: Shimadzu Scientific Instruments

Address:

Street: 7102 Riverwood Dr

City: Columbia

Country: US **Zip**: 21046 State: MD

Principal Contact: Faith Hays

Vendor Contact Phone: 919-425-2534 Extension:

FOR INFORMATION CONTACT THE BUYER

Crystal G Hustead (304) 558-2402

crystal.g.hustead@wv.gov

Vendor

faith Stays Signature X **FEIN#** 52-1035956 **DATE** 08/03/2021

All offers subject to all terms and conditions contained in this solicitation

Date Printed: Jul 15, 2021 Page: 1 FORM ID: WV-PRC-CRFQ-002 2020/05

ADDITIONAL INFORMATION

THE STATE OF WEST VIRGINIA PURCHASING DIVISION FOR THE AGENCY, WEST VIRGINIA DEPARTMENT OF HEALTH AND HUMAN RESOURCES, OFFICE OF CHIEF MEDICAL EXAMINER, IS SOLICITING BIDS TO ESTABLISH A CONTRACT FOR A LC/MS/MS TRIPLE QUAD SYSTEM PER THE ATTACHED DOCUMENTS.

QUESTIONS REGARDING THE SOLICITATION MUST BE SUBMITTED IN WRITING TO CRYSTAL.G.HUSTEAD@WV.GOV PRIOR TO THE QUESTION PERIOD DEADLINE CONTAINED IN THE INSTRUCTIONS TO VENDORS SUBMITTING BIDS

INVOICE TO		SHIP TO	
HEALTH AND HUMAN RESOURCES		HEALTH AND HUMAN RESOURCES	
BUREAU FOR PUBLIC HEALTH OFFICE CHIEF MEDICAL EXAMINER		BUREAU FOR PUBLIC HEALTH OFFICE CHIEF MEDICAL EXAMINER	
619 VIRGINIA ST WEST		619 VIRGINIA ST W	
CHARLESTON	WV	CHARLESTON	WV
us		US	

Line	Comm Ln Desc	Qty	Unit Issue	Unit Price	Total Price
1	LC/MS/MS Triple Quad System	1.00000	EA	\$488,594.00	\$318,233.50

Comm Code	Manufacturer	Specification	Model #
42000000	Shimadzu	Please see attached bid letter.	Many, many part numbers. Please see quote #SSI-179472-B3Q9 Rev.2.

Extended Description:

Section 3.1 LC/MS/MS Triple Quad System

3.1.9 UHPLC

3.1.10 Pumping System

3.1.11 Autosampler

3.1.12 Column Oven

3.1.13 Triple Quadrupole Mass Spectrometer

INVOICE TO		SHIP TO	
HEALTH AND HUMAN RESOURCES		HEALTH AND HUMAN RESOURCES	
BUREAU FOR PUBLIC HEALTH OFFICE CHIEF MEDICAL EXAMINER		BUREAU FOR PUBLIC HEALTH OFFICE CHIEF MEDICAL EXAMINER	
619 VIRGINIA ST WEST		619 VIRGINIA ST W	
CHARLESTON W	V	CHARLESTON	WV
us		US	

Line	Comm Ln Desc	Qty	Unit Issue	Unit Price	Total Price
2	Nitrogen Generator	1.00000	EA	\$28,200.00	\$23,970.00

Comm Code	Manufacturer	Specification	Model #
42000000	LNI	LNI Swissgas Nitrogen and Air Generator- NGA Castore XL iQ 20.40	Shimadzu PN #220-91491-65

Extended Description:

3.2 Nitrogen Generator

The supplied generator must meet the requirements of the LC/MS/MS system.

INVOICE TO		SHIP TO
HEALTH AND HUMAN RESOURCES		HEALTH AND HUMAN RESOURCES
BUREAU FOR PUBLIC HEALTH OFFICE CHIEF MEDICAL EXAMINER		BUREAU FOR PUBLIC HEALTH OFFICE CHIEF MEDICAL EXAMINER
619 VIRGINIA ST WEST		619 VIRGINIA ST W
CHARLESTON	WV	CHARLESTON WV
us		US

Line	Comm Ln Desc	Qty	Unit Issue	Unit Price	Total Price
3	Plate Changer	1.00000	EA	\$18,400.00	\$11,960.00
I					

Comm Code	Manufa	cturer	Specification	Model #
42000000	Shimadzu	Plate Change Expansion Ki	r +Plate Changer Coupling Kit Second t	228-65110-58+228-71766-41

Extended Description:

3.3Plate changer

3.3.1 The system must include a plate changer to allow for expansion of up to 16 additional deep well microtiter plates.

INVOICE TO		SHIP TO	
HEALTH AND HUMAN RESOURCES		HEALTH AND HUMAN RESOURCES	
BUREAU FOR PUBLIC HEALTH OFFICE CHIEF MEDICAL EXAMINER		BUREAU FOR PUBLIC HEALTH OFFICE CHIEF MEDICAL EXAMINER	
619 VIRGINIA ST WEST		619 VIRGINIA ST W	
CHARLESTON	WV	CHARLESTON	wv
US		US	

Line	Comm Ln Desc	Qty	Unit Issue	Unit Price	Total Price
4	Customer Support and Service	1.00000	EA	\$70,330.00	\$52,289.20
}	- •			,, ,,,,,,,,,,,,,,,,,,,,,,,,,,,,,,,,,,,,	ΨυΞ,Ξυν

Comm Code	Manufacturer	Specification	Model #
81112201	Shimadzu	Three Year(36 month) Value Plan Service Agreement -3 years of Extended Warranty + 2 Premium PM Visits	3YVP + 220-99999-C4 +220-91491-69

Extended Description:

3.4Customer Support and Service 3.4.1 through 3.4.8

INVOICE TO		SHIP TO	
HEALTH AND HUMAN RESOURCES		HEALTH AND HUMAN RESOURCES	
BUREAU FOR PUBLIC HEALTH OFFICE CHIEF MEDICAL EXAMINER		BUREAU FOR PUBLIC HEALTH OFFICE CHIEF MEDICAL EXAMINER	
619 VIRGINIA ST WEST		619 VIRGINIA ST W	
CHARLESTON	wv	CHARLESTON	wv
us		US	

Line	Comm Ln Desc	Qty	Unit Issue	Unit Price	Total Price
5	Uninterruptible Power SAUpply	1.00000	EA	\$9,410.00	\$7,998.50

Comm Code	Manufacturer	Specification	Model #
42000000	PowerVar	UPS 5.2kVa, for LCMS, ABCDEF5202-22	Shimadzu PN# 220-97823-12

Extended Description:

3.53.5Uninterruptable Power Supply

3.5.1The package must include an Uninterruptable Power Supply (UPS) to power the system during a power outage or fluctuations until the generator is available.

HEALTH AND HUMAN RESOURCES BUREAU FOR PUBLIC HEALTH OFFICE CHIEF MEDICAL EXAMINER		HEALTH AND HUMAN RESOURCES BUREAU FOR PUBLIC HEALTH OFFICE CHIEF MEDICAL EXAMINER		
619 VIRGINIA ST WEST		619 VIRGINIA ST W		
CHARLESTON	WV	CHARLESTON	WV	
US		US		

Line	Comm Ln Desc	Qty	Unit Issue	Unit Price	Total Price
6	Toxicology Spectral Libraries	1.00000	EA	\$10,000	\$6,500.00

Comm Code	Manufacturer	Specification	Model #	
42000000	Shimadzu	LCMS Method Package - Rapid Toxicology Screening System Ver 3	225-32489-91	

Extended Description:

3.6.Toxicology Spectral Libraries
3.6.1The package must include applicable toxicology spectral libraries for comparison of detected compounds.

SCHEDULE OF EVENTS

Line	Event	Event Date	
1	VENDOR QUESTION DEADLINE	2021-07-22	

INSTRUCTIONS TO VENDORS SUBMITTING BIDS

- 1. REVIEW DOCUMENTS THOROUGHLY: The attached documents contain a solicitation for bids. Please read these instructions and all documents attached in their entirety. These instructions provide critical information about requirements that if overlooked could lead to disqualification of a Vendor's bid. All bids must be submitted in accordance with the provisions contained in these instructions and the Solicitation. Failure to do so may result in disqualification of Vendor's bid.
- 2. MANDATORY TERMS: The Solicitation may contain mandatory provisions identified by the use of the words "must," "will," and "shall." Failure to comply with a mandatory term in the Solicitation will result in bid disqualification.

3. PREBID MEETING: The item identified below shall apply to this Solicitation.
A pre-bid meeting will not be held prior to bid opening
A MANDATORY PRE-BID meeting will be held at the following place and time:

All Vendors submitting a bid must attend the mandatory pre-bid meeting. Failure to attend the mandatory pre-bid meeting shall result in disqualification of the Vendor's bid. No one individual is permitted to represent more than one vendor at the pre-bid meeting. Any individual that does attempt to represent two or more vendors will be required to select one vendor to which the individual's attendance will be attributed. The vendors not selected will be deemed to have not attended the pre-bid meeting unless another individual attended on their behalf.

An attendance sheet provided at the pre-bid meeting shall serve as the official document verifying attendance. Any person attending the pre-bid meeting on behalf of a Vendor must list on the attendance sheet his or her name and the name of the Vendor he or she is representing.

Additionally, the person attending the pre-bid meeting should include the Vendor's E-Mail address, phone number, and Fax number on the attendance sheet. It is the Vendor's responsibility to locate the attendance sheet and provide the required information. Failure to complete the attendance sheet as required may result in disqualification of Vendor's bid.

All Vendors should arrive prior to the starting time for the pre-bid. Vendors who arrive after the starting time but prior to the end of the pre-bid will be permitted to sign in but are charged with knowing all matters discussed at the pre-bid.

Questions submitted at least five business days prior to a scheduled pre-bid will be discussed at the pre-bid meeting if possible. Any discussions or answers to questions at the pre-bid meeting Revised 07/01/2021

are preliminary in nature and are non-binding. Official and binding answers to questions will be published in a written addendum to the Solicitation prior to bid opening.

4. VENDOR QUESTION DEADLINE: Vendors may submit questions relating to this Solicitation to the Purchasing Division. Questions must be submitted in writing. All questions must be submitted on or before the date listed below and to the address listed below to be considered. A written response will be published in a Solicitation addendum if a response is possible and appropriate. Non-written discussions, conversations, or questions and answers regarding this Solicitation are preliminary in nature and are nonbinding.

Submitted e-mails should have solicitation number in the subject line.

Question Submission Deadline: July 22, 2021 at 10:00 AM ET

Submit Questions to: Crystal Hustead 2019 Washington Street, East Charleston, WV 25305

Fax: (304) 558-4115 (Vendors should not use this fax number for bid submission)

Email: Crystal.G.Hustead@wv.gov

- 5. VERBAL COMMUNICATION: Any verbal communication between the Vendor and any State personnel is not binding, including verbal communication at the mandatory pre-bid conference. Only information issued in writing and added to the Solicitation by an official written addendum by the Purchasing Division is binding.
- 6. BID SUBMISSION: All bids must be submitted electronically through wvOASIS or signed and delivered by the Vendor to the Purchasing Division at the address listed below on or before the date and time of the bid opening. Any bid received by the Purchasing Division staff is considered to be in the possession of the Purchasing Division and will not be returned for any reason. The Purchasing Division will not accept bids, modification of bids, or addendum acknowledgment forms via e-mail. Acceptable delivery methods include electronic submission via wvOASIS, hand delivery, delivery by courier, or facsimile.

The bid delivery address is:
Department of Administration, Purchasing Division
2019 Washington Street East
Charleston, WV 25305-0130

A bid that is not submitted electronically through wvOASIS should contain the information listed below on the face of the envelope or the bid may be rejected by the Purchasing Division.:

SEALED BID:

BUYER: Crystal Hustead

SOLICITATION NO.: CRFQ CME2200000001

BID OPENING DATE: August 4, 2021 BID OPENING TIME: 1:30 PM ET FAX NUMBER: 304-558-3970 The Purchasing Division may prohibit the submission of bids electronically through wvOASIS at its sole discretion. Such a prohibition will be contained and communicated in the wvOASIS system resulting in the Vendor's inability to submit bids through wvOASIS. Submission of a response to a Request for Proposal is not permitted in wvOASIS.

For Request For Proposal ("RFP") Responses Only: In the event that Vendor is responding to a request for proposal, the Vendor shall submit one original technical and one original cost proposal prior to the bid opening date and time identified in Section 7 below, plus N/A convenience copies of each to the Purchasing Division at the address shown above. Additionally, the Vendor should clearly identify and segregate the cost proposal from the technical proposal in a separately sealed envelope.

7. BID OPENING: Bids submitted in response to this Solicitation will be opened at the location identified below on the date and time listed below. Delivery of a bid after the bid opening date and time will result in bid disqualification. For purposes of this Solicitation, a bid is considered delivered when confirmation of delivery is provided by wvOASIS (in the case of electronic submission) or when the bid is time stamped by the official Purchasing Division time clock (in the case of hand delivery).

Bid Opening Date and Time: August 4, 2021 at 1:30 PM ET

Bid Opening Location: Department of Administration, Purchasing Division 2019 Washington Street East Charleston, WV 25305-0130

- 8. ADDENDUM ACKNOWLEDGEMENT: Changes or revisions to this Solicitation will be made by an official written addendum issued by the Purchasing Division. Vendor should acknowledge receipt of all addenda issued with this Solicitation by completing an Addendum Acknowledgment Form, a copy of which is included herewith. Failure to acknowledge addenda may result in bid disqualification. The addendum acknowledgement should be submitted with the bid to expedite document processing.
- 9. BID FORMATTING: Vendor should type or electronically enter the information onto its bid to prevent errors in the evaluation. Failure to type or electronically enter the information may result in bid disqualification.
- 10. ALTERNATE MODEL OR BRAND: Unless the box below is checked, any model, brand, or specification listed in this Solicitation establishes the acceptable level of quality only and is not intended to reflect a preference for, or in any way favor, a particular brand or vendor. Vendors may bid alternates to a listed model or brand provided that the alternate is at least equal to the model or brand and complies with the required specifications. The equality of any alternate being bid shall be determined by the State at its sole discretion. Any Vendor bidding an alternate model or brand should clearly identify the alternate items in its bid and should include manufacturer's specifications, industry literature, and/or any other relevant documentation demonstrating the equality of the alternate items. Failure to provide information for alternate items may be grounds for rejection of a Vendor's bid.

- This Solicitation is based upon a standardized commodity established under W. Va. Code § 5A-3-61. Vendors are expected to bid the standardized commodity identified. Failure to bid the standardized commodity will result in your firm's bid being rejected.
- 11. EXCEPTIONS AND CLARIFICATIONS: The Solicitation contains the specifications that shall form the basis of a contractual agreement. Vendor shall clearly mark any exceptions, clarifications, or other proposed modifications in its bid. Exceptions to, clarifications of, or modifications of a requirement or term and condition of the Solicitation may result in bid disqualification.
- 12. COMMUNICATION LIMITATIONS: In accordance with West Virginia Code of State Rules §148-1-6.6, communication with the State of West Virginia or any of its employees regarding this Solicitation during the solicitation, bid, evaluation or award periods, except through the Purchasing Division, is strictly prohibited without prior Purchasing Division approval. Purchasing Division approval for such communication is implied for all agency delegated and exempt purchases.
- 13. REGISTRATION: Prior to Contract award, the apparent successful Vendor must be properly registered with the West Virginia Purchasing Division and must have paid the \$125 fee, if applicable.
- 14. UNIT PRICE: Unit prices shall prevail in cases of a discrepancy in the Vendor's bid.
- 15. PREFERENCE: Vendor Preference may be requested in purchases of motor vehicles or construction and maintenance equipment and machinery used in highway and other infrastructure projects. Any request for preference must be submitted in writing with the bid, must specifically identify the preference requested with reference to the applicable subsection of West Virginia Code § 5A-3-37, and must include with the bid any information necessary to evaluate and confirm the applicability of the requested preference. A request form to help facilitate the request can be found at:

http://www.state.wv.us/admin/purchase/vrc/Venpref.pdf.

- 15A. RECIPROCAL PREFERENCE: The State of West Virginia applies a reciprocal preference to all solicitations for commodities and printing in accordance with W. Va. Code § 5A-3-37(b). In effect, non-resident vendors receiving a preference in their home states, will see that same preference granted to West Virginia resident vendors bidding against them in West Virginia. Any request for reciprocal preference must include with the bid any information necessary to evaluate and confirm the applicability of the preference. A request form to help facilitate the request can be found at: http://www.state.wv.us/admin/purchase/vrc/Venpref.pdf.
- 16. SMALL, WOMEN-OWNED, OR MINORITY-OWNED BUSINESSES: For any solicitations publicly advertised for bid, in accordance with West Virginia Code §5A-3-37(a)(7) and W. Va. CSR § 148-22-9, any non-resident vendor certified as a small, womenowned, or minority-owned business under W. Va. CSR § 148-22-9 shall be provided the same preference made available to any resident vendor. Any non-resident small, women-owned, or minority-owned business must identify itself as such in writing, must submit that writing to the Purchasing Division with its bid, and must be properly certified under W. Va. CSR § 148-22-9 prior to contract award to receive the preferences made available to resident vendors. Preference

for a non-resident small, women-owned, or minority owned business shall be applied in accordance with W. Va. CSR § 148-22-9.

- 17. WAIVER OF MINOR IRREGULARITIES: The Director reserves the right to waive minor irregularities in bids or specifications in accordance with West Virginia Code of State Rules § 148-1-4.6.
- 18. ELECTRONIC FILE ACCESS RESTRICTIONS: Vendor must ensure that its submission in wvOASIS can be accessed and viewed by the Purchasing Division staff immediately upon bid opening. The Purchasing Division will consider any file that cannot be immediately accessed and viewed at the time of the bid opening (such as, encrypted files, password protected files, or incompatible files) to be blank or incomplete as context requires, and are therefore unacceptable. A vendor will not be permitted to unencrypt files, remove password protections, or resubmit documents after bid opening to make a file viewable if those documents are required with the bid. A Vendor may be required to provide document passwords or remove access restrictions to allow the Purchasing Division to print or electronically save documents provided that those documents are viewable by the Purchasing Division prior to obtaining the password or removing the access restriction.
- 19. NON-RESPONSIBLE: The Purchasing Division Director reserves the right to reject the bid of any vendor as Non-Responsible in accordance with W. Va. Code of State Rules § 148-1-5.3, when the Director determines that the vendor submitting the bid does not have the capability to fully perform or lacks the integrity and reliability to assure good-faith performance."
- 20. ACCEPTANCE/REJECTION: The State may accept or reject any bid in whole, or in part in accordance with W. Va. Code of State Rules § 148-1-4.5. and § 148-1-6.4.b."
- 21. YOUR SUBMISSION IS A PUBLIC DOCUMENT: Vendor's entire response to the Solicitation and the resulting Contract are public documents. As public documents, they will be disclosed to the public following the bid/proposal opening or award of the contract, as required by the competitive bidding laws of West Virginia Code §§ 5A-3-1 et seq., 5-22-1 et seq., and 5G-1-1 et seq. and the Freedom of Information Act West Virginia Code §§ 29B-1-1 et seq.

DO NOT SUBMIT MATERIAL YOU CONSIDER TO BE CONFIDENTIAL, A TRADE SECRET, OR OTHERWISE NOT SUBJECT TO PUBLIC DISCLOSURE.

Submission of any bid, proposal, or other document to the Purchasing Division constitutes your explicit consent to the subsequent public disclosure of the bid, proposal, or document. The Purchasing Division will disclose any document labeled "confidential," "proprietary," "trade secret," "private," or labeled with any other claim against public disclosure of the documents, to include any "trade secrets" as defined by West Virginia Code § 47-22-1 et seq. All submissions are subject to public disclosure without notice.

22. INTERESTED PARTY DISCLOSURE: West Virginia Code § 6D-1-2 requires that the vendor submit to the Purchasing Division a disclosure of interested parties to the contract for all contracts with an actual or estimated value of at least \$1 million. That disclosure must occur on the form prescribed and approved by the WV Ethics Commission prior to contract award.

A copy of that form is included with this solicitation or can be obtained from the WV Ethics Commission. This requirement does not apply to publicly traded companies listed on a national or international stock exchange. A more detailed definition of interested parties can be obtained from the form referenced above.

- 23. WITH THE BID REQUIREMENTS: In instances where these specifications require documentation or other information with the bid, and a vendor fails to provide it with the bid, the Director of the Purchasing Division reserves the right to request those items after bid opening and prior to contract award pursuant to the authority to waive minor irregularities in bids or specifications under W. Va. CSR § 148-1-4.6. This authority does not apply to instances where state law mandates receipt with the bid.
- 24. E-MAIL NOTIFICATION OF AWARD: The Purchasing Division will attempt to provide bidders with e-mail notification of contract award when a solicitation that the bidder participated in has been awarded. For notification purposes, bidders must provide the Purchasing Division with a valid email address in the bid response. Bidders may also monitor wvOASIS or the Purchasing Division's website to determine when a contract has been awarded.

GENERAL TERMS AND CONDITIONS:

- 1. CONTRACTUAL AGREEMENT: Issuance of an Award Document signed by the Purchasing Division Director, or his designee, and approved as to form by the Attorney General's office constitutes acceptance by the State of this Contract made by and between the State of West Virginia and the Vendor. Vendor's signature on its bid, or on the Contract if the Contract is not the result of a bid solicitation, signifies Vendor's agreement to be bound by and accept the terms and conditions contained in this Contract.
- 2. **DEFINITIONS:** As used in this Solicitation/Contract, the following terms shall have the meanings attributed to them below. Additional definitions may be found in the specifications included with this Solicitation/Contract.
- 2.1. "Agency" or "Agencies" means the agency, board, commission, or other entity of the State of West Virginia that is identified on the first page of the Solicitation or any other public entity seeking to procure goods or services under this Contract.
- 2.2. "Bid" or "Proposal" means the vendors submitted response to this solicitation.
- 2.3. "Contract" means the binding agreement that is entered into between the State and the Vendor to provide the goods or services requested in the Solicitation.
- **2.4. "Director"** means the Director of the West Virginia Department of Administration, Purchasing Division.
- **2.5. "Purchasing Division"** means the West Virginia Department of Administration, Purchasing Division.
- 2.6. "Award Document" means the document signed by the Agency and the Purchasing Division, and approved as to form by the Attorney General, that identifies the Vendor as the contract holder.
- **2.7. "Solicitation"** means the official notice of an opportunity to supply the State with goods or services that is published by the Purchasing Division.
- 2.8. "State" means the State of West Virginia and/or any of its agencies, commissions, boards, etc. as context requires.
- **2.9. "Vendor"** or **"Vendors"** means any entity submitting a bid in response to the Solicitation, the entity that has been selected as the lowest responsible bidder, or the entity that has been awarded the Contract as context requires.

3. CONTRACT TERM; RENEWAL; EXTENSION: The term of this Contract shall be determined in accordance with the category that has been identified as applicable to this Contract below:
▼ Term Contract
Initial Contract Term: This Contract becomes effective on upon award and the initial contract term extends until one (1) year.
Renewal Term: This Contract may be renewed upon the mutual written consent of the Agency, and the Vendor, with approval of the Purchasing Division and the Attorney General's office (Attorney General approval is as to form only). Any request for renewal should be delivered to the Agency and then submitted to the Purchasing Division thirty (30) days prior to the expiration date of the initial contract term or appropriate renewal term. A Contract renewal shall be in accordance with the terms and conditions of the original contract. Unless otherwise specified below, renewal of this Contract is limited to three (3) successive one (1) year periods or multiple renewal periods of less than one year, provided that the multiple renewal periods do not exceed the total number of months available in all renewal years combined. Automatic renewal of this Contract is prohibited. Renewals must be approved by the Vendor, Agency, Purchasing Division and Attorney General's office (Attorney General approval is as to form only)
Alternate Renewal Term – This contract may be renewed for successive year periods or shorter periods provided that they do not exceed the total number of months contained in all available renewals. Automatic renewal of this Contract is prohibited. Renewals must be approved by the Vendor, Agency, Purchasing Division and Attorney General's office (Attorney General approval is as to form only)
Delivery Order Limitations: In the event that this contract permits delivery orders, a delivery order may only be issued during the time this Contract is in effect. Any delivery order issued within one year of the expiration of this Contract shall be effective for one year from the date the delivery order is issued. No delivery order may be extended beyond one year after this Contract has expired.
Fixed Period Contract: This Contract becomes effective upon Vendor's receipt of the notice to proceed and must be completed withindays.
Fixed Period Contract with Renewals: This Contract becomes effective upon Vendor's receipt of the notice to proceed and part of the Contract more fully described in the attached specifications must be completed within days. Upon completion of the work covered by the preceding sentence, the vendor agrees that maintenance, monitoring, or warranty services will be provided for year(s) thereafter.
One Time Purchase: The term of this Contract shall run from the issuance of the Award Document until all of the goods contracted for have been delivered, but in no event will this Contract extend for more than one fiscal year.
Other: See attached

4. AUTHORITY TO PROCEED: Vendor is authorized to begin performance of this contract on the date of encumbrance listed on the front page of the Award Document unless either the box for "Fixed Period Contract" or "Fixed Period Contract with Renewals" has been checked in Section 3 above. If either "Fixed Period Contract" or "Fixed Period Contract with Renewals" has been checked, Vendor must not begin work until it receives a separate notice to proceed from the State. The notice to proceed will then be incorporated into the Contract via change order to memorialize the official date that work commenced.
5. QUANTITIES: The quantities required under this Contract shall be determined in accordance with the category that has been identified as applicable to this Contract below.
Open End Contract: Quantities listed in this Solicitation/Award Document are approximations only, based on estimates supplied by the Agency. It is understood and agreed that the Contract shall cover the quantities actually ordered for delivery during the term of the Contract, whether more or less than the quantities shown.
Service: The scope of the service to be provided will be more clearly defined in the specifications included herewith.
Combined Service and Goods: The scope of the service and deliverable goods to be provided will be more clearly defined in the specifications included herewith.
One Time Purchase: This Contract is for the purchase of a set quantity of goods that are identified in the specifications included herewith. Once those items have been delivered, no additional goods may be procured under this Contract without an appropriate change order approved by the Vendor, Agency, Purchasing Division, and Attorney General's office.
6. EMERGENCY PURCHASES: The Purchasing Division Director may authorize the Agency to purchase goods or services in the open market that Vendor would otherwise provide under this Contract if those goods or services are for immediate or expedited delivery in an emergency. Emergencies shall include, but are not limited to, delays in transportation or an unanticipated increase in the volume of work. An emergency purchase in the open market, approved by the Purchasing Division Director, shall not constitute of breach of this Contract and shall not entitle the Vendor to any form of compensation or damages. This provision does not excuse the State from fulfilling its obligations under a One Time Purchase contract.
7. REQUIRED DOCUMENTS: All of the items checked below must be provided to the Purchasing Division by the Vendor as specified below.
BID BOND (Construction Only): Pursuant to the requirements contained in W. Va. Code § 5-22-1(c), All Vendors submitting a bid on a construction project shall furnish a valid bid bond in the amount of five percent (5%) of the total amount of the bid protecting the State of West Virginia. The bid bond must be submitted with the bid.
☐ PERFORMANCE BOND: The apparent successful Vendor shall provide a performance bond in the amount of 100% of the contract. The performance bond must be received by the Purchasing Division prior to Contract award.

☐ LABOR/MATERIAL PAYMENT BOND: The apparent successful Vendor shall provide a labor/material payment bond in the amount of 100% of the Contract value. The labor/material payment bond must be delivered to the Purchasing Division prior to Contract award.
In lieu of the Bid Bond, Performance Bond, and Labor/Material Payment Bond, the Vendor may provide certified checks, cashier's checks, or irrevocable letters of credit. Any certified check, cashier's check, or irrevocable letter of credit provided in lieu of a bond must be of the same amount and delivered on the same schedule as the bond it replaces. A letter of credit submitted in lieu of a performance and labor/material payment bond will only be allowed for projects under \$100,000. Personal or business checks are not acceptable. Notwithstanding the foregoing, West Virginia Code § 5-22-1 (d) mandates that a vendor provide a performance and labor/material payment bond for construction projects. Accordingly, substitutions for the performance and labor/material payment bonds for construction projects is not permitted.
MAINTENANCE BOND: The apparent successful Vendor shall provide a two (2) year maintenance bond covering the roofing system. The maintenance bond must be issued and delivered to the Purchasing Division prior to Contract award.
LICENSE(S) / CERTIFICATIONS / PERMITS: In addition to anything required under the Section of the General Terms and Conditions entitled Licensing, the apparent successful Vendor shall furnish proof of the following licenses, certifications, and/or permits upon request and in a form acceptable to the State. The request may be prior to or after contract award at the State's sole discretion.
The apparent successful Vendor shall also furnish proof of any additional licenses or certifications contained in the specifications regardless of whether or not that requirement is listed above.

Revised 07/01/2021

8. INSURANCE: The apparent successful Vendor shall furnish proof of the insurance identified by a checkmark below and must include the State as an additional insured on each policy prior to Contract award. The insurance coverages identified below must be maintained throughout the life of this contract. Thirty (30) days prior to the expiration of the insurance policies, Vendor shall provide the Agency with proof that the insurance mandated herein has been continued. Vendor must also provide Agency with immediate notice of any changes in its insurance policies, including but not limited to, policy cancelation, policy reduction, or change in insurers. The apparent successful Vendor shall also furnish proof of any additional insurance requirements contained in the specifications prior to Contract award regardless of whether that insurance requirement is listed in this section.

vendor must mamtam.
✓ Commercial General Liability Insurance in at least an amount of: \$1,000,000.00 per occurrence.
Automobile Liability Insurance in at least an amount of: \$1,000,000.00 per occurrence.
Professional/Malpractice/Errors and Omission Insurance in at least an amount of: per occurrence. Notwithstanding the forgoing, Vendor's are not required to list the State as an additional insured for this type of policy.
Commercial Crime and Third Party Fidelity Insurance in an amount of: per occurrence.
Cyber Liability Insurance in an amount of: per occurrence.
☐ Builders Risk Insurance in an amount equal to 100% of the amount of the Contract.
Pollution Insurance in an amount of: per occurrence.
Aircraft Liability in an amount of: per occurrence.
***STATE OF WEST VIRGINIA MUST BE INCLUDED AS ADDITIONAL INSURED ON INSURANCE CERTIFICATE
***CERTIFICATE HOLDER SHOULD READ AS FOLLOWS: WV DHHR
619 VIRGINIA ST W, CHARLESTON, WV 25302

Notwithstanding anything contained in this section to the contrary, the Director of the Purchasing Division reserves the right to waive the requirement that the State be named as an additional insured on one or more of the Vendor's insurance policies if the Director finds that doing so is in the State's best interest.

9. WORKERS' COMPENSATION INSURANCE: Vendor shall comply with laws relating to workers compensation, shall maintain workers' compensation insurance when required, and shall furnish proof of workers' compensation insurance upon request.

10. [Reserved]

11. LIQUIDATED DAMAGES: This clause shall in no way be considered exclusive and shall not limit the State or Agency's right to pursue any other available remedy. Vendor shall pay liquidated damages in the amount specified below or as described in the specifications:			
	for	·	
Liquidated Da	amages Contained in the Specifications.		
Liquidated Da	amages Are Not Included in this Contract.		

- 12. ACCEPTANCE: Vendor's signature on its bid, or on the certification and signature page, constitutes an offer to the State that cannot be unilaterally withdrawn, signifies that the product or service proposed by vendor meets the mandatory requirements contained in the Solicitation for that product or service, unless otherwise indicated, and signifies acceptance of the terms and conditions contained in the Solicitation unless otherwise indicated.
- 13. PRICING: The pricing set forth herein is firm for the life of the Contract, unless specified elsewhere within this Solicitation/Contract by the State. A Vendor's inclusion of price adjustment provisions in its bid, without an express authorization from the State in the Solicitation to do so, may result in bid disqualification. Notwithstanding the foregoing, Vendor must extend any publicly advertised sale price to the State and invoice at the lower of the contract price or the publicly advertised sale price.
- 14. PAYMENT IN ARREARS: Payments for goods/services will be made in arrears only upon receipt of a proper invoice, detailing the goods/services provided or receipt of the goods/services, whichever is later. Notwithstanding the foregoing, payments for software maintenance, licenses, or subscriptions may be paid annually in advance.
- 15. PAYMENT METHODS: Vendor must accept payment by electronic funds transfer and P-Card. (The State of West Virginia's Purchasing Card program, administered under contract by a banking institution, processes payment for goods and services through state designated credit cards.)

- 16. TAXES: The Vendor shall pay any applicable sales, use, personal property or any other taxes arising out of this Contract and the transactions contemplated thereby. The State of West Virginia is exempt from federal and state taxes and will not pay or reimburse such taxes.
- 17. ADDITIONAL FEES: Vendor is not permitted to charge additional fees or assess additional charges that were not either expressly provided for in the solicitation published by the State of West Virginia, included in the Contract, or included in the unit price or lump sum bid amount that Vendor is required by the solicitation to provide. Including such fees or charges as notes to the solicitation may result in rejection of vendor's bid. Requesting such fees or charges be paid after the contract has been awarded may result in cancellation of the contract.
- 18. FUNDING: This Contract shall continue for the term stated herein, contingent upon funds being appropriated by the Legislature or otherwise being made available. In the event funds are not appropriated or otherwise made available, this Contract becomes void and of no effect beginning on July 1 of the fiscal year for which funding has not been appropriated or otherwise made available. If that occurs, the State may notify the Vendor that an alternative source of funding has been obtained and thereby avoid the automatic termination. Non-appropriation or non-funding shall not be considered an event of default.
- 19. CANCELLATION: The Purchasing Division Director reserves the right to cancel this Contract immediately upon written notice to the vendor if the materials or workmanship supplied do not conform to the specifications contained in the Contract. The Purchasing Division Director may also cancel any purchase or Contract upon 30 days written notice to the Vendor in accordance with West Virginia Code of State Rules § 148-1-5.2.b.
- 20. TIME: Time is of the essence regarding all matters of time and performance in this Contract.
- 21. APPLICABLE LAW: This Contract is governed by and interpreted under West Virginia law without giving effect to its choice of law principles. Any information provided in specification manuals, or any other source, verbal or written, which contradicts or violates the West Virginia Constitution, West Virginia Code, or West Virginia Code of State Rules is void and of no effect.
- **22. COMPLIANCE WITH LAWS:** Vendor shall comply with all applicable federal, state, and local laws, regulations and ordinances. By submitting a bid, Vendor acknowledges that it has reviewed, understands, and will comply with all applicable laws, regulations, and ordinances.
 - **SUBCONTRACTOR COMPLIANCE:** Vendor shall notify all subcontractors providing commodities or services related to this Contract that as subcontractors, they too are required to comply with all applicable laws, regulations, and ordinances. Notification under this provision must occur prior to the performance of any work under the contract by the subcontractor.
- 23. ARBITRATION: Any references made to arbitration contained in this Contract, Vendor's bid, or in any American Institute of Architects documents pertaining to this Contract are hereby deleted, void, and of no effect.

- 24. MODIFICATIONS: This writing is the parties' final expression of intent. Notwithstanding anything contained in this Contract to the contrary no modification of this Contract shall be binding without mutual written consent of the Agency, and the Vendor, with approval of the Purchasing Division and the Attorney General's office (Attorney General approval is as to form only). Any change to existing contracts that adds work or changes contract cost, and were not included in the original contract, must be approved by the Purchasing Division and the Attorney General's Office (as to form) prior to the implementation of the change or commencement of work affected by the change.
- 25. WAIVER: The failure of either party to insist upon a strict performance of any of the terms or provision of this Contract, or to exercise any option, right, or remedy herein contained, shall not be construed as a waiver or a relinquishment for the future of such term, provision, option, right, or remedy, but the same shall continue in full force and effect. Any waiver must be expressly stated in writing and signed by the waiving party.
- 26. SUBSEQUENT FORMS: The terms and conditions contained in this Contract shall supersede any and all subsequent terms and conditions which may appear on any form documents submitted by Vendor to the Agency or Purchasing Division such as price lists, order forms, invoices, sales agreements, or maintenance agreements, and includes internet websites or other electronic documents. Acceptance or use of Vendor's forms does not constitute acceptance of the terms and conditions contained thereon.
- 27. ASSIGNMENT: Neither this Contract nor any monies due, or to become due hereunder, may be assigned by the Vendor without the express written consent of the Agency, the Purchasing Division, the Attorney General's office (as to form only), and any other government agency or office that may be required to approve such assignments.
- 28. WARRANTY: The Vendor expressly warrants that the goods and/or services covered by this Contract will: (a) conform to the specifications, drawings, samples, or other description furnished or specified by the Agency; (b) be merchantable and fit for the purpose intended; and (c) be free from defect in material and workmanship.
- 29. STATE EMPLOYEES: State employees are not permitted to utilize this Contract for personal use and the Vendor is prohibited from permitting or facilitating the same.
- 30. PRIVACY, SECURITY, AND CONFIDENTIALITY: The Vendor agrees that it will not disclose to anyone, directly or indirectly, any such personally identifiable information or other confidential information gained from the Agency, unless the individual who is the subject of the information consents to the disclosure in writing or the disclosure is made pursuant to the Agency's policies, procedures, and rules. Vendor further agrees to comply with the Confidentiality Policies and Information Security Accountability Requirements, set forth in http://www.state.wv.us/admin/purchase/privacy/default.html.

31. YOUR SUBMISSION IS A PUBLIC DOCUMENT: Vendor's entire response to the Solicitation and the resulting Contract are public documents. As public documents, they will be disclosed to the public following the bid/proposal opening or award of the contract, as required by the competitive bidding laws of West Virginia Code §§ 5A-3-1 et seq., 5-22-1 et seq., and 5G-1-1 et seq. and the Freedom of Information Act West Virginia Code §§ 29B-1-1 et seq.

DO NOT SUBMIT MATERIAL YOU CONSIDER TO BE CONFIDENTIAL, A TRADE SECRET, OR OTHERWISE NOT SUBJECT TO PUBLIC DISCLOSURE.

Submission of any bid, proposal, or other document to the Purchasing Division constitutes your explicit consent to the subsequent public disclosure of the bid, proposal, or document. The Purchasing Division will disclose any document labeled "confidential," "proprietary," "trade secret," "private," or labeled with any other claim against public disclosure of the documents, to include any "trade secrets" as defined by West Virginia Code § 47-22-1 et seq. All submissions are subject to public disclosure without notice.

32. LICENSING: In accordance with West Virginia Code of State Rules § 148-1-6.1.e, Vendor must be licensed and in good standing in accordance with any and all state and local laws and requirements by any state or local agency of West Virginia, including, but not limited to, the West Virginia Secretary of State's Office, the West Virginia Tax Department, West Virginia Insurance Commission, or any other state agency or political subdivision. Obligations related to political subdivisions may include, but are not limited to, business licensing, business and occupation taxes, inspection compliance, permitting, etc. Upon request, the Vendor must provide all necessary releases to obtain information to enable the Purchasing Division Director or the Agency to verify that the Vendor is licensed and in good standing with the above entities.

SUBCONTRACTOR COMPLIANCE: Vendor shall notify all subcontractors providing commodities or services related to this Contract that as subcontractors, they too are required to be licensed, in good standing, and up-to-date on all state and local obligations as described in this section. Obligations related to political subdivisions may include, but are not limited to, business licensing, business and occupation taxes, inspection compliance, permitting, etc. Notification under this provision must occur prior to the performance of any work under the contract by the subcontractor.

33. ANTITRUST: In submitting a bid to, signing a contract with, or accepting a Award Document from any agency of the State of West Virginia, the Vendor agrees to convey, sell, assign, or transfer to the State of West Virginia all rights, title, and interest in and to all causes of action it may now or hereafter acquire under the antitrust laws of the United States and the State of West Virginia for price fixing and/or unreasonable restraints of trade relating to the particular commodities or services purchased or acquired by the State of West Virginia. Such assignment shall be made and become effective at the time the purchasing agency tenders the initial payment to Vendor.

34. VENDOR CERTIFICATIONS: By signing its bid or entering into this Contract, Vendor certifies (1) that its bid or offer was made without prior understanding, agreement, or connection with any corporation, firm, limited liability company, partnership, person or entity submitting a bid or offer for the same material, supplies, equipment or services; (2) that its bid or offer is in all respects fair and without collusion or fraud; (3) that this Contract is accepted or entered into without any prior understanding, agreement, or connection to any other entity that could be considered a violation of law; and (4) that it has reviewed this Solicitation in its entirety; understands the requirements, terms and conditions, and other information contained herein.

Vendor's signature on its bid or offer also affirms that neither it nor its representatives have any interest, nor shall acquire any interest, direct or indirect, which would compromise the performance of its services hereunder. Any such interests shall be promptly presented in detail to the Agency. The individual signing this bid or offer on behalf of Vendor certifies that he or she is authorized by the Vendor to execute this bid or offer or any documents related thereto on Vendor's behalf; that he or she is authorized to bind the Vendor in a contractual relationship; and that, to the best of his or her knowledge, the Vendor has properly registered with any State agency that may require registration.

35. VENDOR RELATIONSHIP: The relationship of the Vendor to the State shall be that of an independent contractor and no principal-agent relationship or employer-employee relationship is contemplated or created by this Contract. The Vendor as an independent contractor is solely liable for the acts and omissions of its employees and agents. Vendor shall be responsible for selecting, supervising, and compensating any and all individuals employed pursuant to the terms of this Solicitation and resulting contract. Neither the Vendor, nor any employees or subcontractors of the Vendor, shall be deemed to be employees of the State for any purpose whatsoever. Vendor shall be exclusively responsible for payment of employees and contractors for all wages and salaries, taxes, withholding payments, penalties, fees, fringe benefits, professional liability insurance premiums, contributions to insurance and pension, or other deferred compensation plans, including but not limited to, Workers' Compensation and Social Security obligations, licensing fees, etc. and the filing of all necessary documents, forms, and returns pertinent to all of the foregoing.

Vendor shall hold harmless the State, and shall provide the State and Agency with a defense against any and all claims including, but not limited to, the foregoing payments, withholdings, contributions, taxes, Social Security taxes, and employer income tax returns.

36. INDEMNIFICATION: The Vendor agrees to indemnify, defend, and hold harmless the State and the Agency, their officers, and employees from and against: (1) Any claims or losses for services rendered by any subcontractor, person, or firm performing or supplying services, materials, or supplies in connection with the performance of the Contract; (2) Any claims or losses resulting to any person or entity injured or damaged by the Vendor, its officers, employees, or subcontractors by the publication, translation, reproduction, delivery, performance, use, or disposition of any data used under the Contract in a manner not authorized by the Contract, or by Federal or State statutes or regulations; and (3) Any failure of the Vendor, its officers, employees, or subcontractors to observe State and Federal laws including, but not limited to, labor and wage and hour laws.

- 37. PURCHASING AFFIDAVIT: In accordance with West Virginia Code §§ 5A-3-10a and 5-22-1(i), the State is prohibited from awarding a contract to any bidder that owes a debt to the State or a political subdivision of the State, Vendors are required to sign, notarize, and submit the Purchasing Affidavit to the Purchasing Division affirming under oath that it is not in default on any monetary obligation owed to the state or a political subdivision of the state.
- 38. CONFLICT OF INTEREST: Vendor, its officers or members or employees, shall not presently have or acquire an interest, direct or indirect, which would conflict with or compromise the performance of its obligations hereunder. Vendor shall periodically inquire of its officers, members and employees to ensure that a conflict of interest does not arise. Any conflict of interest discovered shall be promptly presented in detail to the Agency.
- 39. REPORTS: Vendor shall provide the Agency and/or the Purchasing Division with the following reports identified by a checked box below:

Such reports as the Agency and/or the Purchasing Division may request. Requested reports
may include, but are not limited to, quantities purchased, agencies utilizing the contract, total
contract expenditures by agency, etc.

Quarterly reports detailing the total quantity of purchases in units and dollars, along with a	
listing of purchases by agency. Quarterly reports should be delivered to the Purchasing Division	on
via email at purchasing.division@wv.gov.	

- 40. BACKGROUND CHECK: In accordance with W. Va. Code § 15-2D-3, the State reserves the right to prohibit a service provider's employees from accessing sensitive or critical information or to be present at the Capitol complex based upon results addressed from a criminal background check. Service providers should contact the West Virginia Division of Protective Services by phone at (304) 558-9911 for more information.
- 41. PREFERENCE FOR USE OF DOMESTIC STEEL PRODUCTS: Except when authorized by the Director of the Purchasing Division pursuant to W. Va. Code § 5A-3-56, no contractor may use or supply steel products for a State Contract Project other than those steel products made in the United States. A contractor who uses steel products in violation of this section may be subject to civil penalties pursuant to W. Va. Code § 5A-3-56. As used in this section:
 - a. "State Contract Project" means any erection or construction of, or any addition to, alteration of or other improvement to any building or structure, including, but not limited to, roads or highways, or the installation of any heating or cooling or ventilating plants or other equipment, or the supply of and materials for such projects, pursuant to a contract with the State of West Virginia for which bids were solicited on or after June 6, 2001.
 - b. "Steel Products" means products rolled, formed, shaped, drawn, extruded, forged, cast, fabricated or otherwise similarly processed, or processed by a combination of two or more or such operations, from steel made by the open heath, basic oxygen, electric furnace, Bessemer or other steel making process.
 - c. The Purchasing Division Director may, in writing, authorize the use of foreign steel products if:

- 1. The cost for each contract item used does not exceed one tenth of one percent (.1%) of the total contract cost or two thousand five hundred dollars (\$2,500.00), whichever is greater. For the purposes of this section, the cost is the value of the steel product as delivered to the project; or
- 2. The Director of the Purchasing Division determines that specified steel materials are not produced in the United States in sufficient quantity or otherwise are not reasonably available to meet contract requirements.

42. PREFERENCE FOR USE OF DOMESTIC ALUMINUM, GLASS, AND STEEL: In Accordance with W. Va. Code § 5-19-1 et seq., and W. Va. CSR § 148-10-1 et seq., for every contract or subcontract, subject to the limitations contained herein, for the construction, reconstruction, alteration, repair, improvement or maintenance of public works or for the purchase of any item of machinery or equipment to be used at sites of public works, only domestic aluminum, glass or steel products shall be supplied unless the spending officer determines, in writing, after the receipt of offers or bids, (1) that the cost of domestic aluminum, glass or steel products is unreasonable or inconsistent with the public interest of the State of West Virginia, (2) that domestic aluminum, glass or steel products are not produced in sufficient quantities to meet the contract requirements, or (3) the available domestic aluminum, glass, or steel do not meet the contract specifications. This provision only applies to public works contracts awarded in an amount more than fifty thousand dollars (\$50,000) or public works contracts that require more than ten thousand pounds of steel products.

The cost of domestic aluminum, glass, or steel products may be unreasonable if the cost is more than twenty percent (20%) of the bid or offered price for foreign made aluminum, glass, or steel products. If the domestic aluminum, glass or steel products to be supplied or produced in a "substantial labor surplus area", as defined by the United States Department of Labor, the cost of domestic aluminum, glass, or steel products may be unreasonable if the cost is more than thirty percent (30%) of the bid or offered price for foreign made aluminum, glass, or steel products. This preference shall be applied to an item of machinery or equipment, as indicated above, when the item is a single unit of equipment or machinery manufactured primarily of aluminum, glass or steel, is part of a public works contract and has the sole purpose or of being a permanent part of a single public works project. This provision does not apply to equipment or machinery purchased by a spending unit for use by that spending unit and not as part of a single public works project.

All bids and offers including domestic aluminum, glass or steel products that exceed bid or offer prices including foreign aluminum, glass or steel products after application of the preferences provided in this provision may be reduced to a price equal to or lower than the lowest bid or offer price for foreign aluminum, glass or steel products plus the applicable preference. If the reduced bid or offer prices are made in writing and supersede the prior bid or offer prices, all bids or offers, including the reduced bid or offer prices, will be reevaluated in accordance with this rule.

- 43. INTERESTED PARTY SUPPLEMENTAL DISCLOSURE: W. Va. Code § 6D-1-2 requires that for contracts with an actual or estimated value of at least \$1 million, the vendor must submit to the Agency a supplemental disclosure of interested parties reflecting any new or differing interested parties to the contract, which were not included in the original preaward interested party disclosure, within 30 days following the completion or termination of the contract. A copy of that form is included with this solicitation or can be obtained from the WV Ethics Commission. This requirement does not apply to publicly traded companies listed on a national or international stock exchange. A more detailed definition of interested parties can be obtained from the form referenced above.
- 44. PROHIBITION AGAINST USED OR REFURBISHED: Unless expressly permitted in the solicitation published by the State, Vendor must provide new, unused commodities, and is prohibited from supplying used or refurbished commodities, in fulfilling its responsibilities under this Contract.
- 45. VOID CONTRACT CLAUSES This Contract is subject to the provisions of West Virginia Code § 5A-3-62, which automatically voids certain contract clauses that violate State law.

DESIGNATED CONTACT: Vendor appoints the individual identified in this Section as the Contract Administrator and the initial point of contact for matters relating to this Contract.

Christopher Greco, Contracts and Legal Affairs Specialist
(Name, Title) Christopher Greco, Contracts and Legal Affairs Specialist
(Printed Name and Title) 7102 Riverwood Dr Columbia, MD 21046
(Address) 410-910-0812
(Phone Number) / (Fax Number) cjgreco@shimadzu.com
(email address)

CERTIFICATION AND SIGNATURE: By signing below, or submitting documentation through wvOASIS, I certify that: I have reviewed this Solicitation in its entirety; that I understand the requirements, terms and conditions, and other information contained herein; that this bid, offer or proposal constitutes an offer to the State that cannot be unilaterally withdrawn; that the product or service proposed meets the mandatory requirements contained in the Solicitation for that product or service, unless otherwise stated herein; that the Vendor accepts the terms and conditions contained in the Solicitation, unless otherwise stated herein; that I am submitting this bid, offer or proposal for review and consideration; that I am authorized by the vendor to execute and submit this bid, offer, or proposal, or any documents related thereto on vendor's behalf; that I am authorized to bind the vendor in a contractual relationship; and that to the best of my knowledge, the vendor has properly registered with any State agency that may require registration.

By signing below, I further certify that I understand this Contract is subject to the provisions of West Virginia Code § 5A-3-62, which automatically voids certain contract clauses that violate State law.

Shimadzu Scientific Instruments				
(Company) Youth Stays Senoir LCMS Sales Specialist, SOE Region				
(Authorized Signature) (Representative Name, Title)				
Faith Hays, Senior LCMS Sales Specialist, SOE Region				
(Printed Name and Title of Authorized Representative)				
08/03/21				
(Date)				
919-425-2534				
(Phone Number) (Fax Number)				

ADDENDUM ACKNOWLEDGEMENT FORM SOLICITATION NO.: CRFQ CME2200000001

Instructions: Please acknowledge receipt of all addenda issued with this solicitation by completing this addendum acknowledgment form. Check the box next to each addendum received and sign below. Failure to acknowledge addenda may result in bid disqualification.

Acknowledgment: I hereby acknowledge receipt of the following addenda and have made the necessary revisions to my proposal, plans and/or specification, etc.

Addendum Numbers Received:	inad)
(Check the box next to each addendum rece	iveu)
X Addendum No. 1	Addendum No. 6
Addendum No. 2	Addendum No. 7
Addendum No. 3	Addendum No. 8
Addendum No. 4	Addendum No. 9
Addendum No. 5	Addendum No. 10
I further understand that any verbal represer discussion held between Vendor's represent	to the specifications by an official addendum is
Shimadzu Scientific Instruments	
Company	
Harth Stays	
Authorized Signature	
08/02/21	
Date	
NOTE: This addendum acknowledgement s	hould be submitted with the bid to expedite

Revised 07/01/2021

document processing.

REQUEST FOR QUOTATION CRFQ CME2200000001

LC/MS/MS Triple Quadrupole Mass Spectrometer System

SPECIFICATIONS

1. PURPOSE AND SCOPE: The West Virginia Purchasing Division is soliciting bids on behalf of WV Office of Chief Medical Examiner to establish a contract for a LC/MS/MS Triple Quad System.

NOTE: The WVDHHR has developed an EEOP Utilization Report and it is available at: http://www.wvdhhr.org/pdfs/h1.5%20UTILIZATION%20REPORT%20A ND%20EEO%20POLICY.PDF

- 2. **DEFINITIONS:** The terms listed below shall have the meanings assigned to them below. Additional definitions can be found in section 2 of the General Terms and Conditions.
 - 2.1 "Contract Services" means the warranty and preventative maintenance services for the contract items as more fully described in these specifications.
 - 2.2 "Contract Item" means the purchase of one LC/MS/MS triple quadrupole mass spectrometer as more fully described by these specifications.
 - 2.3 "Pricing Page" means the pages, contained in wvOASIS on which Vendor should list its proposed price for the Contract Items and Services.
 - **2.4 "Solicitation"** means the official notice of an opportunity to supply the State with goods or services that is published by the Purchasing Division.
 - **2.5 "LC/MS/MS Triple Quad System"** means a Liquid Chromatography with Tandem Mass Spectroscopy instrument system.
- 3. MANDATORY REQUIREMENTS: Mandatory Contract Services Requirements and Deliverables: Contract Services must meet or exceed the mandatory requirements listed below.
 - 3.1 LC/MS/MS Triple Quad System The LC/MS/MS Triple Quad System must include the following minimum specifications, features and accessories for an atmospheric pressure ionization tandem quadrupole mass spectrometer system coupled with an Ultra-High-Performance Liquid Chromatograph (UHPLC) for integrated LC/MS/MS analysis.
 - 3.1.1 The preferred system for the liquid chromatograph and the mass spectrometer must have all items manufactured and serviced by the same company.

REQUEST FOR QUOTATION CRFQ CME2200000001

LC/MS/MS Triple Quadrupole Mass Spectrometer System

- 3.1.2 The fully integrated software package must be able to operate and control both the mass spectrometer and liquid chromatograph instruments from a single unified operating platform.
- 3.1.3 Quantitative results, threshold levels or synchronized survey scans must have the ability to initiate qualitative data scans to generate additional data from a single injection that may be programed into the analytical methods.
- 3.1.4 The system must be capable of performing both qualitative and quantitative analysis on a sample in a single run.
- 3.1.5 The system must include the ability to perform solvent selection of up to 4 solvents per pump, as well as automatic column selection capability for up to 6 columns.
- 3.1.6 There must also be a flow diversion valve to assist in keeping the LC/MS interface clean.
- 3.1.7 The system must come with a second reservoir tray to hold all the mobile phase bottles from the pumping system.

3.2 UHPLC Front End: System Controller

- 3.2.1 UHPLC system must have a cooled autosampler with a capacity of a minimum of 2 deep well micro-titre plates (MTP); as well as a column oven that can cool and heat.
- 3.2.2 The system controller must have an integrated touch screen and show the system and each module status from across the room.
- 3.2.3 The system controller must have a built-in reservoir tray to hold the mobile phase bottles and directly interface with a monitor to gravimetrically measure the amount of mobile phase remaining and alert users if additional mobile phase must be added to complete the loaded batch.

LC/MS/MS Triple Quadrupole Mass Spectrometer System

- 3.2.4 The system controller must allow users to monitor system status through a smart device and via the internet.
- 3.2.5 The controller must display error messages on the front panel for easy recognition.

3.3 Pumping System

- **3.3.1** Pumping system must have a binary high-pressure pumping system with 2 pumps.
- 3.3.2 Each pump must be able to flow up to 10 mL/min.
- 3.3.3 Each pump must have a 4-solvent selector on it to help change assays easily, rapidly and efficiently develop new methods, and rinse between methods.
- 3.3.4 During a batch, the pumping system must recognize it has a flow anomaly like a bubble and attempt to recover and continue the batch in an automated and unassisted fashion.
- 3.3.5 The pumping system must automatically startup the system and ramp the mobile phase once the column oven is ready.

3.4 Autosampler

- 3.4.1 The autosampler must have a cooler to keep samples from degrading during batches.
- 3.4.2 The autosampler must hold at least 2 Deep Well microtiter plates.
- 3.4.3 The autosampler must accept different plate types such as 2 mL and Deep Well microtiter plates simultaneously to allow flexibility for different assays.
- 3.4.4 The autosampler must have a means to reduce condensation and to come to temperature quickly when opening to exchange plates.
- 3.4.5 Autosampler must have no more than a 7 second cycle time.

LC/MS/MS Triple Quadrupole Mass Spectrometer System

- 3.4.6 The autosampler must be a needle in the flow path design to maintain low carry over.
- 3.4.7 The autosampler must achieve the following carryover performance: 0.0015% without needle rinsing and 0.0003% with needle rinsing.
- 3.4.8 The autosampler must be able to do a total injection or variable volume injection to protect sample loss from happening.
- 3.4.9 The autosampler must be able to reproducibly inject as low as 0.1 μ L and as much as 50 μ L depending on assays.
- 3.4.10 The RSD for 0.1 μ L injections must be more than 0.5%.
- 3.4.11 The autosampler must be capable of performing sample pretreatment including dilution, reagent addition, co-injection of samples, stacked injection, and overlapped injection.
- 3.4.12 The autosampler must be able to do an automatic purge cycle.
- **3.4.13** The autosampler must have both front panel and software control to allow us to do routine tasks such as purge from the front panel.
- 3.4.14 The autosampler must have the ability to display the total operating time, needle and rotor seal usage and any error logs to help users establish SOP's and maintenance schedules based on samples.
- 3.4.15 The plate or rack changer must be cooled to keep samples from degrading.
- 3.4.16 The plate or rack changer must accept different plate types such as 2 mL and Deep Well microtiter plates simultaneously to allow flexibility for different assays.

LC/MS/MS Triple Quadrupole Mass Spectrometer System

3.4.17 The plate or rack changer must also automatically recognize the plate type in each position and in the software.

3.5 Column Oven

- **3.5.1** The oven must be forced air to quickly get to its set temperature.
- 3.5.2 The column oven must have the ability to cool to at least 10 degrees below lab temperature and heat up to at least 70 degrees.
- 3.5.3 The column oven must have both front panel and software control to allow us to do routine tasks such as changing columns.
- 3.5.4 The column oven must be large enough to hold at least 6 columns of 25 cm length or 3 columns of 300 mm length.
- 3.5.5 The column oven must have the ability to display the total operating time, parts replacement and any error logs to help users establish SOP's (Standard Operating Procedures) and maintenance schedules based on lab samples.

3.6 Triple Quadrupole Mass Spectrometer

- 3.6.1 Must be capable of detecting a wide variety of analytes including toxins, drugs of abuse, prescription drugs and a variety of other compounds in human fluids and tissues.
- 3.6.2 The minimum sensitivity requirement for positive ion mode: S/N > 500,000:1 (RMS) for 1pg of reserpine on column.
- 3.6.3 The minimum sensitivity requirement for negative ion mode: S/N >500,000:1 (RMS) 1 pg chloramphenicol on column.
- 3.6.4 To facilitate the analysis of a wide variety of analytes in a short chromatography window, the system must have the ability to perform fast polarity switching of 5msec.
- 3.6.5 The system must be capable of performing the following acquisition modes: Q1 Scan, Q3 Scan, Multiple Reaction Monitoring (MRM),

LC/MS/MS Triple Quadrupole Mass Spectrometer System

Selected Ion Monitoring (SIM), Product Ion Scan, Precursor Ion Scan, Neutral Loss Scan, Data Dependent Scan (where the Product ion scans can be automatically initiated by precursor scans, neutral loss scans, Q1 scans, Q3 scans, or MRM results)

- 3.6.6 The LC/MS/MS must have a minimum mass range of 2-2000 m/z.
- 3.6.7 The mass assignment must be stable within 0.05 Da over a 24-hour time period to ensure data accuracy.
- **3.6.8** The minimum acceptable mass accuracy is: 0.1 Da.
- 3.6.9 The scan speed must be 30,000 amu/sec. This scan speed must be applicable to all scan functions: precursor, neutral loss, and product ion scans and must be able to be applied across the whole mass range.
- **3.6.10** The dynamic range must be 7 orders of magnitude.
- **3.6.11** The dwell time must be 0.8 msec.
- **3.6.12** The pause time must be 1msec.
- 3.6.13 The system must include a dual binary ultra-high pressure Liquid Chromatograph with integrated degassing.
- 3.6.14 The LC/MS/MS must come with both an electrospray ionization source as well as a dual ionization source which operates both ESI and APCI simultaneously and without splitting flow so that a wide variety of analytes in one injection can be analyzed.
- 3.6.15 The dual ionization source must not reduce sensitivity (signal to noise) relative to the ESI source operation.
- 3.6.16 The ionization sources must be easy to remove without the use of tools. Must have the ability to remove and replace the inlet to the vacuum region of the LC/MS/MS without breaking vacuum, which

LC/MS/MS Triple Quadrupole Mass Spectrometer System

means that all source maintenance can be performed without breaking vacuum.

- **3.6.17** The system must be capable of autotuning where both positive ion mode and negative ion mode are optimized automatically.
- 3.6.18 A single tuning standard must be available for use on the LC/MS/MS that is able to produce both positive and negative ions for both ESI and APCI sources.
- **3.6.19** The system must be capable of automatically restarting the vacuum system when the power resumes after a power failure.
- 3.6.20 The package must include software for multiple analyte quantitation and should include 5 additional seat licenses for that quantitation software so that data can be processed remotely.
- **3.6.21** The software must include a page layout function for *fast* generation of customized reports.
- 3.6.22 The software must include a method creation tool for automated, batch-type optimization of new compounds.

3.7 Nitrogen Generator

3.7.1 The supplied generator must meet the requirements of the LC/MS/MS system.

3.8 Plate changer

3.8.1 The system must include a plate changer to allow for expansion of up to 16 additional deep well microtiter plates.

3.9 Customer Support and Service

3.9.1 To supplement the routine familiarization training done onsite, the vendor must supply at least 40 hours on-site training for the UHPLC front end and the LC/MS detector.

LC/MS/MS Triple Quadrupole Mass Spectrometer System

- 3.9.2 If the customer is unavailable to take advantage of the training during the first year, the expiration should be extended automatically and without penalty.
- 3.9.3 The system must include installation and familiarization training.
- 3.9.4 The system must include both phone and onsite technical support for the life of the instrument.
- 3.9.5 Field personnel must be made available for re-familiarizations.
- **3.9.6** The package must be protected by a service contract for 3 years past the date of installation.
- 3.9.7 This coverage must include emergency service as well as 2 full Premium Preventative Maintenance Visits.
- 3.9.8 The Nitrogen Generator must also have 3 years of warranty coverage.

3.10 Uninterruptable Power Supply

3.10.1 The package must include an Uninterruptable Power Supply (UPS) to power the system during a power outage or fluctuations until the generator is available.

3.11 Toxicology Spectral Libraries

3.11.1 The package must include applicable toxicology spectral libraries for comparison of detected compounds.

4. CONTRACT AWARD:

4.1 Contract Award: The Contract is intended to provide Agency with a purchase price for the Contract Items and Services. The Contract shall be awarded to the Vendor that provides the Contract Item and Services meeting the required specifications for the lowest overall total cost as shown on the Pricing Pages.

LC/MS/MS Triple Quadrupole Mass Spectrometer System

- 4.2 Pricing Page: Vendor should complete the Pricing Page by entering the unit price for each Commodity Line. Vendor should complete the Pricing Page in full as failure to complete the Pricing Page in its entirety may result in Vendor's bid being disqualified.
- 5. PERFORMANCE: Vendor and Agency shall agree upon a schedule for performance of Contract Services and Contract Services Deliverables, unless such a schedule is already included herein by Agency. In the event that this Contract is designated as an open-end contract, Vendor shall perform in accordance with the release orders that may be issued against this Contract.

6. DELIVERY AND RETURN:

- 6.1 Shipment and Delivery: Vendor shall ship the Contract Items immediately after being awarded this Contract and receiving a purchase order. Vendor shall deliver the Contract Items within 30 working days (six weeks) after receiving a purchase order. Contract Items must be delivered to Agency at WV OCME, 619 Virginia St. West, Charleston, WV 25302.
- 6.2 Late Delivery: The Agency placing the order under this Contract must be notified in writing if the shipment of the Contract Items will be delayed for any reason. Any delay in delivery that could cause harm to an Agency will be grounds for cancellation of the Contract, and/or obtaining the Contract Items from a third party.
 - Any Agency seeking to obtain the Contract Items from a third party under this provision must first obtain approval of the Purchasing Division.
- **6.3** Delivery Payment/Risk of Loss: Vendor shall deliver the Contract Items F.O.B. destination to the Agency's location.
- 6.4 Return of Unacceptable Items: If the Agency deems the Contract Items to be unacceptable, the Contract Items shall be returned to Vendor at Vendor's expense and with no restocking charge. Vendor shall make arrangements for the return within five (5) days of being notified that items are unacceptable or permit the Agency to arrange for the return and reimburse Agency for delivery expenses. If the original packaging cannot be utilized for the return, Vendor will supply the Agency with appropriate return packaging upon request. All returns of unacceptable items shall be F.O.B. the Agency's location. The returned product shall either be replaced, or the Agency shall receive a full credit or refund for the purchase price, at the Agency's discretion.

LC/MS/MS Triple Quadrupole Mass Spectrometer System

- 6.5 Return Due to Agency Error: Items ordered in error by the Agency will be returned for credit within 30 days of receipt, F.O.B. Vendor's location. Vendor shall not charge a restocking fee if returned products are in a resalable condition. Items shall be deemed to be in a resalable condition if they are unused and in the original packaging. Any restocking fee for items not in a resalable condition shall be the lower of the Vendor's customary restocking fee or 5% of the total invoiced value of the returned items.
- 7. PAYMENT: Agency shall pay the amount, as shown on the Pricing Pages, for all Contract Services and deliverables performed and accepted under this Contract. Vendor shall accept payment in accordance with the payment procedures of the State of West Virginia.

8. TRAVEL:

Vendor shall be responsible for all mileage and travel costs, including travel time, associated with performance of this Contract. Any anticipated mileage or travel costs may be included in the flat fee or hourly rate listed on Vendor's bid, but such costs will not be paid by the Agency separately.

- 9. FACILITIES ACCESS: Performance of Contract Services may require access cards and/or keys to gain entrance to Agency's facilities. In the event that access cards and/or keys are required:
 - **9.1.** Vendor must identify principal service personnel which will be issued access cards and/or keys to perform service.
 - **9.2.** Vendor will be responsible for controlling cards and keys and will pay replacement fee, if the cards or keys become lost or stolen.
 - 9.3. Vendor shall notify Agency immediately of any lost, stolen, or missing card or key.
 - **9.4.** Anyone performing under this Contract will be subject to Agency's security protocol and procedures.
 - 9.5. Vendor shall inform all staff of Agency's security protocol and procedures.

LC/MS/MS Triple Quadrupole Mass Spectrometer System

10. VENDOR DEFAULT:

- 10.1. The following shall be considered a vendor default under this Contract.
 - **10.1.1.** Failure to perform Contract Services in accordance with the requirements contained herein.
 - 10.1.2. Failure to comply with other specifications and requirements contained herein.
 - 10.1.3. Failure to comply with any laws, rules, and ordinances applicable to the Contract Services provided under this Contract.
 - **10.1.4.** Failure to remedy deficient performance upon request.
- 10.2. The following remedies shall be available to Agency upon default.
 - **10.2.1.** Immediate cancellation of the Contract.
 - **10.2.2.** Immediate cancellation of one or more release orders issued under this Contract.
 - 10.2.3. Any other remedies available in law or equity.

11. MISCELLANEOUS:

11.1. Contract Manager: During its performance of this Contract, Vendor must designate and maintain a primary contract manager responsible for overseeing Vendor's responsibilities under this Contract. The Contract manager must be available during normal business hours to address any customer service or other issues related to this Contract. Vendor should list its Contract manager and his or her contact information below.

Contract Manager:	Christopher Greco	
Telephone Number	4 10-910-0812	
Fax Number:		_
Email Address: cj	greco@shimadzu.com	

West Virginia Ethics Commission



Disclosure of Interested Parties to Contracts

Pursuant to W. Va. Code § 6D-1-2, a state agency may not enter into a contract, or a series of related contracts, that has/have an actual or estimated value of \$1 million or more until the business entity submits to the contracting state agency a Disclosure of Interested Parties to the applicable contract. In addition, the business entity awarded a contract is obligated to submit a supplemental Disclosure of Interested Parties reflecting any new or differing interested parties to the contract within 30 days following the completion or termination of the applicable contract.

For purposes of complying with these requirements, the following definitions apply:

"Business entity" means any entity recognized by law through which business is conducted, including a sole proprietorship, partnership or corporation, but does not include publicly traded companies listed on a national or international stock exchange.

"Interested party" or "Interested parties" means:

- (1) A business entity performing work or service pursuant to, or in furtherance of, the applicable contract, including specifically sub-contractors;
- (2) the person(s) who have an ownership interest equal to or greater than 25% in the business entity performing work or service pursuant to, or in furtherance of, the applicable contract. (This subdivision does not apply to a publicly traded company); and
- (3) the person or business entity, if any, that served as a compensated broker or intermediary to actively facilitate the applicable contract or negotiated the terms of the applicable contract with the state agency. (This subdivision does not apply to persons or business entities performing legal services related to the negotiation or drafting of the applicable contract.)

"State agency" means a board, commission, office, department or other agency in the executive, judicial or legislative branch of state government, including publicly funded institutions of higher education: Provided, that for purposes of W. Va. Code § 6D-1-2, the West Virginia Investment Management Board shall not be deemed a state agency nor subject to the requirements of that provision.

The contracting business entity must complete this form and submit it to the contracting state agency prior to contract award and to complete another form within 30 days of contract completion or termination.

This form was created by the State of West Virginia Ethics Commission, 210 Brooks Street, Suite 300, Charleston, WV 25301-1804. Telephone: (304)558-0664; fax: (304)558-2169; e-mail: ethics@wv.gov; website: www.ethics.wv.gov.

West Virginia Ethics Commission Disclosure of Interested Parties to Contracts

(Required by W. Va. Code § 6D-1-2)

Na	me of Contracting Business Entity: Shimadzu Scientific In	nstruments Address:	7102 Riverwood Dr
			Columbia, MD 21046
Na	me of Authorized Agent:	Address:	
Co	ontract Number:	Contract Descrip	otion:
Go	overnmental agency awarding contract:		
	Check here if this is a Supplemental Disciosure		
Lis en	t the Names of Interested Parties to the contract which ar	e known or reason ecessary):	ably anticipated by the contracting business
1.	Subcontractors or other entities performing work o	r service under th	ne Contract
	☐ Check here if none, otherwise list entity/individual na		
2.	Any person or entity who owns 25% or more of con ☐ Check here if none, otherwise list entity/individual na		ot applicable to publicly traded entities)
3.	Any person or entity that facilitated, or negotiated services related to the negotiation or drafting of the Check here if none, otherwise list entity/individual na	applicable contr	he applicable contract (excluding lega act)
Sig	nature:	Date Signe	ed:
No	otary Verification		
Sta	ate of, Co	unty of	:
I, _ ent per	ity listed above, being duly sworn, acknowledge that the nalty of perjury.	, the a e Disclosure herei	uthorized agent of the contracting business n is being made under oath and under the
Tal	ken, sworn to and subscribed before me this	day of	·
		Notary Pul	olic's Signature
	be completed by State Agency: te Received by State Agency:		
Da ^a	te Received by State Agency: te submitted to Ethics Commission:		
Go	vernmental agency submitting Disclosure:		

STATE OF WEST VIRGINIA Purchasing Division

PURCHASING AFFIDAVIT

CONSTRUCTION CONTRACTS: Under W. Va. Code § 5-22-1(i), the contracting public entity shall not award a construction contract to any bidder that is known to be in default on any monetary obligation owed to the state or a political subdivision of the state, including, but not limited to, obligations related to payroll taxes, property taxes, sales and use taxes, fire service fees, or other fines or fees.

ALL CONTRACTS: Under W. Va. Code §5A-3-10a, no contract or renewal of any contract may be awarded by the state or any of its political subdivisions to any vendor or prospective vendor when the vendor or prospective vendor or a related party to the vendor or prospective vendor is a debtor and: (1) the debt owed is an amount greater than one thousand dollars in the aggregate; or (2) the debtor is in employer default.

EXCEPTION: The prohibition listed above does not apply where a vendor has contested any tax administered pursuant to chapter eleven of the W. Va. Code, workers' compensation premium, permit fee or environmental fee or assessment and the matter has not become final or where the vendor has entered into a payment plan or agreement and the vendor is not in default of any of the provisions of such plan or agreement.

DEFINITIONS:

"Debt" means any assessment, premium, penalty, fine, tax or other amount of money owed to the state or any of its political subdivisions because of a judgment, fine, permit violation, license assessment, defaulted workers' compensation premium, penalty or other assessment presently delinquent or due and required to be paid to the state or any of its political subdivisions, including any interest or additional penalties accrued thereon.

"Employer default" means having an outstanding balance or liability to the old fund or to the uninsured employers' fund or being in policy default, as defined in W. Va. Code § 23-2c-2, failure to maintain mandatory workers' compensation coverage, or failure to fully meet its obligations as a workers' compensation self-insured employer. An employer is not in employer default if it has entered into a repayment agreement with the Insurance Commissioner and remains in compliance with the obligations under the repayment agreement.

"Related party" means a party, whether an individual, corporation, partnership, association, limited liability company or any other form or business association or other entity whatscever, related to any vendor by blood, marriage, ownership or contract through which the party has a relationship of ownership or other interest with the vendor so that the party will actually or by effect receive or control a portion of the benefit, profit or other consideration from performance of a vendor contract with the party receiving an amount that meets or exceed five percent of the total contract amount.

AFFIRMATION: By signing this form, the vendor's authorized signer affirms and acknowledges under penalty of law for false swearing (*W. Va. Code* §61-5-3) that: (1) for construction contracts, the vendor is not in default on any monetary obligation owed to the state or a political subdivision of the state, and (2) for all other contracts, that neither vendor nor any related party owe a debt as defined above and that neither vendor nor any related party are in employer default as defined above, unless the debt or employer default is permitted under the exception above.

WITNESS THE FOLLOWING SIGNATURE:

Vendor's Name:	
Authorized Signature:	
State of	
County of, to-wit:	
Taken, subscribed, and sworn to before me this day of	of, 20
My Commission expires	20
AFFIX SEAL HERE	NOTARY PUBLIC

\$TATE OF WEST VIRGINIA Parchasing Division

PURCHASING AFFIDAVIT

CONSTRUCTION CONTRACTS: Under W. Va. Code § 5-22-1(i), the contracting public entity shall not award a construction contract to any bidder that is known to be in default on any monetary obligation owed to the state or a political subdivision of the state, including, but not limited to, obligations related to payroll taxes, property taxes, sales and use taxes, fire service fees, or other fines or fees.

ALL CONTRACTS: Under W. Va. Code §5A-3-10a, no contract or renewal of any contract may be awarded by the state or any of its political subdivisions to any vendor or prospective vendor when the vendor or prospective vendor or a related party to the vendor or prospective vendor is a debtor and: (1) the debt owed is an amount greater than one thousand dollars in the aggregate; or (2) the debtor is in employer default.

EXCEPTION: The prohibition tisted above does not apply where a vendor has contested any tax administered pursuant to chapter eleven of the W. Va. Code, workers' compensation premium, permit fee or environmental fee or assessment and the matter has not become final or where the vendor has entered into a payment plan or agreement and the vendor is not in default of any of the provisions of such plan or agreement.

DEFINITIONS:

"Debt" means any assessment, premium, penalty, fina, tax or other amount of money owed to the state or any of its political subdivisions because of a judgment, fine, permit violation, license assessment, defaulted workers' compensation premium, penalty or other assessment presently delinquent or due and required to be paid to the state or any of its political subdivisions, including any interest or additional penalties accrued thereon.

"Employer default" means having an outstanding balance or liability to the old fund or to the uninsured employers' fund or being in policy default, as defined in W. Va. Code § 23-2c-2, failure to maintain mandatory workers' compansation coverage, or fallure to fully meet its obligations as a workers' compensation self-insured employer. An employer is not in employer default if it has entered into a repayment agreement with the insurance Commissioner and remains in compliance with the obligations under the repayment agreement.

"Related party" means a party, whether an individual, corporation, partnership, association, limited liability company or any other form or business association or other entity whatsoever, related to any vendor by blood, marriage, ownership or contract through which the party has a relationship of ownership or other interest with the vendor so that the party will actually or by effect receive or control a portion of the benefit, profit or other consideration from performance of a vendor contract with the party receiving an amount that mosts or exceed five percent of the total contract amount.

AFFIRMATION: By signing this form, the vendor's authorized signer affirms and acknowledges under penalty of law for false swearing (W. Va. Code §61-5-3) that: (1) for construction contracts, the vendor is not in default on any monetary obligation owed to the state or a political subdivision of the state, and (2) for all other contracts, that neither vendor nor any related party owe a debt as defined above and that neither vendor nor any related party are in employer default as defined above, unless the debt or employer default is permitted under the exception above.

WITNESS THE FOLLOWING SIGNATURE:
Vendor's Name: Shignadzy Scientific Instruments
Authorized Signature: Parth Stup Date: 8/3/2/
state of North Carolina
County of WAKE, to-wit:
Taken, subscribed, and sworm to before me this 3 day of August 202!
My Commission expires 04 20 20 25
AFFIX SEAL HERE NOTARY PUBLIC Purchasing Affidavit (Revised 01/19/2018 MY COMMISSION EXPIRES 04/20/2025 AUBLIC AU
Purchasing Affidavit (Revised 01/19/2010
MY COMMISSION
= 8. AURI IC. 20.
MOTON COUNTY
Minim



CERTIFICATE OF LIABILITY INSURANCE

DATE(MM/DD/YYYY) 12/31/2020

THIS CERTIFICATE IS ISSUED AS A MATTER OF INFORMATION ONLY AND CONFERS NO RIGHTS UPON THE CERTIFICATE HOLDER. THIS CERTIFICATE DOES NOT AFFIRMATIVELY OR NEGATIVELY AMEND, EXTEND OR ALTER THE COVERAGE AFFORDED BY THE POLICIES BELOW. THIS CERTIFICATE OF INSURANCE DOES NOT CONSTITUTE A CONTRACT BETWEEN THE ISSUING INSURER(S), AUTHORIZED REPRESENTATIVE OR PRODUCER, AND THE CERTIFICATE HOLDER.

IMPORTANT: If the certificate holder is an ADDITIONAL INSURED, the policy(ies) must have ADDITIONAL INSURED provisions or be endorsed. If SUBROGATION IS WAIVED, subject to the terms and conditions of the policy, certain policies may require an endorsement. A statement on this certificate does not confer rights to the certificate holder in lieu of such endorsement(s).

certificate does not comer rights to the certificate holder	in nea or saon endorsement(s).	
PRODUCER	CONTACT NAME:	
Aon Risk Services Northeast, Inc. New York NY Office	PHONE (A/C. No. Ext): (866) 283-7122 FAX (A/C. No.): 800-363-0105	
One Liberty Plaza 165 Broadway, Suite 3201	E-MAIL ADDRESS:	
New York NY 10006 USA	INSURER(S) AFFORDING COVERAGE	NAIC#
INSURED	INSURER A: ACE American Insurance Company	22667
Shimadzu Scientific Instruments, Inc.	INSURER B: Tokio Marine America Insurance Company	10945
7102 Riverwood Drive Columbia MD 21046 USA	INSURER C: Trans Pacific Ins Co	41238
	INSURER D:	
	INSURER E:	
	INSURER F:	
ACCUSED A A SECOND ASSESSMENT AND A SECOND ASSESSMENT A	B 570005507040 BEVIOLON NUMBER	

COVERAGES CERTIFICATE NUMBER: 570085567613 REVISION NUMBER:

THIS IS TO CERTIFY THAT THE POLICIES OF INSURANCE LISTED BELOW HAVE BEEN ISSUED TO THE INSURED NAMED ABOVE FOR THE POLICY PERIOD INDICATED. NOTWITHSTANDING ANY REQUIREMENT, TERM OR CONDITION OF ANY CONTRACT OR OTHER DOCUMENT WITH RESPECT TO WHICH THIS CERTIFICATE MAY BE ISSUED OR MAY PERTAIN, THE INSURANCE AFFORDED BY THE POLICIES DESCRIBED HEREIN IS SUBJECT TO ALL THE TERMS, EXCLUSIONS AND CONDITIONS OF SUCH POLICIES. LIMITS SHOWN MAY HAVE BEEN REDUCED BY PAID CLAIMS.

Limits shown are as requested

INSR LTR		TYPE OF INSURANCE	ADDL INSD	SUBR	POLICY NUMBER	POLICY EFF (MM/DD/YYYY)	POLICY EXP (MM/DD/YYYY)	LIMITS	S
С	Χ	COMMERCIAL GENERAL LIABILITY			СРР640073111	01/01/2021	01/01/2022	EACH OCCURRENCE	\$1,000,000
		CLAIMS-MADE X OCCUR						DAMAGE TO RENTED PREMISES (Ea occurrence)	\$100,000
								MED EXP (Any one person)	\$5,000
								PERSONAL & ADV INJURY	\$1,000,000
	GE	N'L AGGREGATE LIMIT APP <u>LIES</u> PER:						GENERAL AGGREGATE	\$2,000,000
		POLICY PRO- JECT X LOC						PRODUCTS - COMP/OP AGG	\$1,000,000
		OTHER:							
В	AU'	TOMOBILE LIABILITY			CA6400730-11	01/01/2021	01/01/2022	COMBINED SINGLE LIMIT (Ea accident)	\$1,000,000
	Х	ANY AUTO						BODILY INJURY (Per person)	
		OWNED SCHEDULED						BODILY INJURY (Per accident)	
		AUTOS ONLY HIRED AUTOS ONLY ONLY AUTOS NON-OWNED AUTOS ONLY						PROPERTY DAMAGE (Per accident)	
	Х	\$1,000 Comp. Ded. X \$1,000 Collision Ded.						Medical Payments Lia	\$5,000
В	Х	UMBRELLA LIAB X OCCUR			CU640073211	01/01/2021	. , . , .	EACH OCCURRENCE	\$10,000,000
	EXCESS LIAB CLAIMS-MADE				SIR applies per policy ter	ns & condi	tions	AGGREGATE	\$10,000,000
		DED X RETENTION							
В		DRKERS COMPENSATION AND IPLOYERS' LIABILITY Y / N			WC640073411	01/01/2021	01/01/2022	X PER STATUTE OTH-	
	ANY PROPRIETOR / PARTNER / EXECUTIVE OFFICER/MEMBER EXCLUDED?		N/A					E.L. EACH ACCIDENT	\$1,000,000
	(Mandatory in NH)		117.4					E.L. DISEASE-EA EMPLOYEE	\$1,000,000
	If yes, describe under DESCRIPTION OF OPERATIONS below							E.L. DISEASE-POLICY LIMIT	\$1,000,000
Α	Εδ	O-MPL-Primary			G24578847010	01/01/2020	01/31/2021	Each Claim	\$2,000,000
					Claims Made SIR applies per policy ter	ms & condi [.]	tions	Deductible Aggregate	\$50,000 \$2,000,000
DEC	DID:	TION OF OPERATIONS / LOCATIONS / VEHICL	FC /A/	0000	101.11111111111111111111111111111111111		<u> </u>	-	

DESCRIPTION OF OPERATIONS / LOCATIONS / VEHICLES (ACORD 101, Additional Remarks Schedule, may be attached if more space is required

CERTIFICATE HOI DER	CANCELLATIO

State of West Virginia Attn: Dept. of Administration 2019 Washington Street East Charleston WV 25305-0130 USA SHOULD ANY OF THE ABOVE DESCRIBED POLICIES BE CANCELLED BEFORE THE EXPIRATION DATE THEREOF, NOTICE WILL BE DELIVERED IN ACCORDANCE WITH THE POLICY PROVISIONS.

AUTHORIZED REPRESENTATIVE

Aon Pish Services Northeast, Inc.



EXECUTIVE SUMMARY: Shimadzu has advanced triple quadrupole mass spectrometry further than any manufacturer to date. Adoption of our ultra-fast technologies in markets like forensics, food safety, environmental and clinical testing have fueled growth and development. In March of 2018 (last publication date of this feature), C&E News placed Shimadzu as the world's second largest instrument company. We have surpassed our closest LCMS competitors and remain the fastest growing LCMS company in the world.

RA	NK		INSTRUMENT	% CHANGE	MARCH 4, 2019	CAL & ENGINEERING
2018	2017	COMPANY	SALES 2018 (\$ MILLIONS)	FROM 2017	% OF TOTAL SALES	HEADQUARTERS
- 1	1	Thermo Fisher Scientific	\$6,333	12.1%	26.0%	US
2	3	Shimadzu ^a	2,183	5.2	61.8	Japan
3	4	Roche Diagnostics ^b	2,064	5.2	15.6	Switzerland
4	5	Agilent Technologies ^c	2,015	3.8	41.0	US
5	2	Danaher	1,941	-15.0	9.8	US
6	6	Zeiss Group ^d	1,831	0.7	26.6	Germany
7	8	Bruker	1,516	14.4	80.0	US
8	7	Mettler-Toledo International	1,497	9.8	51.0	Switzerland
9	9	Waters Corp.	1,205	2.1	49.8	US
10	12	PerkinElmer	889	27.0	32.0	US

Since 2010, Shimadzu has sold thousands of ultra-fast LCMS systems, with the fastest growing presence in the clinical and forensic market.

Shimadzu LCMS/MS instruments are engineered with no-compromise industry leading specifications. The strength of the Shimadzu hardware is based in the ultra-modern electronics-starting with the ability to collect data very fast to the fastest polarity switching on the market and, by far, the fastest scanning rates on the market. Whereas other instruments based on older electronics can require multiple injections to complete a comprehensive analysis, Shimadzu is known for fast one-injection analyses. Multiple injections and longer methods per sample reduces throughput, increases overhead cost, and adds complexity to data analysis.

Shimadzu is proposing a modern, fast and efficient solution to West Virginia Office of Chief Medical Examiner's requirement for a highly sensitive triple quadrupole mass spectrometer instrument. Ultra-Fast technologies, patented by Shimadzu, provide a significant improvement in sample throughput and data quality.

MANUFACTURED IN AMERICA: Shimadzu is the only major LCMS manufacturer with production in the United States. Our HPLC, LCMS and GCMS instruments are proudly built in an ISO-accredited facility in Canby, OR.



MANDATORY REQUIREMENTS: Mandatory Contract Services Requirements and Deliverables:

Contract Services must meet or exceed the mandatory requirements listed below:

3.1 LC/MS/MS Triple Quad System

3.1.1 The preferred system for the liquid chromatograph and the mass spectrometer must have all items manufactured and serviced by the same company.

MEETS

3.1.2 The fully integrated software package must be able to operate and control both the mass spectrometer and liquid chromatograph instruments from a single unified operating platform.

MEETS

3.1.3 Quantitative results, threshold levels or synchronized survey scans must have the ability to initiate qualitative data scans to generate additional data from a single injection that may be programed into the analytical methods.

MEETS

3.1.4 The system must be capable of performing both qualitative and quantitative analysis on a sample in a single run.

MEETS

3.1.5 The system must include the ability to perform solvent selection of up to 4 solvents per pump, as well as automatic column selection capability for up to 6 columns.

MEETS

3.1.6 There must also be a flow diversion valve to assist in keeping the LC/MS interface clean.

MFFTS

3.1.7 The system must come with a second reservoir tray to hold all the mobile phase bottles from the pumping system.

MEETS

3.2 UHPLC Front End: System Controller

3.2.1 UHPLC system must have a cooled autosampler with a capacity of a minimum of 2 deep well micro-titer plates (MTP); as well as a column oven that can cool and heat.

EXCEEDS: The Shimadzu SIL-40CX3 has a capacity of 3 deep well MTP's. The column oven can cool to a temperature of 10°C below ambient and will heat to 100°C.

3.2.2 The system controller must have an integrated touch screen and show the system and each module status from across the room.

MEETS

3.2.3 The system controller must have a built-in reservoir tray to hold themobile phase bottles and directly interface with a monitor to gravimetrically measure the amount of mobile phase remaining and alert users if additional mobile phase must be added to complete the loaded batch.

MEETS

3.2.4 The system controller must allow users to monitor system status through a smart device and via the internet.

MEETS

3.2.5 The controller must display error messages on the front panel for easy recognition.



3.3 Pumping System

3.3.1 Pumping system must have a binary high-pressure pumping system with 2 pumps.

MEETS

3.3.2 Each pump must be able to flow up to 10 mL/min.

MEETS

3.3.3 Each pump must have a 4-solvent selector on it to help change assays easily, rapidly and efficiently develop new methods, and rinse between methods.

MEETS

3.3.4 During a batch, the pumping system must recognize it has a flow anomaly like a bubble and attempt to recover and continue the batch in an automated and unassisted fashion.

MEETS

3.3.5 The pumping system must automatically startup the system and ramp the mobile phase once the column oven is ready.

MEETS

3.4 Autosampler

3.4.1 The autosampler must have a cooler to keep samples from degrading during batches.

MEETS

3.4.2 The autosampler must hold at least 2 Deep Well microtiter plates.

EXCEEDS. The autosampler holds 3 Deep Well microtiter plates.

3.4.3 The autosampler must accept different plate types such as 2 mL and Deep Well microtiter plates simultaneously to allow flexibility for different assays.

MEETS

3.4.4 The autosampler must have a means to reduce condensation and tocome to temperature quickly when opening to exchange plates.

MEETS

3.4.5 Autosampler must have no more than a 7 second cycle time.

MFFTS

3.4.6 The autosampler must be a needle in the flow path design to maintain low carry over.

MEETS

3.4.7 The autosampler must achieve the following carryover performance: 0.0015% without needle rinsing and 0.0003% with needle rinsing.

MEETS

3.4.8 The autosampler must be able to do a total injection or variable volume injection to protect sample loss from happening.

MEETS

3.4.9 The autosampler must be able to reproducibly inject as low as 0.1 μ L and as much as 50 μ L depending on assays.

MEETS

3.4.10 The RSD for 0.1 μ L injections must be more than 0.5%.

MEETS

3.4.11 The autosampler must be capable of performing sample pretreatment including dilution, reagent addition, co-injection of samples, stacked injection, and overlapped injection.



3.4.12 The autosampler must be able to do an automatic purge cycle.

MEETS

3.4.13 The autosampler must have both front panel and software control to allow us to do routine tasks such as purge from the front panel.

MEETS

3.4.14 The autosampler must have the ability to display the total operating time, needle and rotor seal usage and any error logs to help users establish SOP's and maintenance schedules based on samples.

MEETS

3.4.15 The plate or rack changer must be cooled to keep samples from degrading.

MEETS

3.4.16 The plate or rack changer must accept different plate types such as 2mL and Deep Well microtiter plates simultaneously to allow flexibility for different assays.

MEETS

3.4.17 The plate or rack changer must also automatically recognize the plate type in each position and in the software.

MEETS

3.5 Column Oven

3.5.1 The oven must be forced air to quickly get to its set temperature.

MEETS

3.5.2 The column oven must have the ability to cool to at least 10 degrees below lab temperature and heat up to at least 70 degrees.

EXCEEDS. The column oven can cool to 10 degrees below lab temperature, and will heat up to 100 degrees C.

3.5.3 The column oven must have both front panel and software control to allow us to do routine tasks such as changing columns.

MEETS

3.5.4 The column oven must be large enough to hold at least 6 columns of 25 cm length or 3 columns of 300 mm length.

MEETS

3.5.5 The column oven must have the ability to display the total operating time, parts replacement and any error logs to help users establish SOP's (Standard Operating Procedures) and maintenance schedulesbased on lab samples.

MEETS

3.6 Triple Quadrupole Mass Spectrometer

3.6.1 Must be capable of detecting a wide variety of analytes including toxins, drugs of abuse, prescription drugs and a variety of other compounds in human fluids and tissues.

MEETS

3.6.2 The minimum sensitivity requirement for positive ion mode: *SIN* >500,000:1 (RMS) for 1 pg of reserpine on column.



3.6.3 The minimum sensitivity requirement for negative ion mode: *SIN* >500,000:1 (RMS) 1 pg chloramphenicol on column.

MEETS

3.6.4 To facilitate the analysis of a wide variety of analytes in a short chromatography window, the system must have the ability to perform fast polarity switching of 5msec.

MEETS

3.6.5 The system must be capable of performing the following acquisition modes: Q1 Scan, Q3 Scan, Multiple Reaction Monitoring (MRM), Selected Ion Monitoring (SIM), Product Ion Scan, Precursor Ion Scan, Neutral Loss Scan, Data Dependent Scan (where the Production scans can be automatically initiated by precursor scans, neutral loss scans, Q1 scans, Q3 scans, or MRM results)

MEETS

3.6.6 The LC/MS/MS must have a minimum mass range of 2-2000 m/z.

MEETS

3.6.7 The mass assignment must be stable within 0.05 Da over a 24-hourtime period to ensure data accuracy.

MEETS

3.6.8 The minimum acceptable mass accuracy is: 0.1 Da.

MEETS

3.6.9 The scan speed must be 30,000 amu/sec. This scan speed must be applicable to all scan functions: precursor, neutral loss, and product ion scans and must be able to be applied across the whole mass range.

MEETS

3.6.10 The dynamic range must be 7 orders of magnitude.

MEETS

3.6.11 The dwell time must be 0.8 msec.

MEETS

3.6.12 The pause time must be 1 msec.

MEETS

3.6.13 The system must include a dual binary ultra-high-pressure Liquid Chromatograph with integrated degassing.

MEETS

3.6.14 The LC/MS/MS must come with both an electrospray ionization source as well as a dual ionization source which operates both ESI and APCI simultaneously and without splitting flow so that a wide variety of analytes in one injection can be analyzed.

MEETS

3.6.15 The dual ionization source must not reduce sensitivity (signal to noise) relative to the ESI source operation.

MEETS

3.6.16 The ionization sources must be easy to remove without the use of tools. Must have the ability to remove and replace the inlet to the vacuum region of the LC/MS/MS without breaking vacuum, which means that all source maintenance can be performed withoutbreaking vacuum.



3.6.17 The system must be capable of autotuning where both positive ion mode and negative ion mode are optimized automatically.

MEETS

3.6.18 A single tuning standard must be available for use on the LC/MS/MS that is able to produce both positive and negative ions for both ESI and APCI sources.

MEETS

3.6.19 The system must be capable of automatically restarting the vacuum system when the power resumes after a power failure.

MEETS

3.6.20 The package must include software for multiple analyte quantitation and should include *5* additional seat licenses for that quantitation software so that data can be processed remotely.

MEETS

3.6.21 The software must include a page layout function for *fast* generation of customized reports.

MEETS

3.6.22 The software must include a method creation tool for automated, batch-type optimization of new compounds.

MEETS

3.7 Nitrogen Generator

3.7.1 The supplied generator must meet the requirements of the LC/MS/MS system.

MEETS

3.8 Plate Changer

3.8.1 The system must include a plate changer to allow for expansion of up to 16 additional deep well microtiter plates.

MEETS

3.9 Customer Service and Support

3.9.1 To supplement the routine familiarization training done onsite, the vendor must supply at least 40 hours on-site training for the UHPLC front end and the LC/MS detector.

MEETS

3.9.2 If the customer is unavailable to take advantage of the training during the first year, the expiration should be extended automatically and without penalty.

MEETS

3.9.3 The system must include installation and familiarization training.

MEETS

3.9.4 The system must include both phone and onsite technical support for the life of the instrument.

MEETS

3.9.5 Field personnel must be made available for re-familiarizations.

MEETS

3.9.6 The package must be protected by a service contract for 3 years past the date of installation.



3.9.7 This coverage must include emergency service as well as 2 full Premium Preventative Maintenance Visits.

MEETS

3.9.8 The Nitrogen Generator must also have 3 years of warranty coverage.

MEETS

3.10 Uninterruptable Power Supply

3.10.1 The package must include an Uninterruptable Power Supply (UPS) to power the system during a power outage or fluctuations until the generatoris available.

MEETS

3.11 Toxicology Spectral Libraries

3.11.1 The package must include applicable toxicology spectral libraries for comparison of detected compounds

MEETS

DELIVERY AND INSTALLATION: That proposed timeline for instrument Delivery, Installation, Introductory Training at the Office of the West Virginia Chief Medical Officer, and Continued Training at Shimadzu is:

- > Delivery of the LCMS/MS within 45 days of Receipt of Award
- If the site is properly ready, installation usually occurs within about a week of delivery
- Completion of installation, performance testing and immediate introductory training: 1-2weeks
- Ongoing training and support: included in price and available as needed
- Formal training at the Shimadzu Institute of Learning in Columbia, MD: tuition certificates included for HPLC class and for LCMS Class.

IMPLEMENTATION & TRAINING PLAN: Shimadzu has two local LCMS Technical Support Scientists based in the Southeast Region with over twenty years of combined experience in mass spectrometric applications such as clinical, forensic, agricultural, environmental and -omics LCMS applications. The local LCMS Technical Support Scientists are the primary resource for training, retraining and application support. There are over 10 Field LCMS Technical Support Scientists across the US. In addition, there is a staff of specially trained LCMS Scientists based in our corporate office in Columbia, MD that are available for remote technical and application support.

Shimadzu provides ongoing training and technical support at no additional charge. This creates a low stress environment for the West Virginia Chief Medical Examiners staff to learn LCMS software and methodology. Please note that other vendors may include support during the warranty period, but Shimadzu is the only major vendor that provides on-going technical support, at no additional charge, for the life of the instrument.

Shimadzu customizes the training plan to the needs of lab staff. We believe that this allows lab staff to learn at their own pace without the concern of additional charges for follow up visits. To that end, Shimadzu will start by scheduling and providing one (1) basic user training session for up to four (4) users at WVME. The training will provide a basic demonstration of all equipment functions, maintenance, data administration, data acquisition, and troubleshooting. The training will be completed at WVME immediately after installation/set-up and on-site performance testing demonstrating that no damage or misalignment issues arose during transportation and installation (but shall be completed no later than 30 days after delivery.



In addition, classes to be held at Shimadzu's Customer Training and Education Center in Columbia, MD, were included on the quote, free of charge. WVME would be able to send their scientists for continuing education on the topics of HPLC and LCMS, including software and hardware.

We are the fastest growing LCMS company in the world for two reasons:

- 1. We make the fastest, most efficient and cost-effective instruments.
- 2. We treat our customers like family.

As you go through this evaluation process you will undoubtedly find suppliers who will provide a lower price, but you will not find another company who can provide a better value.

We sincerely appreciate the opportunity to earn your business and treat the West Virginia Chief Medical Examiner like part of the Shimadzu family. Thank you for your consideration.

Sincerely,

Faith Hays, Ph.D.

Haith Stays

Senior LCMS Sales Specialist, SOE Region



Customer:

Tonya Mitchell

State of West Virginia-Office of the Chief Medical

Examiner

619 Virginia Street, West Charleston, WV 24302

Phone: (304) 352-4370

Fax:

E-mail: tonya.h.mitchell@wv.gov

Sales Engineer:

Faith Hays

Shimadzu Scientific Instruments

1 TW Alexander Drive, Suite 100

Durham, NC 27703

Regional Office:

(800) 951-9167 Ext. 1034

Direct Dial:

(800) 388-6996

E-mail:

fahays@SHIMADZU.com

Sales Proposal

Quotation: SSI-179472-B3Q9 Rev. 2

Expiration: 8/28/2021

Quote Description:

Solicitation #: CRFQ 0506 CME2200000001

LCMS-8050 Package with Oil Free Rough Pump and Dual Ionization Source

Package Includes Nitrogen Generator and UPS Power Conditioner

5 Seat Software Post-Run Analysis License and Installation Kits Included

Nexera X3 UHPLC with 4-Solvent Selection for each pump, and 6 Column Selection and flow diversion valves

Column oven, mobile phase monitor, and plate changer included

A total of 8 classes at the CTEC Center included

3YVP Service Contract covers the instrument for 3 years past the date of installation and includes 2 Premium

PM visits and a PM lite during the first year

Also, 2 years of contract coverage for the Nitrogen Generator included in price

Proposed Ship Date: 45 Days/ARO FOB: DESTINATION Ship Method: BEST WAY

Shipping Terms: PREPAID & ADD Incoterms:

Additional Information:

For proposal questions or modifications, please contact your sales representative.

Thank you for your interest in Shimadzu Scientific Instruments.

Authorization Signature*

Willard Bankert Date: 8/2/2021

*Sales Proposal is not valid without Authorized Signature.

Page 1 of 10 Quote Created On: 8/2/2021



Chief Medical Examiner

Quote Number: SSI-179472-B3Q9 Rev.2

Activation Date: 7/29/2021 Expiration Date: 8/28/2021

For Order Placement:

Reference Quotation Number on Purchase Order

Please note that state and local taxes, if applicable, will be added at invoicing.
Forward official tax exempt documentation if applicable.

Shimadzu Scientific Instruments 7102 Riverwood Drive, Columbia, MD 21046

Toll Free: 800-477-1227

Local: 410-381-1227 Fax: 410-381-6781 E-mail: customer.service@shimadzu.com

International: Fax: 410-309-6130

E-mail: icsc@shimadzu.com

Page 2 of 10 Quote Created On: 8/2/2021



Chief Medical Examiner

Quote Number: SSI-179472-B3Q9 Rev.2

Activation Date: 7/29/2021 Expiration Date: 8/28/2021

Sales Quotation - please reference the quotation when submitting purchase order.

LCMS-8050 with Oil-Free Rough Pump

	Product #	Qty	Description	Price Per Unit	Ext'd Price
1	220-91597-51	1	LCMS-8050 Package with Dry Pump Option	\$369,561.00	\$240,214.65
2	225-19605-58	1	DUIS Dual Probe Set for LCMS- 8045/8050/8060	\$3,935.00	\$2,557.75
3	220-97823-12	1	UPS 5.2kVa, for LCMS, ABCDEF5202-22	\$9,410.00	\$7,998.50
4	225-15718-42	2	LCMS-8050 Desolvation Line Assembly, DL ASSY2.	\$510.00	\$663.00
5	225-14948-91	2	ESI CAPILLARY PIPE ASSEMBLY, LCMS-2020, LCMS-8030/8040/8045/8050.	\$152.00	\$197.60
6	225-32702-92	1	LabSolutions Insight, 5 User License (electronic, network)	\$1,648.00	\$1,071.20
7	220-91600-52	1	LCMS-8045/8050/8060/9030 Installation Kit	\$2,229.00	\$1,448.85
8	TIER 4 I&F	1	Tier 4 Installation and Customer Familiarization	\$7,120.00	\$0.00
9	1YW	1	1 YEAR WARRANTY	\$0.00	\$0.00
10	220-99215-01	4	LCMS-101: INTRODUCTION TO LCMS TRIPLE QUAD INSTRUMENTATION	\$2,160.00	\$0.00
11	225-32489-91	1	LCMS Method Package - Rapid Toxicology Screening System Ver 3	\$10,000.00	\$6,500.00
				\$413,867.00	\$260,651.55

\$413,867.00 **\$260,651.55**

UHPLC with Mobile Phase Monitor, Solvent Selection and Column Selection

	Product #	Qty	Description	Price Per Unit	Ext'd Price
12	228-65076-58	2	LC-40D X3 UHPLC Pump	\$16,048.00	\$20,862.40
13	228-65019-58	2	DGU-405 5-channel Degasser	\$3,943.00	\$5,125.90
14	228-70254-42	1	Piping Kit B, for High Pressure GE, ID0.1	\$1,356.00	\$881.40
15	228-70247-41	1	Nexera Series Wiring Kit, A	\$176.00	\$114.40
16	228-57647-43	1	Tool Kit, Common LC-40	\$1,037.00	\$674.05
17	220-91656-06	1	SIL-40CX3 with Installation Kit	\$36,859.00	\$23,958.35
18	228-65500-58	1	SCL-40 System Controller	\$3,661.00	\$2,379.65
19	228-65202-58	1	CTO-40C Column Oven	\$5,394.00	\$3,506.10
20	228-65525-58	1	Mobile Phase Monitor, Controller	\$0.00	\$0.00
21	228-65549-58	2	Mobile Phase Monitor, Large Bottle Holder	\$0.00	\$0.00
22	228-45209-41	1	MiRC Mixer MR20 for pH 1-14	\$1,221.00	\$793.65
23	228-65016-58	2	Low Pressure Gradient Kit, LC-40	\$1,919.00	\$2,494.70
24	228-65625-58	1	FCV-0607H3 6-position 7-port UHPLC Valve	\$5,431.00	\$3,530.15
25	228-65603-58	1	FCV-0206 2-position 6-port HPLC Valve	\$4,162.00	\$2,705.30

Page 3 of 10 Quote Created On: 8/2/2021



Chief Medical Examiner

Quote Number: SSI-179472-B3Q9 Rev.2

Activation Date: 7/29/2021 Expiration Date: 8/28/2021

				•	•
26	220-91057-00	1	VALCO 7-PORT MANIFOLD, ANALYTICAL	\$365.00	\$237.25
27	220-91522-79	1	IDEX 2/6 15k or 18k Tubing/Fittings Kit	\$950.00	\$617.50
28	228-65110-58	1	Plate Changer	\$16,400.00	\$10,660.00
29	228-71840-41	3	Recognition Labels for 96 Well Microplates (100 pc. set)	\$332.00	\$647.40
30	228-71840-42	3	Recognition Labels for 96 Well Deep Well Plates (100 pc. set)	\$332.00	\$647.40
31	228-71766-41	1	Plate Changer Coupling Kit Second Expansion Kit	\$2,000.00	\$1,300.00
32	228-65526-58	3	Mobile Phase Monitor, Bottle Holder	\$665.00	\$1,296.75
33	220-91494-06	1	HPLC Startup Kit w/o Res Tray #2 5-GAL Poly	\$1,519.00	\$987.35
34	228-65508-58	1	Reservoir Tray, Nexera series	\$500.00	\$325.00
35	220-91412-00	4	4L Bottle Cap Assembly	\$39.00	\$101.40
36	TIER 2 I&F	1	Tier 2 Installation and Customer Familiarization	\$2,240.00	\$0.00
37	1YW	2	1 YEAR WARRANTY	\$0.00	\$0.00
38	220-91530-96	1	Vials, LC, Teflon/Silicone Mat for Round Well MTP, Pre-slit, 12/pk.	\$209.00	\$135.85
39	220-91530-12	1	Vials, LC, 96-pos Shallow Well MTP. 350 uL, Round Well, V Bottom, 12/pk.	\$90.00	\$58.50
40	220-99213-70	4	HPLC-101: INTRODUCTION TO HPLC MODULAR INSTRUMENTATION - LC-40	\$2,880.00	\$0.00
				\$143,053.00	\$84,040.45

Nitrogen Generator and Generator Service

	Product #	Qty	Description	Price Per Unit	Ext'd Price
41	220-91491-65	1	LNI Swissgas Nitrogen and Air Generator- NGA Castore XL iQ 20.40	\$28,200.00	\$23,970.00
42	220-91491-69	1	LNI Swissgas Onsite Installation, startup, and commissioning	\$2,000.00	\$1,700.00
43	220-99999-C4	1	Extended Warranty Service Plan (Nitrogen Generator) Comprehensive service plan that extends the product warranty from 15 months to 36 months and includes all PMs performed by a factory certified engineer and any repairs (parts, labor and travel included) during the same period.	\$9,194.00	\$9,194.00
				\$39,394.00	\$34,864.00

Service

	Product #	Qty	Description	Plan Price	Ext'd Price
44	3YVP-3YR VALUE PLAN	1	Three Year(36 month) Value Plan Service Agreement	\$59,136.00	\$41,395.20
				\$59,136.00	\$41,395.20

Page 4 of 10 Quote Created On: 8/2/2021



Chief Medical Examiner

Quote Number: SSI-179472-B3Q9 Rev.2

Activation Date: 7/29/2021 Expiration Date: 8/28/2021

Total List Price: \$655,450.00

Total Line Item Discount: \$234,498.80

Quote Sub-Total: \$420,951.20 Estimated Freight: \$1,200.00

Total Amount: \$422,151.20

By placing an Order for any Products related to this Sales Proposal and Quotation, Customer agrees to the terms and conditions at https://www.ssi.shimadzu.com/terms/General-Terms-Conditions-of-Sale.html, which are incorporated herein and applicable hereto. SSI reserves the right to update its Terms and Conditions at any time, however the terms and conditions in effect at the date of delivery of Products related to this Sales Proposal and Quotation shall apply to that purchase.

Page 5 of 10 Quote Created On: 8/2/2021



Chief Medical Examiner

Quote Number: SSI-179472-B3Q9 Rev.2

Activation Date: 7/29/2021 Expiration Date: 8/28/2021

Service Agreement Plans Available

As Quoted

Quantity Plan Name Plan Price Disc't % Ext'd Price Products Covered

Descriptions of Service Coverage

Preventative Maintenance

Preventative Maintenance (PM) visits will be scheduled by SSI at the mutual convenience of the buyer and SSI, or performed during any other service visit. PM visits, when provided under this Agreement, may include necessary cleaning, adjustments, verification, lubrication and parts replacement according to the PM checklist. Labor, travel expenses, and selected consumable parts will be included during the PM visit at no additional cost to the buyer.

Premium Preventative Maintenance

Premium Preventative Maintenance visits will be scheduled by SSI at the mutual convenience of the customer and SSI, or performed during any other service visit. This Premium PM will be performed by SSI according to established SSI procedures. Premium PM visits, when performed under this Agreement, will include necessary cleaning, adjustments, verification, lubrication and parts replacement. Labor, travel expenses and selected consumables parts* (list of parts available upon customer request) will be included during the Premium PM visit at no additional cost to the customer. A travel zone fee is added to the agreement to cover travel costs. Purchase of the Premium PM option does not excuse Customer from performing normal daily, weekly or monthly maintenance that may be required.

Extended Warranty

Extended Warranty coverage includes all labor and parts (excluding consumables) necessary to restore the products to operating specifications.

This coverage level is not available for MS products and the associated turbo and roughing pumps. The MS products require a coverage level which includes a Premium PM.

Extended Warranty Plus

A combination of one scheduled Premium PM visit and Extended Warranty Coverage. Premium Preventative Maintenance visits will be scheduled by SSI at the mutual convenience of the customer and SSI, or performed during any other service visit. Premium PM visits, when performed under this Agreement, will include necessary cleaning, adjustments, verification, lubrication and parts replacement. Labor, travel expenses and selected consumables parts* (list of parts available upon customer request) will be included during the Premium PM visit at no additional cost to the customer. The extended Warranty Includes all labor and parts (excluding consumables outside of PM) necessary to restore the products to operating specifications. A travel zone charge is added to the contract to cover travel costs. In the event of a covered product failure, SSI will use its best effort to provide on-demand service.

Premium Total Coverage

This level of agreement provides the customer with a level of coverage includes all labor and non-consumable parts, a Premium PM visit, and in addition provides for the replacement of consumable parts outside of a PM visit at no additional cost to the buyer. Use of this level of Service will be monitored by SSI and in the event that the buyer's use does not exceed two visits during the effective dates of the agreement, the buyer will be entitled to an agreed upon rebate at the end of the agreement term. This rebate must be applied to the purchase of future service agreements or other services offered by SSI.

Three Year Value Plan

Three Year Value Plan Service Agreement:

Following system installation, provides 3 consecutive years of FULL warranty coverage, Customer Care follow-up Year1, and Scheduled Premium Preventative Maintenance (PPM) on-site service during Year2 and Year3.

Page 6 of 10 Quote Created On: 8/2/2021



Chief Medical Examiner

Quote Number: SSI-179472-B3Q9 Rev.2

Activation Date: 7/29/2021 Expiration Date: 8/28/2021

Sales Quotation - please reference the quotation when submitting purchase order. **Line Item Descriptions**

Product # Description

3YVP-3YR VALUE PLAN

Three Year Value Plan Service Agreement:

Following system installation, provides 3 consecutive years of FULL warranty coverage, Customer Care follow-up Year1, and Scheduled Premium Preventative Maintenance (PPM) on-site service during Year2 and Year3.

LCMS-8050 with Oil-Free Rough Pump

220-91597-51 LCMS-8050 Package with Dry Pump Option

LCMS-8050 triple quadrupole mass spectrometer with Electrospray Ionization (ESI) interface for high speed mass spectral scanning and high sensitivity Multiple Reaction Monitoring (MRM) applications. Optional Atmospheric Pressure Chemical Ionization (APCI) or Dual Ion Source (DUIS) available. The LCMS-8050 features ultra-fast multiple reaction monitoring (MRM) transitions, enabling data acquisition with up to 555 different channels per second and scan speeds of 30,000 u/sec without sacrificing sensitivity or resolution, and ultra-fast polarity switching (5msec) for the most information without signal deterioration. LabSolutions LCMS software provides an easy to use graphical interface for seamless operation of the entire LCMS system, unmatched qualitative and quantitative analysis, increased productivity, and accelerated workflows for high throughput data analysis. LabSolutions Insight offers rapid data processing capable of peak identification, quantitative results, and statistical calculations of large data sets for further optimization of high throughput data analysis. Package includes LCMS-8050 Triple Quadrupole Detector, Advanced Data Station, 24" LCD Monitor, LabSolutions Software Package and License, LabSolutions Insight Software Package and License, Startup Kit, Maintenance Free Dry Pump, and Accessories.

225-19605-58 DUIS Dual Probe Set for LCMS-8045/8050/8060

Shimadzu's DUIS Dual Ion Source adds APCI capability to the standard ESI configuration. By adding APCI capability for non-polar molecules, the user benefits from faster method development and the ability to analyze more compounds in a single method.

220-97823-12 UPS 5.2kVa, for LCMS, ABCDEF5202-22

AMETEK Powervar uninterruptible power managers (UPM) combine surge diversion and noise filtering with a highly efficient low-impedance isolation transformer for power protection and reliability for your mission-critical application. Security Plus Series II products are warranted to be free from defects in material and workmanship for three (3) years from date of shipment from AMETEK Powervar on the chassis and electronic components, and two (2) years from date of shipment from AMETEK Powervar on the batteries.

225-15718-42 LCMS-8050 Desolvation Line Assembly, DL ASSY2.

LCMS-8050 Desolvation Line Assembly, DL ASSY2.

225-14948-91 ESI CAPILLARY PIPE ASSEMBLY, LCMS-2020, LCMS-8030/8040/8045/8050.

ESI CAPILLARY PIPE ASSEMBLY, LCMS-2020, LCMS-8030/8040/8045/8050/8060/8060NX, LCMS-9030 and LCMS-9030 Calibrant delivery system

225-32702-92 LabSolutions Insight, 5 User License (electronic, network)

LabSolutions Insight, 5 User License (electronic, network) offers high throughput data review for five users via a network server. A single serial number and security code is provided for activation.

Can be used for both LabSolutions Insight and LabSolutions Insight DB/CS

220-91600-52 LCMS-8045/8050/8060/9030 Installation Kit

LCMS-8045/8050/8060/8060NX/9030 Installation Kit. This kit contains 100' of 6mm OD PTFE nitrogen gas tubing, 50' of 1/8" cleaned copper argon gas tubing, 1 Nitrogen regulator, 1 Argon regulator, and fittings allowing connection of the LCMS unit to the gas system.

TIER 4 I&F Tier 4 Installation and Customer Familiarization

1YW 1 YEAR WARRANTY

1 YEAR WARRANTY

220-99215-01 LCMS-101: INTRODUCTION TO LCMS TRIPLE QUAD INSTRUMENTATION

Page 7 of 10 Quote Created On: 8/2/2021



Chief Medical Examiner

Ouote Number: SSI-179472-B3O9 Rev.2

Activation Date: 7/29/2021 Expiration Date: 8/28/2021

This course is designed for those analysts who will be performing routine quantitative analysis and are a novice with triple quad LCMS. Students will learn to operate the LCMS hardware, optimize quantitative methods, and acquire data using LabSolutions software. Data will be processed using LabSolutions software and Insight software. Routine maintenance and troubleshooting will also be discussed.

225-32489-91 LCMS Method Package - Rapid Toxicology Screening System Ver 3

Compatible with LCMS-8040/8045/8050/8060.

Analyzes 235 analytes in one injection.

This system improves the effciency of simultaneous LC/MS/MS analysis methods by allowing the user to start analysis without time-consuming steps such as consideration of separation conditions and MS parameter optimization. Rapid simultaneous analysis methods with analysis times under 15 mins are included for 235 compounds including drugs of abuse, psychoneurotic drugs and sedatives. The system also provides optimized conditions for synchronized survey scans used in screening measurements (conditions adopted for the product ion spectrum as a threshold value for the intensity in MRM).

Consumables NOT INCLUDED: LCMS News 214

Column: 00D-4496-AN Phenomenex Kinetex XB-C18 2.1x100mm, 2,6 um AJ0-8782 Phenomenex Security Guard Ultra C18 for 2.1mm ID 3-pack AJO-9000 Guard cartridge holder

UHPLC with Mobile Phase Monitor, Solvent Selection and Column Selection

228-65076-58 LC-40D X3 UHPLC Pump

The LC-40DX3 pump provides the highest tier of reliable and robust UHPLC performance up to 130 MPa (\sim 19,000 psi). This pumping system incorporates a dual plunger, reciprocating pump for stable solvent delivery across a wide analytical flow rate range. The -40DX3 pump can be configured for HPGE, LPGE, and blending functions for solvent delivery. The -X3 pump is ideal for semi-micro LCMS applications and for analysis using <2 um particle columns.

228-65019-58 DGU-405 5-channel Degasser

A 5-channel degassing unit for the Nexera Series (U)HPLC. Degassing reduces the occurrence of bubbles in the HPLC which can lead to poor chromatographic outcomes. This degasser provides efficient vacuum degassing for four pump lines plus the rinse line for the autosampler.

228-70254-42 Piping Kit B, for High Pressure GE, ID0.1

Kit with stainless steel tubing for connecting two UHPLC pumps to mixer (0.3x600 mm), mixer to injector (0.3x300 mm), and injector to column (0.1x600 mm).

228-70247-41 Nexera Series Wiring Kit, A

Includes one 600 mm FO cable, one 800 mm FO cable and a wiring cover.

228-57647-43 Tool Kit, Common LC-40

Shared tool kit for the i-Series and LC-40. Includes wrenches, seal installer tool, syringes and adapters, rotor replacement tool, and other items for routine maintenance on i-Series and LC-40 Series units.

220-91656-06 SIL-40CX3 with Installation Kit

The SIL-40C X3 provides high speed injections with ultra-low carryover achieved through advanced material technology and rinse chemistries with up to 4 solvents. The standard configuration uses the needle in the flow path design for 0.1 to 50 μ L injection volumes; an optional fixed-loop configuration (5, 10, or 20 μ L) is user-changeable to reduce delay volume. The sample compartment provides temperature control from 4-40 C. An external rinse pump is standard, and provides additional rinsing to the outer surface of the needle. Sample capacity is three racks, for 1.5 (2mL) vials, 1 mL vials, 4 mL vials, 10 mL vials, 1.5 mL microcentrifuge tubes, or 96/384 well plates. Sample capacity is 252 x 1 mL vials, 162 x 1.5 mL vials, 84 x 4 mL vials, or 3 x MTP (MTP 96, DWP 96, or MTP 384). Maximum pressure is 130 MPa (19000 psi).

228-65500-58 SCL-40 System Controller

The SCL-40 system controller is the central communication and control module for the Nexera series. Advanced pressuresensitive color touchscreen allows system control and monitoring. System components connect via fiber optic cables for easy configuration. Internal web server offers convenient control and monitoring of the HPLC system through a web browser.

228-65202-58 CTO-40C Column Oven

Full-sized forced air column oven that provides temperature control from (ambient - 10 C) to 100 C. Can accommodate a manual injector, mixer, and 2 switching valves. For columns up to 300 mm length.

228-65525-58 Mobile Phase Monitor, Controller

Page 8 of 10 Quote Created On: 8/2/2021



Chief Medical Examiner

Quote Number: SSI-179472-B309 Rev.2

Activation Date: 7/29/2021 Expiration Date: 8/28/2021

Controller for Mobile Phase Monitor function. Allows for the amount of mobile phase remaining on the instrument to be determined gravimetrically and will stop the instrument before mobile phase runs out. Compatible with 3rd party instruments via contact closure. One controller can be used with up to 6 bottle holders (12 1L bottles total).

228-65549-58 Mobile Phase Monitor, Large Bottle Holder

Large Bottle Holder for the Mobile Phase Monitor function. Requires a MPM Controller to function. Each Large Bottle Holder can accommodate 1x 2-5 L bottle bottles. 4 Large Bottle Holders can be used in total.

228-45209-41 MiRC Mixer MR20 for pH 1-14

High efficiency 20 uL mixer using micro reactor technology to thoroughly blend solvents in a small volume. This mixer is recommended for UHPLC systems requiring minimal system dispersion without an optical detector, operating at analytical flow rates (~1 mL/min) and LCMS flow rates with solvents from pH 1-14.

228-65016-58 Low Pressure Gradient Kit, LC-40

Low Pressure Gradient Elution (LPGE) valve for the Nexera LC-40 Series (U)HPLC pump. This quaternary valve provides 4-solvent selection and blending for any model of LC-40 pump for accurate and reproducible gradient formation.

228-65625-58 FCV-0607H3 6-position 7-port UHPLC Valve

Quick-exchange UHPLC valve for use with Nexera series. Max pressure = 19000 psi.

Quick-exchange HPLC valve for use with Nexera series. Max pressure = 6300 psi.

220-91057-00 VALCO 7-PORT MANIFOLD, ANALYTICAL

7-port, 6-position manifold for HPLC column switching. Serves as an alternative to a second FCV-14AH or FCV-20AH6 for multicolumn applications. Does not include mounting bracket. Manifold is meant to be held up by the connected tubing.

220-91522-79 IDEX 2/6 15k or 18k Tubing/Fittings Kit

Tubing and fittings kit for a typical 2 position 6 port valve configuration in a CTO20/30 oven.

228-65110-58 Plate Changer

Temperature Controlled robotic unit for loading microtiter plates into the SIL-40C, -40CXR, -40CX3. 14 MTP capacity (96 position, shallow or deep well). Up to 3 plate changers may be multiplexed.

228-71840-41 Recognition Labels for 96 Well Microplates (100 pc. set)

Identification labels for 96 well MTPs. Pack of 100. Used for automatic rack detection in the SIL-40 and Plate Changer.

228-71840-42 Recognition Labels for 96 Well Deep Well Plates (100 pc. set)

Identification labels for 96 deep well MTPs. Pack of 100. Used for automatic rack detection in the SIL-40 and Plate Changer.

228-71766-41 Plate Changer Coupling Kit Second Expansion Kit

Optional kit to add second Plate Changer to SIL-40 system. Requires additional Plate Changer, max. capacity = 30 plates.

228-65526-58 Mobile Phase Monitor, Bottle Holder

Bottle Holder for the Mobile Phase Monitor function. Requires a MPM Controller to function. Each Bottle Holder can accommodate 2x1L bottles. 6 Bottle Holders can be used with a single controller (12 bottles total).

220-91494-06 HPLC Startup Kit w/o Res Tray #2 5-GAL Poly

Complete installation kit for HPLC that includes a set of 5 1-L bottles with 3-hole caps, PEEK tubing and fittings kit, and a 5-gallon (20 L) PE waste can with polypropylene quick-disconnect manifold fittings.

228-65508-58 Reservoir Tray, Nexera series

This reservoir tray is used to hold and organize mobile phase bottles for the Nexera Series (U)HPLC. It has convenient slots that can accommodate the Mobile Phase Monitor Controller and up to 3 standard Bottle Holders (or 2 Large Bottle Holders) securely.

220-91412-00 4L Bottle Cap Assembly

For standard 4L solvent bottles and 1L HDPE plastic bottles (220-91413-03) with GL-38 threads. Includes 1 solid plug and 1 filter plug with stainless steel frit.

TIER 2 I&F Tier 2 Installation and Customer Familiarization

Page 9 of 10 Quote Created On: 8/2/2021



Chief Medical Examiner

Quote Number: SSI-179472-B3Q9 Rev.2

Activation Date: 7/29/2021 Expiration Date: 8/28/2021

Tier 2 Installation and Customer Familiarization.

1YW 1 YEAR WARRANTY

1 YEAR WARRANTY

220-91530-96 Vials, LC, Teflon/Silicone Mat for Round Well MTP, Pre-slit, 12/pk.

Silicone mat with sprayed on Teflon barrier coating. Pre-slit wells allow easy needle penetration and will reseal to protect labile samples.

220-91530-12 Vials, LC, 96-pos Shallow Well MTP. 350 uL, Round Well, V Bottom, 12/pk.

Polypropylene 96-well MTP. Shallow well, conical bottom, approx. 350 uL volume. Pre-slit Teflon/silcone mat 220-91530-96 is available to reseal wells and protect labile samples.

220-99213-70 HPLC-101: INTRODUCTION TO HPLC MODULAR INSTRUMENTATION - LC-40

This course consists of classroom and laboratory activities.

Duration: 4 days

Items needed: Everything needed is provided in the class. A personal laptop is recommended.

This course covers the skills required by an analyst to successfully analyze unknown samples using a modular Shimadzu LC-40 system with LabSolutions software. Participants will learn to operate the HPLC hardware, create methods, acquire and process data, and calibrate methods for quantitative analysis. Instrument maintenance and troubleshooting is also covered.

To register: create an account at https://shimadzu.geniussis.com/PublicStudentSignUp.aspx. Once logged in, choose "Register for Course" from the left navigation > click "Register" on your desired course > click "Proceed to Checkout" and follow the checkout instructions to "Submit". You will be instantly enrolled and Customer Service may contact you as follow-up based on the payment method chosen.

Nitrogen Generator and Generator Service

220-91491-65 LNI Swissgas Nitrogen and Air Generator- NGA Castore XL iQ 20.40

LNI Swissgas Nitrogen and Air Generator- NGA Castore XL iQ 20.40, Nitrogen and air gas generator with integrated compressor capable of producing 20L/min of LCMS grade Nitrogen at 115psi and 40 L/min of purified air. Configuration includes installation kit and 1st year annual filter kit.

220-91491-69 LNI Swissgas Onsite Installation, startup, and commissioning

LNI Swissgas Onsite Installation, Startup, and Commissioning. Onsite installation covers all parts included in the installation kit and is performed by a LNI Swissgas service engineer. Installation kit includes 2 quick fittings (Male 1/4" BSPP for 6mm tube), 2 quick fittings (Male 1/4" BSPP for 10mm tube), 2 quick fittings (Male 1/4" BSPP for 1/4" tube), 2 swagelock fitting (Male 1.4" BSPP for 1/4" tube), 2 Conversion fittings (Female 1/4" BSPP to quick fitting for 10mm tube), 5m 1/4" PTFE Tube, 5m PTFE 6mm tube, and 5m PTFE 10mm tube

220-99999-C4 Extended Warranty Service Plan (Nitrogen Generator)

Comprehensive service plan that extends the product warranty from 15 months to 36 months and includes all PMs performed by a factory certified engineer and any repairs (parts, labor and travel included) during the same period.


Page 10 of 10 Quote Created On: 8/2/2021



Liquid Chromatograph Mass Spectrometer

LCMS-8050





Speed and



Sensitivity Beyond Comparison

Continuing the evolution of Shimadzu's UF technology, Shimadzu introduces the LCMS-8050 triple quadrupole mass spectrometer, offering unparalleled measurement speeds and high-sensitivity performance.

> High-sensitivity quantitation delivered at high speed Multi-component analysis performed more rapidly Simultaneous qualitative and quantitative analyses

The high performance of the LCMS-8050 defies expectations, redefining high-sensitivity, high-speed analysis.



Experience a New Realm of High-Sensitivity & High-Speed Performance

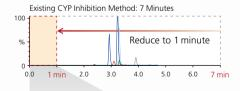


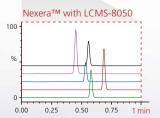
UFswitching™

■ High-Sensitivity & High-Speed Positive/Negative Ionization Switching in 5 msec

A Case Study Using High-Speed Positive/Negative Ionization Switching

High-speed polarity switching has a high impact on LC-MS/MS method design and capability by optimizing the signal response for each target compound resulting in a single injection analysis cycle, faster rates of sample throughput and a greater number of target compounds in a single method.





High-speed polarity switching pushes the boundaries further;

- Supports high data sampling rates delivering over 20 points across a UHPLC peak
- Improves reproducibility even at the lowest calibration level
- Enhanced dynamic range compared to other triple quadrupoles

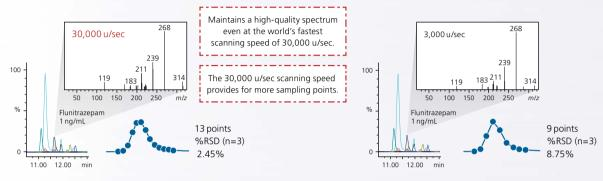
	Polarity	Legacy HPLC Method 7 min			Nexera with LCMS-8050 1 min		
Compound		Dynamic range (nmol/L)	Points/ peak	%RSD 0.6 nmol/L (n=4)	Dynamic range (nmol/L)	Points/ peak	%RSD 0.6 nmol/L (n=4)
Resorufin	+	0.6-300	19	4.66	0.6-1000	21	4.30
1'-Hydroxy Bufuralol	+	0.6-300	21	2.39	0.6-1000	24	1.82
(+/-)-4'-Hydroxy Mephenytoin	+	0.6-300	20	2.75	0.6-1000	23	2.18
Oxidized Nifedipine	+	0.6-300	19	5.58	0.6-1000	23	5.07
Hydroxy Tolbutamide	_	0.6-300	20	5.68	0.6-1000	23	2.96

UFscanning™

■ High-Sensitivity & High-Speed Scanning at 30,000 u/sec

Simultaneous Quantitative and Qualitative Analysis Simultaneous High-Speed Screening of 12 Toxicological Drugs

The LCMS-8050 is capable of simultaneously obtaining both qualitative and quantitative information in a single analysis. Acquisition occurs so rapidly that MS/MS scans and MRM measurements can be performed concurrently while maintaining quantitative accuracy. MS/MS scans are usable and reliable because even at 30,000 u/sec, Shimadzu uses a 0.1 u scan step.



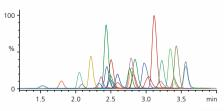
MRM Triggered Product Ion Scanning of a Mixture of 12 Benzodiazepines (1 ng/mL each)

UF-MRM™

■ High-Sensitivity & High-Speed MRM at 555 MRM/sec

Detect Target Compounds at Trace-Level Concentrations Simultaneous Analysis of 29 Pesticides for Water Quality Analysis

The LCMS-8050 is capable of simultaneously acquiring 555 MRM transitions per second without sacrificing accuracy and precision. A high sampling rate delivers precise and accurate quantitation for quantitation ions, reference ions, and internal standard ions even in chromatographic regions with unresolved peaks. The high sensitivity of the LCMS-8050 allows for trace-level analysis, such as pesticides in drinking water, without the need for sample pre-concentration. This high sensitivity is maintained even when monitoring large panels of target compounds.



MRM Chromatogram of 29 Pesticides for Water Quality Analysis (100 pg/mL each)

LCMS-8050 has achieved LOQs that fulfill the 1/100 target value without sample pre-concentration.

No.	Compound	LOQ pg/mL	1/100 of target pg/mL*	No.	Compound	LOQ pg/mL	1/100 of target pg/mL*
1	Thiuram	2.0	200	16	MPP oxon sulfoxide	4.2	10
2	Bentazone	3.9	2000	17	MPP oxon sulfone	5.7	10
3	Carbofuran	1.6	50	18	Dymron	0.65	8000
4	2,4-D	46.7	300	19	Methomyl	2.3	300
5	Triclopyr	45.3	60	20	Probenazole	5.2	500
6	Iprodione	1.7	3000	21	Diuron (DCMU)	0.7	200
7	Asulam	2.3	2000	22	Bensulfuron-methyl	4.4	4000
8	Bensulide	4.8	1000	23	Tricyclazole	2.7	800
9	Mecoprop (MCPP)	6.1	50	24	Azoxystrobin	2.7	5000
10	Carbaryl (NAC)	2.3	500	25	Halosulfuron-methyl	0.52	3000
11	Carpropamid	1.3	400	26	Flazasulfuron	0.47	300
12	Fenthion (MPP)	3.1	10	27	Thiodicarb	3.4	800
13	MPP sulfoxide	1.7	10	28	Siduron	0.82	3000
14	MPP sulfone	5.1	10	29	Fipronil	4.7	5
15	MPP oxon	4.9	10				

*Note: Official analytical methods require detection to 1/100th of regulatory targets.

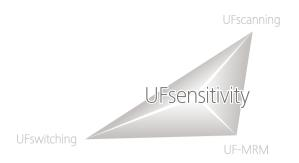


UFsensitivity

High Sensitivity for Trace Quantitative Analysis

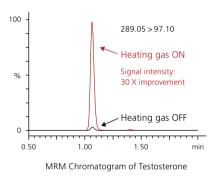
Scientists who demand trace-level quantitation will benefit from a newly designed heated ESI probe and a new high-efficiency CID cell, the UFsweeper™ III.

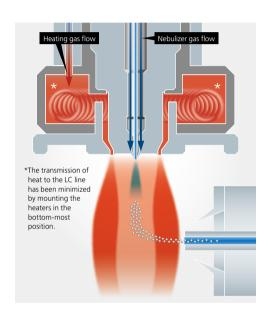
These technological improvements combined with Shimadzu's patented ion optics system deliver robust high-sensitivity performance.



■ Heated ESI Probe

In order to improve desolvation efficiency, the newly developed heated ESI probe combines a high-temperature gas with the nebulizer spray, assisting in the desolvation of large droplets and facilitating ionization. This development allows for high-sensitivity analysis of a wide range of target compounds.

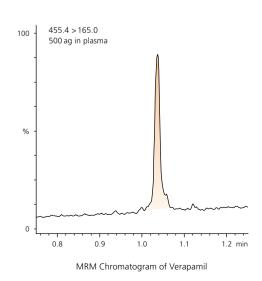




■ Excellent Reproducibility Even at Attogram (ag) Levels

Both sensitivity and reproducibility are essential when establishing low limits of quantitation. High-precision quantitative results obtained with the LCMS-8050 in the analysis of Verapamil in blood plasma at levels between 500 ag and 50 pg are shown below. Excellent reproducibility with a % RSD of 2.77 % was obtained when analyzing just 500 ag of Verapamil. The LCMS-8050 demonstrates optimal performance for quantitative analysis of even trace components of a complex matrix.

Concentration actual ng/mL	Calculated concentration ng/mL	% RSD (n = 6)	Accuracy (%) (n = 6)
0.000500	0.000501	2.77	100.2
0.00500	0.00496	3.98	99.2
0.0500	0.0506	1.21	101.2
0.500	0.493	1.31	98.6
5.00	4.89	1.81	97.8
50.0	51.6	0.65	103.2






UFswitching

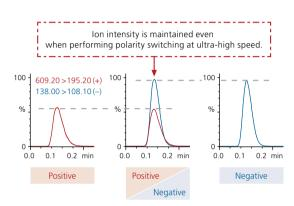
Polarity Switching Technology with No Compromise in Quality or Sensitivity

Ultra-high speed positive/negative ionization switching technology [UFswitching] maintains constant data quality and sensitivity with no loss of quantitative accuracy. Laboratories can now use a single method for both positive and negative ions, increasing sample throughput and saving method development time.



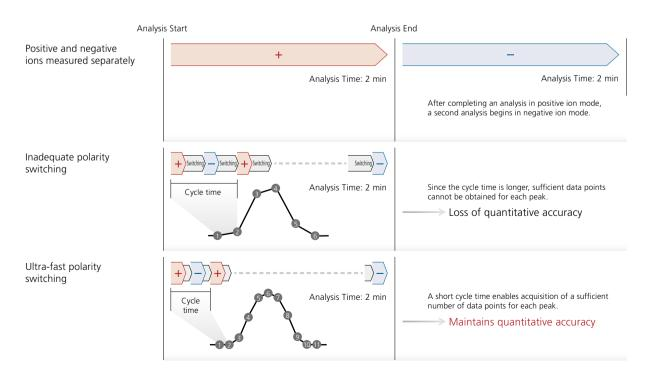
Only 5 msec to Achieve Stable Quantitative Accuracy with Positive/Negative Ionization Switching

The LCMS-8050 uses unique high-voltage power supply technology to achieve an ultra-high-speed positive/negative ionization switching time of just 5 msec. The LCMS-8050 is also the only instrument of its type to maintain ion intensity even when performing polarity switching at ultra-high speed, yielding consistent, reproducible data. Excellent quantitative results can be obtained from UHPLC peaks no more than 2-3 seconds wide, even when multiple components are eluted simultaneously.



Comparison of measurement using the ultra-fast polarity switching (5 msec) and individual measurement of positive and negative ions.

Outstanding Throughput and Quantitative Accuracy

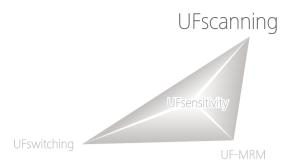




UFscanning

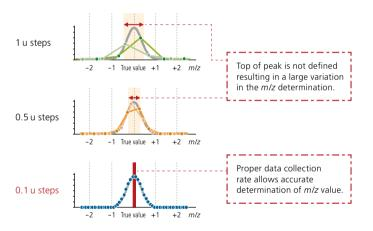
Simultaneous, Highly Reliable Quantitative and Qualitative Analysis

With the development of a unique approach to ultra-high-speed scan technology [UFscanning], the LCMS-8050 maintains spectrum quality and ion intensity at any scan speed. Perform quantitative and qualitative analysis simultaneously with a maximum high-speed scan rate of 30,000 u/sec.

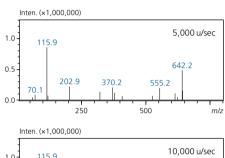


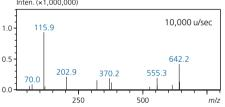
Maintain Sensitivity and Mass Accuracy Even at 30,000 u/sec

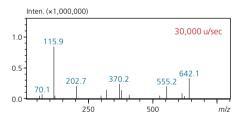
Greater ion transmission at any scan speed has been achieved by precisely controlling the voltage applied to the quadrupoles across the mass scale. As Shimadzu quadrupole technology using a data collection interval of 0.1 u high quality mass spectra are acquired without loss of sensitivity or mass accuracy.



Variation in m/z Caused by Different Sampling Intervals for Spectral Data







Bradykinin (MW 756.4) Product Ion Scan Spectrum Precursor Ion *m/z* 379.4

■ Efficient Qualitative Analysis Using Synchronized Survey Scan[™]

The Synchronized Survey Scan (SSS) function allows MRM acquisition to be combined with other scan modes including library searchable spectra using a MRM triggered product ion scan.

One thousand events can be registered within a single method supporting the analysis of large panels of target compounds with high data quality and greater information.




An Example Method for Performing an MRM-Triggered Product Ion Scan

UF Technologies Combine Sensitivity and High Speed

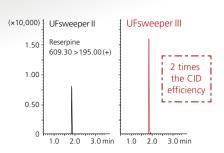
The LCMS-8050 combines the following technologies to ensure highly sensitive, high-speed performance:

[UFsensitivity] achieves high-sensitivity performance utilizing a new heated ESI probe and new UFsweeper III collision cell.
[UFswitching] high-speed positive/negative ionization switching and high-speed MRM [UF-MRM] maintain data quality and sensitivity.
[UFscanning] high-speed scan rate obtains high-quality mass spectra, even during high-speed analysis.



■ UFsweeper III Collision Cell NEW

A high-sensitivity, high-speed collision cell, the proprietary UFsweeper III accelerates ions out of the collision cell without loss of momentum. Achieving fast sweeping on successive scans, it offers twice the CID efficiency of UFsweeper II, maintains signal intensity, and suppresses crosstalk, even for high-speed or simultaneous multi-component analysis.



UFscanning UFsensitivity UFswitching

UF-MRM

UFsweeper III high-speed ion transport technology minimizes ion loss even at a dwell time of 0.8 msec. High-speed MRM transitions up to 555 MRMs/sec accelerate laboratory throughput for simultaneous multi-component analyses.

■ Quadrupole Rod

A high-performance hyperbolic mass filter with a proven track record in LC/MS, it maintains high ion transmittance and high sensitivity, even at a high-speed scanning rate of 30,000 u/sec.

■ Ultrafast Response Detector The ultrafast high-voltage power supply allow

The ultrafast high-voltage power supply allows high-speed positive/negative ion mode switching of the detector voltage.

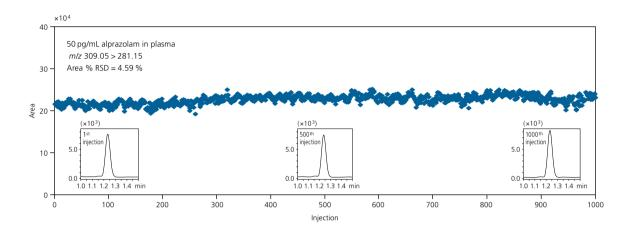
■ UF-Lens[™]

Combines two multi-pole RF ion guides to achieve efficient ion transport and high sensitivity.

Engineered for Robustness and Easy Operation/Maintenance

■ Maintains High Sensitivity Even During Successive Demanding Analyses

In addition to speed and sensitivity, Shimadzu designed the LCMS-8050 for robustness to meet the most demanding laboratory requirements and most difficult matrices. The figure below plots the area results from 1000 consecutive analyses of a deproteinized blood plasma sample spiked with alprazolam. The LCMS-8050 achieves excellent reproducibility with a 4.59 % RSD for the area results over the 1000 analyses.



■ Easy System Maintenance Reduces Downtime

As with Shimadzu's other triple quad systems, maintaining the LCMS-8050 is simple. Replacing the desolvation line (DL) and ESI capillary is quick and easy. Additionally, the design allows users to replace the DL without breaking vacuum, providing greater uptime and usability.

Steps for DL Replacement



Steps for ESI Capillary Replacement



■ Newly Designed Ionization Unit

Designed without cables or tubes, removing the new ionization unit is simple: release a one-touch lever to open the unit and lift it out. In addition, no tools are needed to detach the needles fitted in APCI and DUIS units, allowing for easy maintenance.



ESI-8050 (standard)



APCI-8050 (optional)



DUIS[™]-8050 (optional)

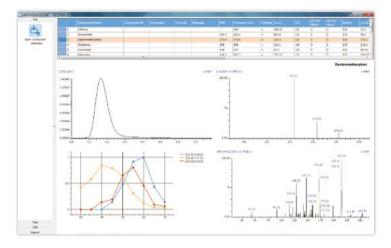


Smart Software for Anyone Doing LC-MS/MS LabSolutions Connect™

LabSolutions Connect is the smart way to work for all routine laboratories. Simplifying workflows to run samples on the LC-MS/MS with tools to help MRM optimization.

■ Get Better Results

Laboratories with the need for expanding target compound panels or building up new methods also need to consider how to get the highest sensitivity without manual compound optimization. The automated MRM optimization tool, which is part of the LabSolutions Connect platform, delivers MRM transitions for quantitation and for MRM Spectrum for library searchable identification.



MRM Data Review

A simple graphical interface showing the collision energy profiles for multiple product ions

■ Tablet-like UI for Sample Analysis

In routine laboratories, the sample to result cycle time defines efficiency and productivity. To help reduce the sample to result cycle time and open LC-MS/MS technology to everyone the user experience has been redefined making running samples easy. LabSolutions Connect is designed with an intuitive layout to show the sample list as a simple table and the position of the sample in the autosampler tray.



Designed for Everyone in The Lab

By redesigning the user experience, analytical scientists across multiple disciplines can run sample lists, check the sample vials are in the right position and see the status of the instrument in one smart layout.

Its simple, intuitive and streamlines workflows in any laboratory environment.

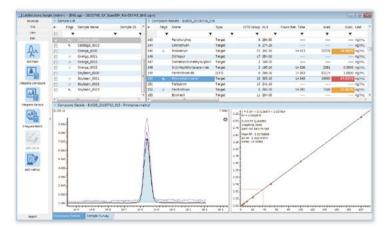
LabSolutions Insight™ Rethinking Quantitative Data Review

LabSolutions Insight has powerful data mining and analytics capabilities for reviewing LC-MS/MS results. It is designed to support review-by-exception enabling quality rules to identify exceptions quickly. LabSolutions Insight now has the added capability to work seamlessly with the LabSolutions DB/CS environment and audited regulatory

requirements, it also has the flexibility to adapt to different reporting workflows with multiple results files. The new Insight software also supports library identification by either full scan or MRM spectrum mode helping to provide tools for both quantitation and identification in one workspace.

■ Brings A New Way to Review Actionable Data

LabSolutions Insight enables quantitative data to be reviewed in different ways, each connected workspace environment helps to check peak integration, find outliers, show chart trends and calibration curve data. Visualizing data, finding specific information, sorting actionable data is made easy by applying filters to each field in the table.



LabSolutions Insight

Finds actionable data faster.

LabSolutions Insight has a panel of quality rules that can be set-up to find outliers at the touch of a single click. Outliers are color coded and can be easily visualized, sorted and reported.

Survey Panel View to Quickly Review Actionable Data

Checking and reviewing individual data files can have a marked impact on laboratory productivity. Survey mode helps to change productivity by simply visualizing positive samples, outliers or simply to check data quality. As Insight uses dock-able pane technology, the survey mode screen can be shared on multiple monitors helping to improve productivity and data quality review for large panels of target compounds.



Sample Survey View

Color-coded flags 0.000001 mg/L 0.00001 mg/L

Color Coded Review

By supporting a range of quality rules, samples can be flagged if the concentration is considered cautionary or as a warning. But the possibilities can be focused to specific needs highlighting retention time variation, ion ratio tolerance outside a set range, calibration curve regression outside an expected range. The list of quality rules helps to find actionable data quickly.

Compound Identification LabSolutions Insight Library Screening

LabSolutions Insight offers MS/MS library search capabilities. Instrument parameters and MS/MS library spectra are available to deliver faster data acquisition, higher data quality, and enhanced identification. Shimadzu's LabSolutions Insight software offers easy viewing of the compounds of interest, including structural information, retention time and library similarity score. LabSolutions also

enables you to produce high-quality results without the need to define a threshold value to trigger a spectrum, decreasing the chance of false negative reporting. This feature, MRM Spectrum Mode, acquires all compound fragments of interest in MRM mode and can be used to create accurate spectra from even trace concentrations.



Example of the screening of veterinary drugs using MRM spectrum mode

In MRM Spectrum Mode, known compound fragments are selectively acquired using multiple MRM channels, enhancing signal for low abundance analytes. Shimadzu's ultra-fast quadrupole technology makes this a practical approach for large panels of analytes.

■ LC/MS/MS Method Packages and MRM Libraries

Shimadzu offers a wide variety of method packages containing LC separation conditions and a number of predetermined MRM conditions. Laboratories can bypass time-consuming method development steps and realize results sooner.



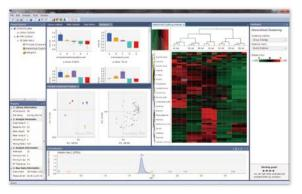
	Description	Flyer code	Description	Flyer code
	Residual Pesticides	C146-E348	Cell Culture Profiling	C146-E279
	Veterinary Drugs	C146-E161	D/L Amino Acids	C146-E336
	Water Quality Analysis	C146-E180	Short Chain Fatty Acids	C146-E355
Method Packages	Rapid Toxicology Screening	C146-E224	Mycotoxins	C146-E351
	Primary Metabolites	C146-E227	Aminoglycoside Antibiotics	C146-E352
	Lipid Mediators	C146-E381	Restricted Chemicals in Textiles	C146-E382
MRM Libraries	Metabolic Enzymes in Yeast	C146-E275	Phospholipid Profiling	C146-E314

Note: Check your local sales office to learn which packages are compatible with each LCMS model.

■ Traverse MS[™]

Multivariate Analysis Software

Traverse MS data analysis software enables mutivariate analysis of high complexity data in the field of metabolomics. Both Shimadzu GCMS and LCMS MRM data can be analyzed to align, identify, and quantitate component peaks. Large sample sets can be displayed graphically, statistical analysis can be performed, and metabolite pathways can be mapped.



* Traverse MS is provided by Reifycs Inc.

Nexera UHPIC

Our unique approach to delivering high-quality, high-speed LC/MS/MS analysis is combining the Nexera UHPLC and LCMS-8050 as a seamlessly integrated system.



Key elements of Nexera and LCMS-8050 performance to maximize your productivity

Nexera

- The fastest gradient cycle and sample injection time
- Eliminates carryover even with high-sensitivity LC/MS/MS
- Solvent blending, and sample handling are possible

LCMS-8050

- 0.8 msec dwell time and 1 msec pause time
- 5 msec polarity switching speed
- No signal loss even at lower dwell time by UFsweeper technology



Nexera UC On-line SFE-SFC-MS System

This revolutionary system combines on-line SFE and SFC in a single flow path. Target compounds are extracted from solid samples and then automatically transferred to SFC/MS so that no human intervention is required. The Nexera UC on-line SFE-SFC system reduces the time for pretreatment of samples and acquires highly accurate data.



UFsensitivity, UFswitching, UFscanning, UF-MRM, UFsweeper, Synchronized Survey Scan, Qarray, UF-Lens, DUIS, LabSolutions Connect, LabSolutions Insight, GCMS, LCMS and Nexera are trademarks of Shimadzu Corporation. Traverse MS is a trademark of Reifycs Inc.



Shimadzu Corporation www.shimadzu.com/an/

For Research Use Only. Not for use in diagnostic procedures.
This publication may contain references to products that are not available in your country. Please contact us to check the availability of these

Inis publication may contain references to products that are not available in your country. Hease contact us to check the availability of these products in your country.

Company names, products/service names and logos used in this publication are trademarks and trade names of Shimadzu Corporation, its subsidiaries or its affiliates, whether or not they are used with trademark symbol "TM" or "®".

Third-party trademarks and trade names may be used in this publication to refer to either the entities or their products/services, whether or not they are used with trademark symbol "TM" or "®".

Shimadzu disclaims any proprietary interest in trademarks and trade names other than its own.

The contents of this publication are provided to you "as is" without warranty of any kind, and are subject to change without notice. Shimadzu does not assume any responsibility or liability for any damage, whether direct or indirect, relating to the use of this publication.



Specification Sheet

Liquid Chromatograph Mass Spectrometer

LCMS-8050

Triple Quadrupole Mass Spectrometry is the method of choice for definitive identification and reproducible quantification of trace-level analytes in complex samples for a variety of applications including clinical research, forensic toxicology, pharmacokinetics, environmental analysis, and food and beverage testing. Combined with the chromatographic resolving power of our world-leading UHPLC systems, and maintaining Shimadzu's proprietary ultrafast technologies (UF Technologies), which include high-speed MRM transitions, MS/MS acquisition, and ultra-high speed polarity switching, the LCMS-8050 can dramatically improve analytical throughput with ultra-high-speed performance. In addition, the newly designed ion source and collision cell, Heated-ESI and UFsweeper™ III collision cell technology, yield higher sensitivity and expand the potential range of LC/MS/MS applications.



Instrument

Mass range m/z 2 to 2,000 Sensitivity ESI positive: 1 pg reserpine, S/N > 500,000:1 (RMS) ESI negative: 1 pg chloramphenicol, S/N > 500,000:1	
1 pg reserpine, S/N > 500,000:1 (RMS) ESI negative:	
Resolution R < 0.7 u FWHM and adjustable to 0.	5 u
Mass stability 0.05 u / 24 hr	
Mass accuracy 0.1 u	
Cross-talk < 0.0005 %	
Minimum pause time 1 msec	
Minimum dwell time 0.8 msec	
Scan speed Max 30,000 u/sec (in all modes of scar (0.1 u step: 300,000 data points/sec)	nning)
Polarity switching time 5 msec	
Interface ESI (Standard), Micro-ESI (Optional), APCI (Optional), DUIS™ (Optional)	
Applicable LC flow rate ESI 1 µL/min to 2 mL/min	
MRM transition speed Max 555 channels/sec	
ESI desolvation temperature More than 650 °C	
APCI desolvation temperature More than 500 °C	

Analysis mode	Q1 Scan/SIM Q3 Scan/SIM MRM Precursor ion scan Product ion scan Neutral loss scan
	Synchronized Survey Scan™

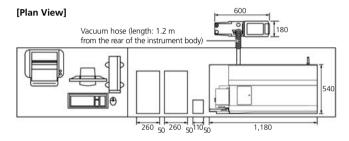
Mass Analyzers and Detector

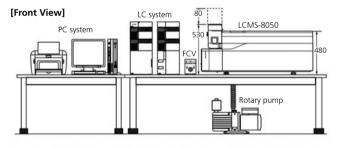
Mass analyzers	Q1 & Q3 are molybdenum hyperbolic mass filters with pre-rods; Q1 includes post-rods		
Collision cell	Tapered multipole type ultra-high-speed collision cell (UFsweeper III collision cell)		
Detector	Secondary electron multiplier with off-axis conversion dynode		
Ion optics	Q-array focus optics operating in Field-Flow mode, multipole transfer optics		
Digital detection system	Operates in pulse counting mode for fastest operation		
Detection mode	Ultra-fast positive/negative ion switching		
Dynamic range	7 orders		
Vacuum system	Rotary pump: 1 unit Vacuum pumping speed: 28 m³/hr Triple-inlet turbo molecular pump: 1 unit 40 L/sec, 260 L/sec, 210 L/sec		

Software

Workstation	LabSolutions™ LCMS, LabSolutions Insight™ (Optional)	
Instrument control	Prominence [™] and Nexera [™] series	
MS acquisition mode	Scan (Max. 1,000 events), SIM (Max. 1,000 events × 32 channels)	
MS/MS acquisition mode	MRM (Max. 1,000 events × 32 channels) Product ion scan Precursor ion scan Neutral loss scan Synchronized Survey Scan	
Auto-tuning	Possible to optimize sensitivity, resolution, and mass calibration in both positive and negative ionization mode	

Installation Example





Units: mm

Installation Conditions

Temperature	18 to 28 °C			
Humidity	20 to 70	20 to 70 % (Non-condensing)		
Size	1,180 mi	m (W) × 540 mm (D) × 610 mm (H)		
Weight	140 kg			
Power supply	MS unit:	AC 230 V 15 A (50/60 Hz) Single-phase		
Gas requirements	Nitrogen	gas: Maximum 24.4 L/min, Purity greater than 97 %		
	Argon:	Purity greater than 99.99% as CID gas		
	Dry air:	Maximum 20 L/min, oil/water-free		
	Total nitr	ogen plus air: 25L/min maximum		

The above are not standard installation specification. All LCMS-8050 instruments will be installed and tested in accordance with standard performance tests as detailed in the Shimadzu document ZEAH-0467, Shimadzu High-Performance Liquid Chromatograph Mass Spectrometer LCMS-8050 Installation Standard.

LCMS, UFsweeper, DUIS, Synchronized Survey Scan, LabSolutions, LabSolutions Insight, Prominence and Nexera are trademarks of Shimadzu Corporation.



Shimadzu Corporation www.shimadzu.com/an/

For Research Use Only. Not for use in diagnostic procedures.

This publication may contain references to products that are not available in your country. Please contact us to check the availability of these

Inis publication may contain references to products that are not available in your country. Please contact us to check the availability of these products in your country.

Company names, products/service names and logos used in this publication are trademarks and trade names of Shimadzu Corporation, its subsidiaries or its affiliates, whether or not they are used with trademark symbol "TM" or "®".

Third-party trademarks and trade names may be used in this publication to refer to either the entities or their products/services, whether or not they are used with trademark symbol "TM" or "®".

Shimadzu disclaims any proprietary interest in trademarks and trade names other than its own.

Shimadzu does not assume any responsibility or liability for any damage, whether direct or indirect, relating to the use of this publication.



Multi-analyte Quantitation Software

LabSolutions Insight



LabSolutions Insight for Efficient Multi-analyte Data Confirmation and Review

■ Multi-analyte Data Review

With LabSolutions Insight software, quantitative results for a complete series of data files can be displayed side-by-side for comparison and QC review. All of the chromatograms for a selected target compound can be displayed simultaneously, making it easy to review the detected peaks and confirm the quantitative results. Color-coded QA/QC flags quickly identify any outliers that require further examination. Results can be displayed in a variety of ways, allowing users to select the view that is best suited for their workflow, and when necessary, peaks can be re-integrated and re-quantified directly from LabSolutions Insight.



Using the LabSolutions Insight with a GC/MS Database and LC/MS/MS Method Package

When used in conjunction with one of Shimadzu's application-specific GC/MS Databases and LC/MS/MS Method Packages, LabSolutions Insight allows users to process data files, and perform QA/QC data review for all samples in one easy, seamless workflow.



[GC/MS]



Smart Pesticides Database



[LC/MS

- Method Package Residual Agrochemicals
- Method Package Veterinary Drugs

Environmental Pollutant Analysis

[GC/MS]

- Environmental Quick-DB
- Smart Environmental Database



[LC/MS]

Method Package Water Safety

Metabolic Component Analysis

[GC/MS]

Smart Metabolites Database



[LC/MS]

- Method Package Primary Metabolites
- Method Package Lipid Mediators
- MRM Library Metabolic enzymes in yeast

Forensic Toxicological Analysis

[GC/MS]

Smart Forensic Database



[LC/MS]

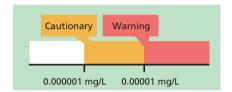
- Method Package rapid Toxicology
 Screening
- Method Package Forensic Toxicology

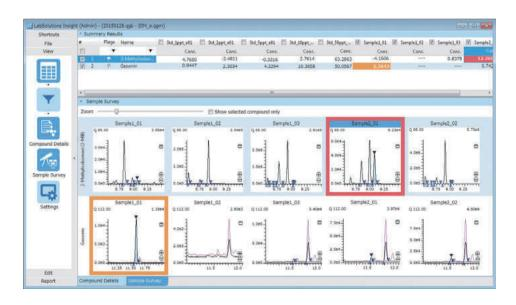
■ Color-coded QA/QC Flags

In LabSolutions Insight, quantitative results can be compared to established criteria, and any outliers are color-coded for easy identification and further review. Five color-coded criteria levels can be defined, making it easy to determine which data points are outliers, and which specific QC criteria were not met. Any changes made to calibration curves or manual peak integration are immediately reflected in the color-coded flags.

• Example of Using Flags for Quantitative Review


The example below illustrates how an orange flag was set to identify moldy odor compound concentrations that exceeded a defined cautionary limit of 1.0 ppt (part-per-trillion), and a red flag was used as a warning to identify those which had exceeded 10 ppt. In the figure below, quantitative results are tabulated at the top of the screen, while the bottom of the screen simultaneously displays peak identification and integration. Both views include the color-coded flags.





■ Refined Report Output

Data reports can be customized for specific user requirements. All compounds can be included, or a summary report can be created of just the compound that failed to pass the defined QA/QC parameters. The tabulated report can include calculated concentrations, ion ratios, and chromatograms for all sample data files. Quantitative information (such as peak areas or area ratios) can also be output as CSV files for use in multivariate analysis.

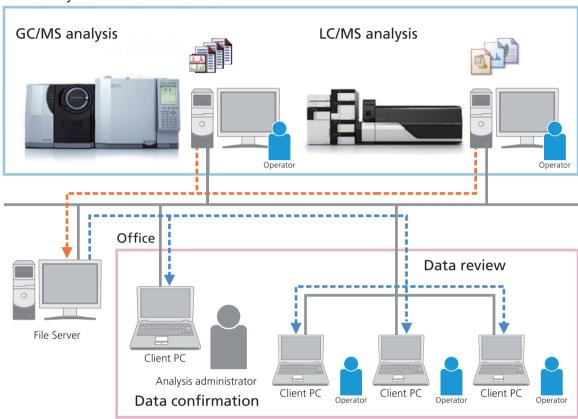


Data reports of phthalate ester analysis in electric instruments

System Configurations Using Multiple Client Computers

Additional licenses of LabSolutions Insight allow review and confirmation of multiple analytes on client computers via a LAN. Even when multiple instruments are used, analysis administrator can review data obtained from each instrument on a client computer. It can relieve instrument computers from analysis by running post-acquisition analysis in office and improve operation efficiency. Additional licenses are installed as needed so the system can be easily expanded at low cost in the future.

Laboratory



File management on a file server is recommended for systems with more than 5 users.

Applicable Models

GCMS-QP series and GCMS-TQ series models LCMS-8030,LCMS-8040,LCMS-8050,LCMS-8060

Operating Environment

OS: Microsoft® Windows® 7 Professional


Workstation software: GCMSsolution Ver. 4.30 or later LabSolutions LCMS Ver. 5.80 or later






Ultra High Performance Liquid Chromatograph

Nexera series





EXPERIENCE NEW BENCHMARKS

- A New Benchmark of Intelligence
- A New Benchmark of Efficiency
- A New Benchmark of Design

Shimadzu has long been advancing the analytical performance of HPLC systems. At the same time, we recognize that overall efficiency depends not only on the performance of one instrument, but on the management of all devices within a lab. This realization leads us to now, a time in which AI capabilities have been incorporated to allow devices to detect and resolve issues automatically. In addition, lab management has been integrated using the Internet of Things (IoT) and device networking, making it simple to review the status of instruments and optimize resource allocation.

Building upon 40 years of experience in LC technology, the Nexera series is a family of HPLC systems that marries these AI and IoT enhancements to set new industry standards in terms of intelligence, efficiency, and design.

Nexera[™] series

Key Features

UV-VIS Absorbance Detector SPD-40 / SPD-40V and Photodiode Array Detector SPD-M40

- Temperature control improves performance stability. P13
- · Analytical data is linked to information about consumables to ensure traceability.

Solvent Delivery Unit LC-40 Series

- · Auto-diagnostics to detect problems during analysis, and an auto-recovery function.
- Reduces space requirements with a dual solvent delivery system. P12

Autosampler SIL-40 Series / PLATE CHANGER

- The injection speed is twice as fast as previous models, shortening multi-analyte processing times.
- Can perform continuous analysis on up to 44 microtiter plates. P11
- High reproducibility and ultra-low carryover for micro-volume injections. P13
- Automated sample preparation functions such as diluting samples, adding internal standards, and performing derivatization reactions, reduce labor.







Fully Unattended Operation from Startup to Shutdown

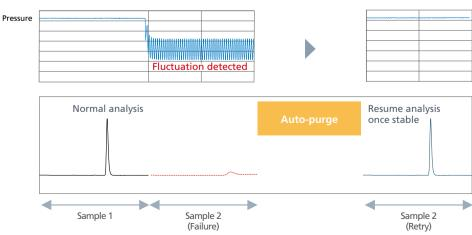
Nexera can be set to start up at a specified time, so that it can complete auto-purge, equilibration and baseline checks in advance, and be ready for analysis as soon as you arrive at the lab. Moreover, the system can be set up in advance to run without user intervention all the way from startup through analysis to shutdown.

You can view the status and predicted analysis completion time for multiple systems from any location via a smart device. None of these features requires any special software.

Auto-Diagnostics and Recovery

In rare cases, air bubbles can form in the mobile phase and cause problems if inhaled into the pump. Nexera has the ability to monitor baseline changes and pressure fluctuations to check for abnormalities.

When it detects an unusual fluctuation, it can automatically pause the analysis, purge the flow path, and restart analysis once it has confirmed recovery to normal pressure. (Pat. Pending)





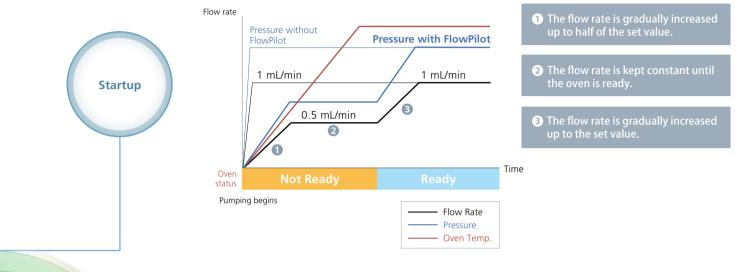
Auto-Diagnostics

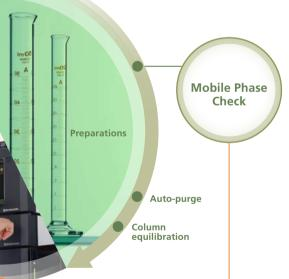
Analysis begins

FlowPilot Protects Columns

HPLC columns can be damaged by sudden pump starts and stops or extreme gradient changes. The Nexera automatically uses FlowPilot (Smart Flow Control) to increase the flow rate gradually to the set point. There is no need to create startup protocols for each analysis.

(Pat. Pending)






Mobile Phase Levels Measured in Real Time

Reservoir tray weight sensors (optional) can be used to monitor the volume of mobile phase or autosampler rinse solution in up to twelve containers. The containers can also be checked remotely from a smart device.

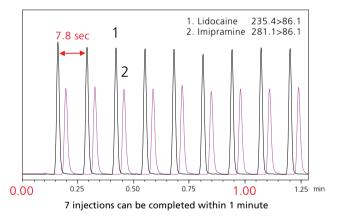
You will no longer need to worry about running out of mobile phase mid-analysis, because the device will notify you before starting the run if the volume remaining is too low. (Pat. Pending)



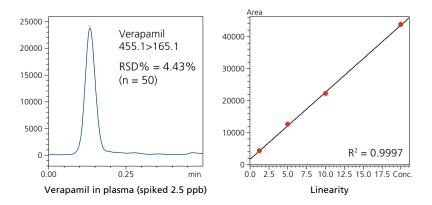


Analysis Cycle Time Less Than 10 Seconds

The SIL-40 autosampler can inject samples in as little as 5 seconds, twice as fast as the previous model. In addition, continuous analysis can be carried out on up to 44 MTPs (using 3 PLATE CHANGERS). Together these features dramatically increase analysis throughput.



Pharmacokinetic analysis requires not only speed but also high reliability at low concentrations. With its ultra-fast injection and ultra-low carryover, the SIL-40 autosampler delivers high reproducibility and reliability, even during an ultra-fast 30-second analysis.



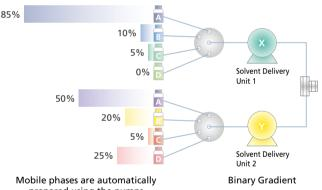
Automated Analysis of Thousands of Samples

Non-stop temperature-controlled analysis of thousands of samples is now possible with the SIL-40's optional plate changers. Set all your samples in advance with up to 14 MTPs or vial racks in each PLATE CHANGER. The autosampler's excellent temperature control also allows the insertion of additional vials and MTPs during analysis.



Quick and Reliable Mobile Phase Blending

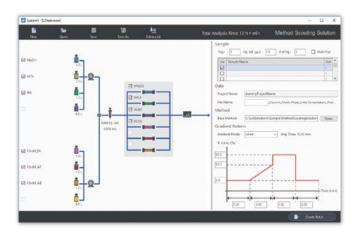
Nexera can automatically blend mobile phases at any set ratio. This speeds up the preparation of buffer solutions and the dilution of solvents, and can be used to easily prepare the exact amounts required for analysis, reducing waste as well as labor.



prepared using the pumps.

Simplified Method Development

The Nexera Method Scouting System is capable of automatically switching between combinations of up to 6 columns and 8 mobile phases. It can run unattended, maximizing available uptime. In addition, Method Scouting Solution Software can automatically create methods with different columns, mobile phases, and gradient conditions from a single base method.



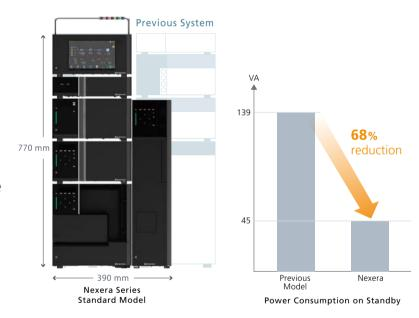


Space-Saving Design

Nexera frees up bench space with a compact design two thirds the size of Shimadzu's previous model.

Energy-Saving Standby Mode

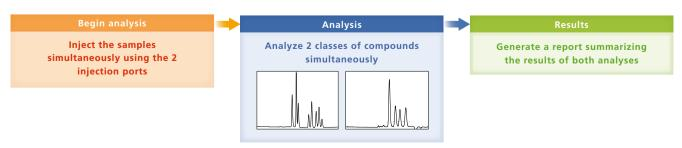
Nexera uses over 80% less electricity when in standby mode, significantly reducing running costs and supporting an environmentally-friendly lab.



Dual Injection Enables Simultaneous Analysis

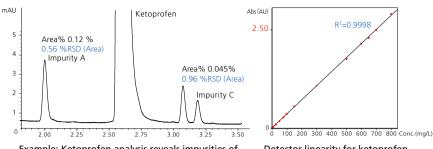
Injection ports for two separate flow paths can be installed, allowing two different types of analysis (such as analysis of amino acids, organic acids or vitamins) to be performed using one system.

(Pat. Pending)



High-Sensitivity Impurity Analysis

The SPD-M40 detector achieves an extremely high level of sensitivity and linearity (up to 2.5 AU). This allows quantitation of very lowconcentration impurities even in high-concentration samples. The UV cut-off filter installed in the detector prevents sample degradation due to UV light, helping to maintain good linearity at low concentrations. (Pat. Pending)

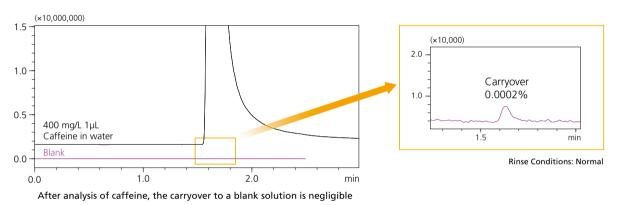


Example: Ketoprofen analysis reveals impurities of area% < 0.2%

Detector linearity for ketoprofen

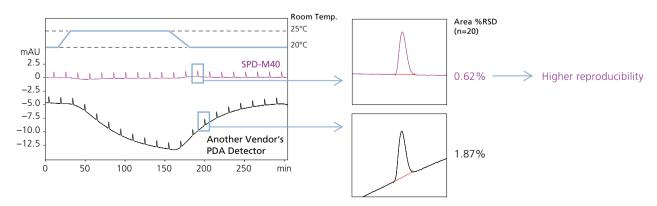
Ultralow Carryover

Nexera boasts ultralow carryover, even on a high-sensitivity LC/MS/MS. This reduces time spent on rinsing, resulting in a shorter overall analysis time. (Pat. Pending)



Stable Baseline

Baseline fluctuations can affect peak area calculation, reducing the accuracy of quantitative results. The SPD-M40 photodiode array detector's "Advanced TC-Optics" function adjusts the temperature of the flow cell, lamp, and optical system to lessen the impact of external temperature changes. Noise and drift have also been reduced by 40% compared to the previous model. (Pat. Pending)

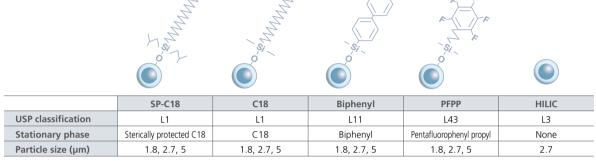


Faster Analysis Without Sacrificing Precision

It's important to use the most appropriate column in your LC system to achieve the highest efficiency and most accurate chromatograms. The Shim-pack series consists of a range of columns designed with the increased capabilities of Nexera in mind. The superior ruggedness of Shim-pack columns ensures a long lifetime even with demanding sample matrices.

Shim-pack[™] Velox

The superficially porous particle (SPP) technology allows for optimum separation and analysis times. The range of column types available enables you to choose the most appropriate column for each application.



^{*}To maximize column lifetime, columns with 1.8 µm particle size are recommended for use with a pressure under 80 MPa.

Shim-pack™ XR-ODS II & III

Although the Shim-pack XR-ODS II has a particle size of 2.2 μ m, it can be used up to a pressure of 60 MPa, making it appropriate for a wide range of analyses. The particle size of the XR-ODS III column has been reduced to 1.6 μ m. With a maximum pressure of 100 MPa, it achieves high separation even with a short column length.

These columns are suitable for shortening analysis times while taking full advantage of the high separation power of UHPLC.

	XR-ODS II	XR-ODS III
USP classification	L1	L1
Stationary phase	C18	C18
Particle size (µm)	2.2	1.6

Shim-pack™ GIS/GIST/GISS

The Shim-pack GIS/GIST/GISS series lineup includes columns with particle sizes ranging from 5 μ m, appropriate for HPLCs, to 2 μ m, appropriate for UHPLCs. With a variety of substrates available, they are ideal for method development.

GIS Series: HPLC columns packed with a high-purity silica gel material as a base. With high particle uniformity to secure the mobile

phase path, these columns are ideal for low-pressure analysis.

GIST Series: An increase in the inertness of the silica results in improved peak shapes and ruggedness. Can be used in pH 1–10

environments. Easy to use for a wide range of chemicals and environments.

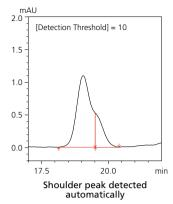
GISS Series: Adding to the advantages of the GIST series, a faster elution time has been achieved to provide even sharper peaks.

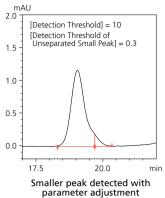
LabSolutions Chromatography Software

Extract the Smallest of Shoulder Peaks

The i-PeakFinder tool can automatically recognize peaks even in complex chromatograms with high noise, and accounts for baseline drift for higher integration accuracy. Adjustable parameters in i-PeakFinder, such as peak detection threshold, allow the user to detect smaller peaks.

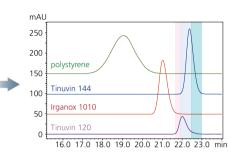
In addition, the i-PDeA II function can quantify peaks that cannot be completely separated by a column. Separate peaks by simply specifying the time and wavelength in LabSolutions.



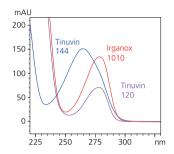


mAU
200
150
100
50
16.0 17.0 18.0 19.0 20.0 21.0 22.0 23.0 min
The smaller peak is normally impossible

The smaller peak is normally impossible to extract



i-PDeA II chromatogram identifies the two separate peaks



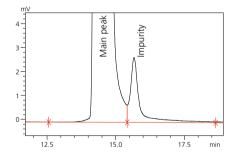
Spectrum analysis with i-PDeA II

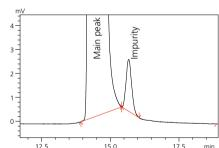




Consistent Peak Splitting

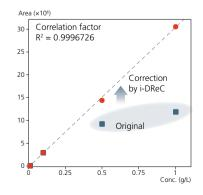
Manually setting the baseline for fused peaks is time-consuming, and the peaks may be split differently depending on the user. The i-PeakFinder has adjustable parameters for different analyses, allowing the consistent application of the best baseline in each situation.





Dynamic Range Extension Function for Accurate Calibration

i-DReC is a new analytical method that significantly extends the dynamic range. It enables the analysis of high-concentration compounds without diluting them, and ensures a correct calibration curve.



Application example:

Nexera, LabSolutions, SHIMADZU LabTotal and Shim-pack are trademarks of Shimadzu Corporation.



Shimadzu Corporation www.shimadzu.com/an/

For Research Use Only. Not for use in diagnostic procedures.

This publication may contain references to products that are not available in your country. Please contact us to check the availability of these products in your country.

Company names, products/service names and logos used in this publication are trademarks and trade names of Shimadzu Corporation, its subsidiaries or its affiliates, whether or not they are used with trademark symbol "TM" or "®".

Third-party trademarks and trade names may be used in this publication to refer to either the entities or their products/services, whether or not they are used with trademark symbol "TM" or "®".

Shimadzu disclaims any proprietary interest in trademarks and trade names other than its own.

The contents of this publication are provided to you "as is" without warranty of any kind, and are subject to change without notice. Shimadzu does not assume any responsibility or liability for any damage, whether direct or indirect, relating to the use of this publication.



Ultra High Performance Liquid Chromatograph

Nexera series

Specifications



System Configuration

UV-VIS Detector

SPD-40/40V

Photodiode Array (PDA) Detector SPD-M40

Baseline stability and linearity have been improved, and stability remains even under fluctuating temperatures. The PDA detector is equipped with a UV cut-off filter to improve the quantitation accuracy of photodegradable compounds. The cell and lamp are traceable via individual IDs.

Solvent Delivery Pump LC-40 series

In addition to the four parallel double plunger models based on the maximum pressure limit, the XR and X3 models have a dual pump that reduces gradient delay volume and enables an ultra-fast high-pressure gradient. Other pumping environments (low-pressure gradient, mobile phase blending) can also be provided.

Autosampler SIL-40 series

The autosampler boosts ultra-low carryover, less than 0.0003% (under specified conditions). Its ultra-fast injection cycle and auto pretreatment functions also contribute to more efficient analysis. The optional dual-injection system consists of two separate injection ports and flow lines, enabling different analyses to be carried out simultaneously.



Plate Changer

The installation area has been greatly reduced to 170 mm. It is possible to load up to 7 racks of 1.5 mL vials or 14 microtiter plates. Up to 3 plate changers can be connected, allowing up to 44 MTPs with up to 16896 samples to be loaded at once (using 384-well MTPs).

Mobile Phase Monitor MPM-40 (Optional)

The monitoring device can be placed in the reservoir tray. The volume of liquid remaining in each mobile phase bottle is measured in real time and can be checked from a PC or mobile device. Before a batch analysis is started, the amount of mobile phase required is calculated and a warning is displayed if the amount remaining is insufficient.

System Controller SCL-40, CBM-40/40lite

The SCL-40 system controller features a touch panel and allows the user to control the instrument and carry out analysis preparation directly without the need for a PC. A graphical UI makes the controller easy to use.

Degassing Unit DGU-403/405

3-channel and 5-channel types available. Since the degassing unit is built into the LC-40B X3 pump, a separate unit is not required.

Column Oven

CTO-40 series

The circulation oven has a slim 130 mm model (maximum temperature: 85°C) and a standard 260 mm model (maximum temperature: 100°C). Both are able to accommodate a 300 mm column and have connection ports for CMD or mixer ID recognition. Active preheater tubing is available as an option.

Specifications

System Controller

	SCL-40	CBM-40	CBM-40lite	
Monitor	Touch panel LabSolutions™ Web monitor	LabSolutions Web monitor	LabSolutions Web monitor	
Connectable unit	Solvent delivery unit: max.	4, Autosampler: 1, Column oven: m	nax. 4, Detector: max 2, etc.	
Number of connectable units	8 (Using o	8 (Using option: 12) 4 (Excluding built-in solvent delivery unit)		
Event input/output	Input: 1, output: 2			
Analog board	Up to two channels (option)	Up to one channel (option)	_	
Communication	Ethernet			
Reservoir tray	Built-in	_		
Dimensions [mm], weight	W 260 × D 500 × H 140, 6 kg	W 260 × D 500 × H 72, 5 kg	_	
Operating temperature range	4 to 35°C			
Power supply	AC 100–240 V, 50 VA, 50/60 Hz Supplied from solvent delive		Supplied from solvent delivery unit	

Solvent Delivery Pump



LC-40B XR

	LC-40D	LC-40D XR LC-40B XR	LC-40D XS	LC-40D X3 LC-40B X3
Pumping method	Parallel-type double plunger (approx. 10 μL/1 stroke)			
Allowable maximum pressure	44 MPa	70 MPa	105 MPa	130 MPa
Flow rate settings range	0.0001 – 5.0000 mL/min (1.0 – 44 MPa) 5.0001 – 10.0000 mL/min (1.0 – 22 MPa)	5.0001 – 10.0000 mL/min (1.0 – 22 MPa)	0.0001 – 3.0000 mL/min (1.0 – 105 MPa) 3.0001 – 5.0000 mL/min (1.0 – 80 MPa) 5.0001 – 10.0000 mL/min (1.0 – 22 MPa)	0.0001 – 3.0000 mL/min (1.0 – 130 MPa) 3.0001 – 5.0000 mL/min (1.0 – 80 MPa) 5.0001 – 10.0000 mL/min (1.0 – 22 MPa)
Flow rate accuracy	± 1% or ± 2 µL/min (under specifi	, whichever greater ed conditions)	± 1% (under spe	ecified conditions)
Flow rate precision		≤ 0.06% RSD or 0.02 m	ninSD, whichever greater	
Gradient mode	High-pressure gradient (2 or 3 solvents) Quaternary low-pressure	High-pressure gradient (2 solvents (LC-40B XR standard) or 3 solvents) Quaternary low-pressure	High-pressure gradient (2 or 3 solvents) Quaternary low-pressure	High-pressure gradient (2 solvents (LC-40B X3 standard) or 3 solvents) Quaternary low-pressure
	gradient gradient	gradient (Only available for LC-40D XR)	gradient	gradient (Only available for LC-40D X3)
Gradient range of set concentrations	0 to 100% (0.1% step)			
Gradient concentration accuracy	± 0.5% (under specified conditions)			
Wetted materials	SUS316L, Hastelloy® C, PEEK, PTFE, Sapphire, Ruby SUS316L, Hastelloy C, PEEK, PE, Sapphire, Ruby			
Available pH range	1 to 14			
Automatic rinsing kit	Option		Standard equipment	
Degassing unit	1 unit connectable	LC-40D XR: 1 unit connectable LC-40B XR: 2 units connectable	1 unit connectable	LC-40D X3: 1 unit connectable LC-40B X3: pre-installed (5 port built- in), 1 unit connectable
Dimensions [mm]	W 260 × D 500 × H 140 LC-40B X3:			W 260 × D 500 × H 140
Weight	10 kg	LC-40D XR: 10 kg LC-40B XR: 13 kg	12 kg	LC-40D X3: 12 kg LC-40B X3: 21 kg
Operating temperature range	4 to 35°C			
) V, 50/60 Hz	
Power supply	150 VA	LC-40D XR: 150 VA LC-40B XR: 180 VA	150 VA	LC-40D X3: 150 VA LC-40B X3: 180 VA

Degassing Unit



DG	U-	40

	DGU-403	DGU-405	
Number of degassed solvents	3	5	
Degassed flow line capacity	400 μL/1 line		
Dimensions [mm], weight	W 260 × D 500 × H 72, 4 kg		
Operating temperature range	4 to 35°C		
Power supply	Supplied from solvent delivery unit		

Autosampler



SIL-40C XR

		SIL-40 SIL-40C	SIL-40 XR SIL-40C XR	SIL-40C XS	SIL-40C X3
Injection meth	nod	Total-volume Injection (standard), loop injection (optional)			
Allowable max	ximum pressure	44 MPa	80 MPa	105 MPa	130 MPa
		0.1 to 100 μL		0.1 to 50 μL	
Injection volur	me		0.1 to 2000	μL (optional)	
Injection volur	me accuracy		≤ ± 1% (5 µL in	jection, n = 20)	
Linearity			≥ 0.9	9999	
Injection cycle	time		≤ 6.7 seconds (under	specified conditions)	
Samples for pr	rocessing	288 (microtiter plate, 96 well \times 3 plates), 1152 (microtiter plate, 384 well \times 3 plates), 252 (1 mL sample vial, 84 \times 3 plates), 162 (1.5 mL sample vial, 54 \times 3 plates), 84 (4 mL sample vial, 28 \times 3 plates), 36 (10 mL sample vial, 12 \times 3 plates), 72 (1.5 mL micro tube, 24 \times 3 plates)			
Injection volur	me reproducibility	RSD ≤ 1.0% (0.5 to 0.9 μ L), RSD ≤ 0.5% (1.0 to 1.9 μ L), RSD ≤ 0.25% (2.0 to 4.9 μ L), RSD ≤ 0.15% (More than 5.0 μ L), RSD < 0.5% (typically, 0.5 μ L), RSD < 0.25% (typically, 1.0 μ L)			
Carryover		\leq 0.0025% (without rinse) \leq 0.0005% (with rinse, typically)	≤ (< 0.0015% (without rinse) ≤ 0.0003% (with rinse, typically) under specified conditions)	
		(under specified conditions)	anditions) (under specified conditions)		
Dip rinsing ou and injection p	tside the needle port rinsing	Standard equipment			
Pumping rinse	outside the needle	Option Standard equipment			
Internal rinsin	g (3 dil)	Option Standard equip			Standard equipmen
Sample cooler		SIL-40: None SIL-40C: Standard equipment (Air-circulation tem- perature control type)	SIL-40 XR: None SIL-40C XR: Standard equipment (Air-circulation tem- perature control type)	Standard equipment (Air-circulation temperature control type)	
Sample cooler temperature s		4 to 45°C (Room temperature needs to be less than 30°C and humidity needs to be less than 70% to set 4°C			s than 70% to set 4°C)
Sample cooler temperature a		± 2°C (sensor position ± 0.5°C)			
Wetted mater	ial	SUS316L,	DLC, PEEK, GFP, PTFE, FEP,	ETFE, sapphire, ceramics, F	PPS, FFKM
Available pH r	ange	1 to 14			
		W 260 \times D 500 \times H 280 (SIL-40C/40C XR/40C XS/40C X3: Protrusion adds 140 mm to the depth)			
Dimensions [mm], weight		SIL-40: 17 kg SIL-40C: 24 kg	SIL-40 XR: 17 kg SIL-40C XR: 24 kg		
Operating tem	nperature range		4 to	35°C	
Power supply	Cooler model		AC 100–240 V, 4	00 VA, 50/60 Hz	
Power supply Non cooler model		AC 100 240 V/ 1	50 VA, 50/60 Hz		

Plate Changer

3.			
	PLATE CHANGER		
Samples for processing (includes	1 PLATE CHANGER	1536 (microtiter plate, 96 well \times 16 plates), 864 (deep-well plate, 96 well \times 9 plates) 6144 (microtiter plate, 384 well \times 16 plates), 3456 (deep-well plate, 384 well \times 9 plates) 756 (1 mL sample vial, 84 \times 9 plates), 486 (1.5 mL sample vial, 54 \times 9 plates) 252 (4 mL sample vial, 28 \times 9 plates), 108 (10 mL sample vial, 12 \times 9 plates)	
two plates of autosampler)	3 PLATE CHANGERS	4224 (microtiter plate, 96 well \times 44 plates), 2208 (deep-well plate, 96 well \times 23 plates) 16896 (microtiter plate, 384 well \times 44 plates), 8832 (deep-well plate, 384 well \times 23 plates) 1932 (1 mL sample vial, 84 \times 23 plates), 1242 (1.5 mL sample vial, 54 \times 23 plates) 644 (4 mL sample vial, 28 \times 23 plates), 276 (10 mL sample vial, 12 \times 23 plates)	
Sample cooler temperature setting range	Air-circulation temperature control type, 4 to 45°C (Room temperature needs to be less than 30°C and humidity needs to be less than 70% to set 4°C)		
Dimensions [mm], weight	W 170 \times D 500 \times H 560 (Protrusion adds 140 mm to the depth), 26 kg		
Operating temperature range	4 to 35°C		
Power supply	AC 100-240 V, 400 VA, 50/60 Hz		

Column Oven



CTO-40S

	CTO-40C	CTO-40S	
Temperature control type	Forced air circulation		
Temperature control range	Room temperature –10°C to 100°C	Room temperature –10°C to 85°C	
Temperature accuracy	± 0.5°C	± 0.8°C	
Temperature precision	± 0.05°C	± 0.1°C	
Containable column size and number	Up to 250 mm L. column × 6 or 300 mm L. column × 3	Up to 100 mm L. column × 6 or 300 mm L. column × 3	
Dimensions [mm], weight	W 260 × D 500 × H 415, 21 kg	W 130 × D 500 × H 553, 15 kg	
Operating temperature range	4 to 35°C		
Power supply	AC 100–120 V / 220–240 V (Automatic switching), 400 VA, 50/60 Hz	AC 100-240 V, 300 VA, 50/60 Hz	

UV-VIS Detector



	SPD-40	SPD-40V	
Light source	Deuterium (D ₂) lamp	Deuterium (D₂) lamp, tungsten lamp	
Wavelength range	190 to 700 nm	190 to 1000 nm	
Bandwidth	8 r	nm	
Wavelength accuracy	± 1	nm	
Wavelength reproducibility	± 0.1	l nm	
Drift	≤ 0.1 × 10 ⁻³ of AU/h (un	der specified conditions)	
Noise	1 Wavelength mode: ≤ 4.0 × 10 ⁻⁶ AU, 2 Wavelength mode: ≤ 10.0 × 10 ⁻⁶ AU (under specified conditions)		
Linearity	2.5 AU (under specified conditions)		
Standard flow cell	Optical path length: 10 mm, Cell volume: 12µL, Pressure: 12 MPa Material of wetted parts: SUS316L, PFA, quartz		
Cell temperature control range	19 to 50°C, 1°C Step		
Optional flow cell	UHPLC cell (optical path length: 10 mm, cell volume: 8 μL, equipped with temperature control function) Semi-micro cell (optical path length: 5 mm, cell volume: 2.5 μL, equipped with temperature control function) Conventional cell (optical path length: 10 mm, cell volume: 12 μL, equipped with temperature control function) Inert cell (optical path length: 10 mm, cell volume: 12 μL, equipped with temperature control function) Preparative cell (optical path length: 0.1/0.2/0.5 mm, cell volume: 0.8/1.6/4.0 μL) Micro flow cell (optical path length: 3 mm, cell volume: 0.21μL) Maximum pressure cell (optical path length: 10 mm, cell volume: 12 μL)		
Available pH range	1 to 13 (Cell quartz might be damaged by a mobile phase of pH >10.)		
Dimensions [mm], weight	W 260 × D 500 × H 140, 11 kg		
Operating temperature range	4 to 35℃		
Power supply	AC 100-240 V, 150 VA, 50/60 Hz		

Photodiode Array Detector



SPD-M40

	SPD-M40		
Light source	Deuterium (D₂) lamp, Tungsten lamp		
Number of diode elements	1024		
Wavelength range	190 to 800 nm		
Wavelength accuracy	± 1 nm		
Wavelength reproducibility	± 0.1 nm		
Slit width	1.2 nm, 8 nm		
Spectral resolution	≤ ± 1.4 nm		
Drift	$\leq 0.4 \times 10^{-3}$ of AU/h (under specified conditions)		
Noise	$\leq 4.5 \times 10^{-6}$ AU (under specified conditions)		
Linearity	2.5 AU (under specified conditions)		
Standard flow cell	Optical path length: 10 mm, Cell volume: 12 μL, Pressure: 12 MPa Material of wetted parts: SUS316L, PFA, quartz		
Cell temperature control range	19 to 50°C, 1°C Step		
Optional flow cell	UHPLC cell (optical path length: 10 mm, cell volume: 8 μL, equipped with temperature control function) Semi-micro cell (optical path length: 5 mm, cell volume: 2.5 μL, equipped with temperature control function) Conventional cell (optical path length: 10 mm, cell volume: 12 μL, equipped with temperature control function) Inert cell (optical path length: 10 mm, cell volume: 12 μL, equipped with temperature control function) Preparative cell (optical path length: 0.1/0.2/0.5 mm, cell volume: 0.8/1.6/4.0 μL, equipped) Micro flow cell (optical path length: 3 mm, cell volume: 0.21μL) Maximum pressure cell (optical path length: 10 mm, cell volume: 12 μL)		
Available pH range	1 to 13 (Cell quartz might be damaged by a mobile phase pH >10.)		
Dimensions [mm], weight	W 260 × D 500 × H 140, 10 kg		
Operating temperature range	4 to 35°C		
Power supply	AC 100–240 V, 180 VA, 50/60 Hz		

Capillary cell type Photodiode Array Detector

	SPD-M30A	
Light source	Deuterium (D ₂) lamp	
Number of diode elements	1024	
Wavelength range	190 to 700 nm	
Wavelength accuracy	± 1 nm	
Wavelength reproducibility	± 0.1 nm	
Slit width	1 nm, 8 nm	
Spectral resolution	≤ 1.4 nm	
Drift	≤ 0.5 × 10 ⁻³ AU/h (under specified conditions)	
Noise	$\leq 0.4 \times 10^{-6}$ AU (under specified conditions)	
Linearity	2.0 AU (under specified conditions)	
Cell	Standard cell: Optical path length: 10 mm, Capacity: 1 µL, Pressure: 8 MPa Optional high-sensitivity cell: Optical path length: 85 mm, Capacity: 9 µL, Pressure: 8 MPa	
Dimensions [mm], weight	W 260 × D 500 × H 140, 12 kg	
Operating temperature range	4 to 35°C	
Power supply	AC 100–240 V, 150 VA, 50/60 Hz	

Spectrofluorometric Detector

	RF-20A	RF-20Axs	
		Xenon lamp	
Light source	Xenon lamp	Low-pressure mercury lamp (to check wavelength accuracy)	
Wavelength range	200 to 650 nm	200 to 750 nm	
Spectral bandwidth	20	nm	
Wavelength accuracy	± 2 nm		
Wavelength precision	± 0.2 nm		
S/N	Water Raman peak S/N ≥1200 Water Raman peak S/N ≥ Low background S/N ≥ 9000 Low background S/N ≥ 12		
Range of cell temperature control	— Room temperature −10°C to 40°C,		
Cell	Standard conventional cell: volume 12 μL, maximum pressure 2 MPa Optional semi-micro cell: volume 3 μL, maximum pressure 2 MPa		
Function	Simultaneous measurement of four wavelengths, Wavelength scanning		
Dimensions [mm], weight	W 260 × D 500 × H 210, 16 kg W 260 × D 500 × H 210, 18 kg		
Operating temperature range	4 to 35°C		
Power supply	AC 100–240 V, 400 VA, 50/60 Hz		

Differential Refractive Index Detector

	RID-20A	
Measurement range	1 to 1.75 RIU	
Noise	≤ 2.5 × 10 ⁻⁹ RIU	
Drift	≤ 1 × 10 ⁻⁷ RIU/h	
Range	A mode: 0.01×10^{-6} to 500×10^{-6} RIU P, L-mode: 1×10^{-6} to 5000×10^{-6} RIU	
Response	0.05 to 10 sec, 10 steps	
Polarity – Change	Available	
Zero adjustment	Auto zero, Optical zero, Fine zero	
Maximum flow rate	20 mL/min (150 mL/min in option)	
Range of cell temperature control	30 to 60°C	
Cell	Volume 9 μL, Maximum pressure 2 MPa	
Dimensions [mm], weight	W 260 × D 420 × H 140, 12 kg	
Operating temperature range	4 to 35°C	
Power supply	AC 100–240 V, 150 VA, 50/60 Hz	

Conductivity Detector

	CDD-10Avp
Cell volume	0.25 μL
Cell constant	25 μS·cm ⁻¹
Material of wetted parts	PEEK, SUS316
Maximum use pressure	2.9 MPa (30 kgf/cm²)
Response	0.05 to 10 s, 10 steps
Zero adjustment	Auto-zero function, Baseline-shifting function
Dimensions [mm], weight	W 260 × D 420 × H 140, 6 kg
Operating temperature range	4 to 35°C
Power supply	AC 100–240 V, 250 VA, 50/60 Hz

Evaporative Light-Scattering Detector

	ELSD-LT II				
Nebulizing method	Siphon Splitting				
Light source	LED				
Detection	Photomultiplier				
Scope of set temperature	Room temperature to 80°C				
Gas nebulizer	Nitrogen or air*				
Gas flow rate, gas pressure	Up to 3.0 mL/min, up to 450 kPa				
Standard mobile phase flow rate	0.2 to 2.5 mL/min				
Analog output	0 to 1 V				
Dimensions [mm], weight	W 260 × D 550 × H 450, 20 kg				
Operating temperature range	5 to 40°C				
Operation humidity range	≤ 80% (Room temperature 5 to 31°C), ≤ 50% (Room remperature 31 to 40 °C)				
Power supply	AC 100 V, 210 VA, 50/60 Hz				

^{*}Requires a gas supply source, such as an air compressor, nitrogen generator and gas piping.

[Note] • Please use a regulator with filter (option) in order to remove small foreign matters in the gas.

• Please use that nitrogen or air doesn't contain oil, dust, or moisture when you use nitrogen generator and/or air compressor.

• Please use the instrument in a room with exhaust facilities.

Optional accessories

Solvent Delivery Unit

	Part Name	P/N	Description	
Low-pressure	gradient unit	228-65016-58	Low-pressure gradient unit for LC-40D/40D XR/40D XS/40D X3	
Reservoir selec	tion valve	228-65017-58	Two-solvent switching unit to be incorporated in solvent delivery unit	
FCV-11AL		228-65611-58	The mobile phase switching valve of 3 flow lines that connects to solvent delivery unit (external)	
FCV-11ALS		228-65610-58	The mobile phase switching valve of 1 flow line that connects to solvent delivery unit (external)	
Automatic rin	sing kit	228-56201-41	Automatic rinsing kit for plunger seal cleaning	
MR 20 μL		228-72652-41	High-efficiency mixer for high-pressure gradient system (volume 20 μL)	
MR 4	MR 40 μL	228-72652-42	High-efficiency mixer for high-pressure gradient system (volume 40 μL)	
MR 100 μL		228-72652-43	High-efficiency mixer for high-pressure gradient system (volume 100 μL)	
Mixer	MR 180 μL	228-72652-44	High-efficiency mixer for high-pressure gradient system (volume 180 μL)	
	MR 40 µL LPGE	228-65020-41	High-efficiency mixer for low-pressure gradient system (volume 40 μL)	
	MR 300 µL LPGE	228-72653-42	High-efficiency mixer for low-pressure gradient system (volume 300 µL)	

Autosampler

P	art Name	P/N	Description		
	50 μL	228-63132-44	Sample loop for 50 µL injection (standard configuration of SIL-40 XR/40C XR/40C XS/40C X3)		
	100 μL	228-63132-45	Sample loop for 100 μL injection (standard configuration of SIL-40/40C)		
Sample loop	500 μL	228-45405-45	Sample loop to increase the injection volume up to 500 μL (Connect sample loop 100 μL (228-63132-45))		
	2000 μL	228-45405-46	Sample loop to increase the injection volume up to 2 mL (Connect sample loop 100 μL (228-63132-45))		
Dual-injection l	kit	228-72568-41, -42	Tubing kits for dual injection (228-72568-41 is for CTO-40S and 228-72568-42 is for CTO-40C)		
	5 μL	228-71759-42	Sample loop for loop injection mode (volume 5 μL)		
Sample loop fo loop injection	r 20 μL	228-71759-43	Sample loop for loop injection mode (volume 20 μL)		
.oop,cca.o	50 μL	228-71759-44	Sample loop for loop injection mode (volume 50 μL)		
	1.5 mL	228-71762-46	Plate for 1.5 mL sample vial (54)		
Cample plate	1 mL	228-71762-42	Plate for 1 mL sample vial (84)		
Sample plate	4 mL	228-71762-43	Plate for 4 mL sample vial (28)		
	10 mL	228-71762-44	Plate for 10 mL sample vial (12)		
	For 96-well microplates	228-71840-41	Identification label affixed to the 96-well microtiter plate (100 set)		
Identification _ labels _	For 96-well deep-well plates	228-71840-42	Identification label affixed to the 96-well deep-well plate (100 set)		
	For 384-well microplates	228-71840-43	Identification label affixed to the 384-well microtiter plate (100 set)		
	For 384-well deep-well plates	228-71840-44	Identification label affixed to the 384-well deep-well plate (100 set)		

Column Oven

Р	art Name	P/N	Description		
Active pre-heat	er	228-72084-41	Pre-heater device for thermostatting mobile phase before the column inlet		
FCV kits	For CTO-40S	228-72438-41	This is a kit for attaching a flow line switching valve to CTO-40S		
FCV KILS	For CTO-40C	228-72589-41	This is a kit for attaching a flow line switching valve to CTO-40C		
Two FCV tubing kits ID 0.3		228-72437-41			
IWO FCV tubing	ID 0.1	228-72437-42	Tubing kit to connect the flow line switching valve and columns		
Six FCV tubing kits ID 0.3 ID 0.1		228-72437-43	rubing kit to connect the now line switching valve and columns		
		228-72437-44			
Nexlock™ SS	ID 0.1 mm × 600 mi	1 228-62544-11	Finger-tight high-pressure fitting		
(with fitting)	ID 0.3 mm × 600 mi	1 228-62544-22	- Thiger-ught high-pressure fitting		

UV Detector / PDA Detector

Part Name	P/N	Description			
UHPLC cell	228-64724-41 (PDA), -42 (UV)	Flow cell for high-speed analysis (volume 8 µL)			
Semi-micro cell	228-64725-41 (PDA), -42 (UV)	Flow cell for semi-micro analysis (volume 2.5 µL)			
Conventional cell	228-68250-41 (PDA), -42 (UV)	Flow cell with the same cell volume (12 µL) as standard cell of SPD-20A and SPD-M20A			
Inert cell	228-64728-41 (PDA), -42 (UV)	Inert-type flow cell with metal-less wetted parts			
Preparative cell	228-64727-41 (PDA), -42 (UV)	Preparative flow cell with variable optical path length			
Micro flow cell	228-64737-41 (PDA), -42 (UV)	Flow cell for micro analysis (volume 0.21 µL)			
Maximum pressure cell	228-64726-41 (PDA), -42 (UV)	High-pressure resisting flow cell for Nexera™ UC			
Solvent recycle valve	228-56808-42 (UV)	Valve to recycle mobile phase by attaching to SPD-40/40V			

Others

Part Name	P/N	Description			
Mobile phase monitor (controller)	228-65525-58	MPM-40 controller to monitor remaining mobile phase in real-time Up to six bottle holders can be connected (228-65526-58, set of two)			
Power outlet unit 6P	228-65523-42 (socket type B) 228-65523-43 (socket type D) 228-65523-46 (socket type I) 228-65523-58 (socket type F)	Power tap to turn off the main power of the instrument completely at one time. Switches can be installed in front of the reservoir tray. It provides six outlets.			
Power outlet unit 2PS	228-65524-46 (for China) 228-65524-58 (for other than China)	Outlet to supply power to main units that need to be connected to service outlets, such as SIL-10A and FRC-10A. It provides two outlets.			
Tubing kit A, ID 0.3 for high-pressure GE	228-70254-41	Tubing kits for high-pressure gradient system. Column inlet tubing ID 0.3 mm			
Tubing kit B, ID 0.1 for high-pressure GE	228-70254-42	Tubing kits for high-pressure gradient system. Column inlet tubing ID 0.1 mm			
Tubing kit C, ID 0.3 for low-pressure GE	228-70254-43	Tubing kits for low-pressure gradient system. Column inlet tubing ID 0.3 mm			
Tubing kit D, ID 0.1 for low-pressure GE	228-70254-44	Tubing kits for low-pressure gradient system. Column inlet tubing ID 0.1 mm			
Cable kit A	228-70247-41	Optical link cable kit, 600 mm × 1 pc, 800 mm × 1 pc			
Cable kit B	228-70247-42	Optical link cable kit, 600 mm × 2 pcs, 800 mm × 1 pc			
Cable kit C	228-70247-43	Optical link cable kit, 600 mm × 3 pcs, 800 mm × 1 pc			
Cable kit D	228-70247-44	Optical link cable kit, 600 mm × 4 pcs, 800 mm × 1 pc			
Reservoir tray	228-65508-58	Reservoir tray for up to 8 bottles (1L)			
AD board	228-55519-41	Board for analog–digital conversion. It takes in detector signals as analog signals.			
Optical cable connector expansion board	228-70481-41	The board to expand the number of optical cable connector channels to 12ch from 8ch (standard) by attaching to SCL-40/CBM-40			

Valve

Part Name P/N		Description			
FCV-DR	228-65602-58	Drive unit and control board for incorporating valve into CTOs (1 FCV valve is required separately			
FCV-0206	228-65603-58	2-position 6-port valve (Maximum pressure: 44 MPa)			
FCV-0607	228-65604-58	6-position 7-port valve (Maximum pressure: 44 MPa)			
FCV-0206H	228-65607-58	2-position 6-port valve (Maximum pressure: 80 MPa)			
FCV-0607H	228-65608-58	6-position 7-port valve (Maximum pressure: 80 MPa)			
FCV-0206H3	228-65624-58	2-position 6-port valve (Maximum pressure: 130 MPa)			
FCV-0607H3	228-65625-58	6-position 7-port valve (Maximum pressure: 130 MPa)			

Nexera, LabSolutions, and Nexlock are trademarks of Shimadzu Corporation. Hastelloy is a registered trademark of Haynes International, Inc.



Shimadzu Corporation www.shimadzu.com/an/

For Research Use Only. Not for use in diagnostic procedures.
This publication may contain references to products that are not available in your country. Please contact us to check the availability of these

Inis publication may contain references to products that are not available in your country. Please contact us to check the availability of these products in your country.

Company names, products/service names and logos used in this publication are trademarks and trade names of Shimadzu Corporation, its subsidiaries or its affiliates, whether or not they are used with trademark symbol "TM" or "®".

Third-party trademarks and trade names may be used in this publication to refer to either the entities or their products/services, whether or not they are used with trademark symbol "TM" or "®".

Shimadzu disclaims any proprietary interest in trademarks and trade names other than its own.

The contents of this publication are provided to you "as is" without warranty of any kind, and are subject to change without notice. Shimadzu does not assume any responsibility or liability for any damage, whether direct or indirect, relating to the use of this publication.



ASMS 2018 WP 261

Eishi IMOTO¹, Takeshi ASHIDA¹ 1 Shimadzu Corporation, MS Business Unit, Kyoto, Japan



Introduction

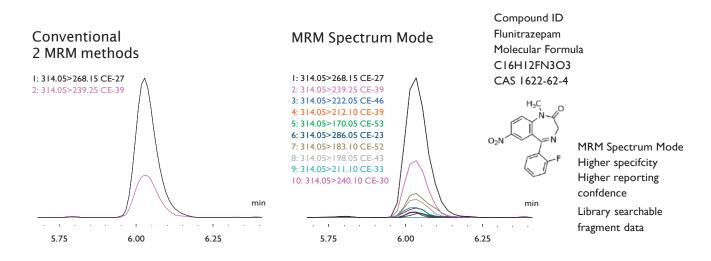
The majority of clinical decisions are based on laboratory test results. For many laboratories. Triple quadrupole MRM methods are used to deliver highly sensitive, selective and robust for precise quantification and identification verification. To help transition towards a more effective data review and higher confidence in reporting results. we have been rethinking the capability of MRM in compound identification and verification. In this workflow, 6-10

fragment ion transitions were monitored for each target compound as opposed to a conventional approach using 2-3 fragment ions. By acquiring a high number of fragment ion transitions, each target compound had a corresponding fragmentation spectra which could be used in routine library searching and compound verification using reference library match to clinical and forensic toxicology.

Methods and Pretreatment

Whole blood was spiked with 33 drugs (Hypnotics). Calibration samples were prepared by modifed QuEChERS method. In this study, MRM spectrum mode acquired a library of typically 7 or more MRM's per compound using certifed reference materials. The library included retention

time, CAS number, formula and MRM transitions for each target compound. As a comparison, MRM triggered product ion scan for three collision energies corresponding to CE: 15, 30, 45V as well as a fourth merged CE spectrum was performed for qualitative.



 $\label{eq:fig.1} \textbf{Fig.I} \quad \textbf{Comparison of conventional MRM and MRM spectrum mode with flunitrazepam}$



Table I. LC and MS conditions

[LC] Nexera™ X2 System

Analytical Column : Phenomenex Kinetex® XB-C18 (2.1 mml.D.×100 mmL., 2.6 μm)

Guard Column : Phenomenex Security Guard Ultra C18 2.1 mmID

Solvent A : Water + 10 mmol/L ammonium formate + 0.1% formic acid Solvent B : Methanol + 10 mmol/L ammonium formate + 0.1% formic acid

Gradient Program

Time (min)	%В
0	5
7.5	95
10	95
10.01	5
15	STOP

Flow Rate : 0.3 mL/minColumn Temp : $40 \,^{\circ}\text{C}$

[MS] LCMS-8060

Ionization : ESI (Positive)
Nebulizer Gas : 3 L/min
Interface temperature : 300 °C
Desolvation Line : 250 °C
Heat Block temperature : 400 °C
Heating Gas : 15 L/min
Drying Gas : 10 L/min



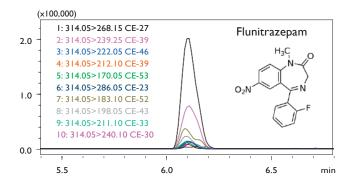


Results

Quantitation

Conventional qualitative data acquisition by triple quadrupole LC-MS/MS which typically uses 2 MRM per compound. MRM product mode acquires a higher number of precursor-fragment ion transitions to generate a library searchable product ion spectrum. For quantitative analysis, these compounds and QuEChERS extraction were diluted

at 0.05, 0.1, 0.5, 1.0 ng/mL for calibration points. For accurate quantitative, internal standard was required. Low similarity score was obtained for some compounds, because some drugs have almost same mass which can't separate by nominal mass. Good LC separation was required for the good similarity score.



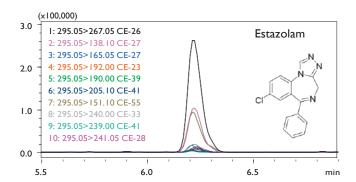
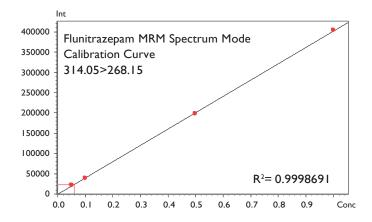


Fig.2 MS chromatogram of flunitrazepam and estazolam post-spiked in whole blood at 1 ng/mL



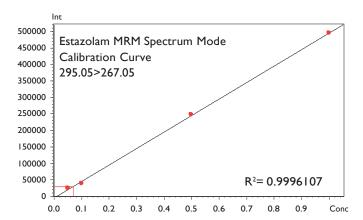


Fig.3 Calibration curve with MRM spectrum mode post-spiked sample (0.05, 0.1, 0.5, 1.0 ng/mL).



Table 2 Similarity score, retention time, recovery rate, accuracy of typical compounds
pre-spiked (2.0 ng/mL) and R^2 for post-spiked calibration curve with MRM spectrum mode.

Compound	Similarity Score	RT (min)	Accuracy (%)	R ²
7-aminoflunitrazepam	97	4.67	107	0.9960
7-aminoclonazepam	88	4.25	106	0.9969
Estazolam	93	6.18	85	0.9996
Zolpidem	96	4.68	78	0.9998
Flunitrazepam	98	6.16	77	0.9998
Bromazepam	65	5.78	115	0.9960
Clotiazepam	93	7.14	79	0.9913
Midazolam	98	5.82	111	0.9950
4-hydroxymidazolam	87	5.51	92	0.9992
Triazolam	76	6.32	87	0.9862
Ethyl loflazepate	77	6.95	89	0.9931
Flurazepam	100	5.46	89	0.9998
Nordiazepam	90	6.71	82	0.9833

Library Identification

To minimize the possibility of false reporting without compromising the accuracy, precision and limits of detection, methods were developed to combine the sensitivity of MRM detection with the identification power of a product ion spectrum. The methods have the capability of simultaneously using both precursor and product ion information enabling precise, accurate

quantification and library searchable compound identification. To assess the impact of methods designed to increase reporting confidence by library searching on quantification both product ion spectrum methods were compared to a data generated using conventional 2 MRM methods; MRM triggered product ion spectrum and MRM spectrum mode.

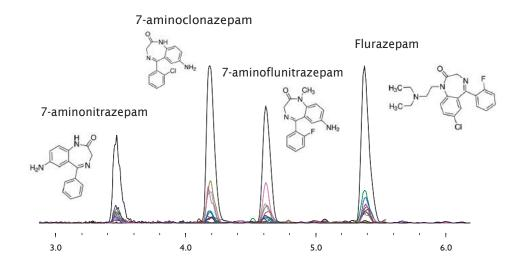


Fig.4 MS chromatogram of 7-aminonitrazepam, 7-aminoclonazepam, 7-aminoflunitrazepam, and flurazepam.



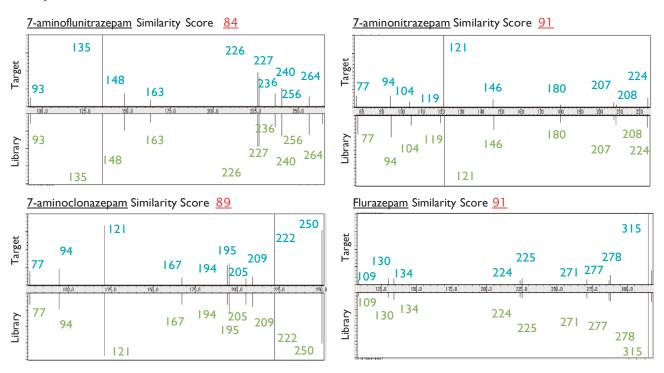
Table 3 Acquisition parameters of MRM Spectrum Mode and MRM

Triggered Product Ion Scan (Threshold was an intensity of 10,000 counts).

Compound	7-amino nitrazepam	7-amino clonazepam		7-amino flunitrazepam	Flurazepam	
MS/MS	MS/MS acquisition mode			MRM Spectrum Mode		
Precursor	252.1	28	6. I	284.1	388.2	
Product 1	121.1	22	2.1	135.1	315.0	
Product 2	208.1	19	4. I	148.1	225.0	
Product 3	119.1	20	9.1	236.2	288.0	
Product 4	207.5	20.	5. I	264.1	134.1	
Product 5	180.1	16	7. I	163.2	317.0	
Product 6	94.1	121.1		227.1	287.0	
Product 7	77.1	25	0.1	226.1	271.0	
Product 8	224.1	94.1		93.1	109.0	
Product 9	146.1	77.1		240.1	130.1	
Product 10	104.1	195.1		256.1	224.0	
MS/MS	acquisition mode			MRM Triggered Produc	t Ion Scan	
Precursor	252.I	28	6. I	284.1	388.2	
Product 1	121.1	222.1		135.1	315.0	
Product 2	94.1	121.2		226.2	317.0	
CE: 15	20 : 262.1	20 : 296.1		20 : 294.1	20 : 398.2	
CE: 30	20 : 262.1	20 : 296.1		20 : 294.1	20 : 398.2	
CE: 45	20 : 262.1	20:2	296.I	20 : 294.1	20 : 398.2	



MRM Spectrum Mode



MRM Triggered Product Ion Spectrum (Merged Spectrum CE: 15/30/45)

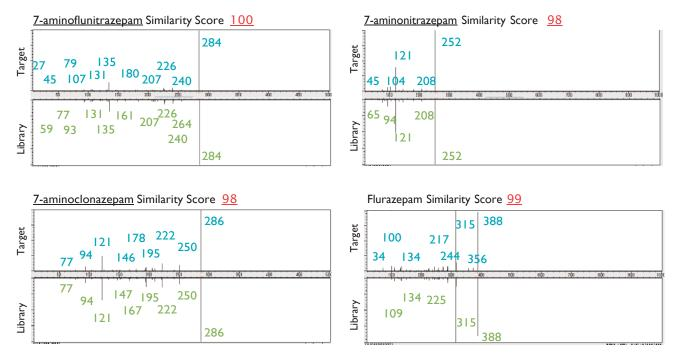


Fig.5 Compared to a conventional MRM triggered product ion scan and MRM spectrum mode, MRM spectrum mode has almost same qualitative ability for these compounds.



Conclusion

MRM spectrum mode results in high data densities and a high data sampling rate across a peak. This approach generates a consistent loop time and sampling rate producing reliable quantification and peak integration without threshold triggering and creates new opportunities in toxicological screening.

The product and application are Research Use Only. Not for use in human clinical diagnostics or in vitro diagnostic procedures.



Shimadzu Corporation www.shimadzu.com/an/

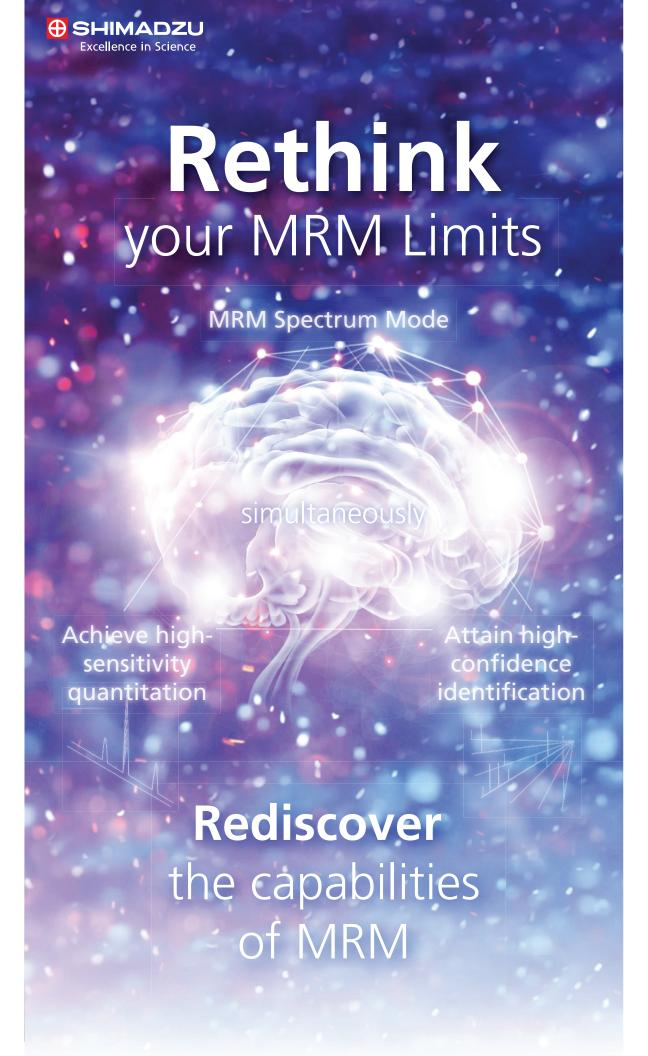
First Edition: June, 2018

For Research Use Only. Not for use in diagnostic procedures.

publication may contain references to products that are not available in your country. Please contact us to check the availability of these products in your country.

The content of this publication shall not be reproduced, altered or sold for any commercial purpose without the written approval of Shimadzu. Company names, products/service names and logos used in this publication are trademarks and trade names of Shimadzu Corporation, its subsidiaries or its affiliates, whether or not they are used with trademark symbol "TM" or "®". Third-party trademarks and trade names may be used in this publication to refer to either the entities or their products/services, whether or not they are used with trademark symbol "TM" or "®". Shimadzu disclaims any proprietary interest in trademarks and trade names other than its own.

The information contained herein is provided to you "as is" without warranty of any kind including without limitation warranties as to its accuracy or completeness. Shimadzu does not assume any responsibility or liability for any damage, whether direct or indirect, relating to the use of this publication. This publication is based upon the information available to Shimadzu on or before the date of publication, and subject



ONE concept

Library Screening MRM Spectrum Mode



ONE Instrument



ONE Injection



ONE Workflow

to achieve two goals at once

quantitation and identification in **ONE** run

Accelerated Data Review



Streamlined



High-Confidence Identification

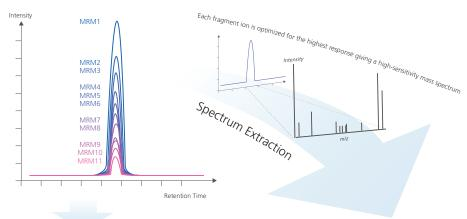


Cost-Effective

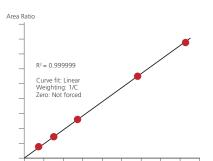


The MRM Spectrum Concept

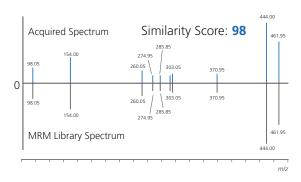
All Reaction Monitoring



B1 Quantitation



B2 Library Match



In Comparison to Existing Workflows

Confirmation High-Resolution Assurate Mass MS MRM Spectrum Mode

Identification Confidence

Accurate-Mass MS

✓ Increase confidence in identification with all-available MRM transitions

Concentration Ratio

 Achieve uncompromised sensitivity with high-speed UFMS

Conventional 2-MRM

Screening requires extensive data review to eliminate false positive results. True positives may be subjected to further confirmatory analysis.

MRM-Triggered Product Ion Scan



Sensitivity

2-MRM

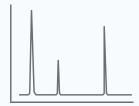
Screening

Library Screening MRM Spectrum Mode

is featured in LabSolutions Insight which includes:



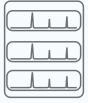
Centralized Data Management



Powerful Peak Integration Algorithm



Compliant with Data Integrity Requirements



Extensive Data Review Tools



Intuitive User Interface

Download these application notes on MRM Spectrum Mode and get started with our LC-MS/MS method packages



Fast Quantitative Analysis of Aminoglycoside Antibiotic Residues in Meat, Eggs and Milk

Analysis of >200 Compounds using MRM Spectrum Mode by LC-MS/MS



<u>Library Searching for Enhanced Reporting</u> <u>Confidence in Pesticide Residue Analysis</u>



<u>Library Searching for Enhanced Reporting</u> <u>Confidence in Forensic Toxicology</u>





Simplified Acquisition and Identification

The Forensic Toxicology Database includes optimized LC-MS/MS data acquisition parameters and a library database to help clinical and forensic researchers build screening and quantitation methods quickly, simplifying method development.

MRM & Spectral Library database contains information on more than 2,500 compounds

The spectral library database is built using two separation conditions (ODS and Biphenyl). Both methods have information on clinical and forensic compounds of interest in routine analysis. The ODS method contains information on 1,250 compounds and the Biphenyl method contains 1,281 compounds. Compound datasheet includes: monoisotopic mass, RT, CAS number, formula and compound class. This package provides Synchronized Survey Scan parameters (MRM parameters, MRM intensity threshold and triggered product ion scan parameters) optimized for screening analysis.

Enhanced identification by merged spectrum

Each certified reference material was acquired with three different collision energies to generate an information-rich merged-CE spectrum which can be used in library matching and compound verification. Matching with a merged-CE spectrum library can be a powerful tool to identify compounds with a library score.

Analytical Conditions for ODS column

Analytical column: Phenomenex Kinetex XB-C18

(2.1 mml.D. x 100 mmL., 2.6um)

: Phenomenex SecurityGuard ULTRA C18 2.1mmID Guard column : 10 mmol/L ammonium formate + 0.1% formic acid - water

: 10 mmol/L ammonium formate +

0.1% formic acid - methanol : 0.3 mL/min

Flow rate Column temp. : 40 °C Analytical time

Mobile phase B

Analytical Conditions for Biphenyl column

Analytical column : Restek Raptor Biphenyl (2.1 mml.D. x 100 mmL., 2.7um)

Mobile phase A : 2 mmol/L ammonium formate +

0.002% formic acid - water

Mobile phase B : 2 mmol/L ammonium formate +

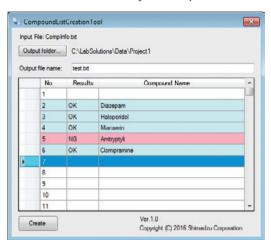
0.002% formic acid - methanol

Flow rate : 0.3 mL/min (0.5 mL/min from 11 min to 14 min)

: 50 °C Column temp. Analytical time : 17 min

LC/MS/MS Forensic Toxicology Database

Method Creation by "Compound List Creation Tool"

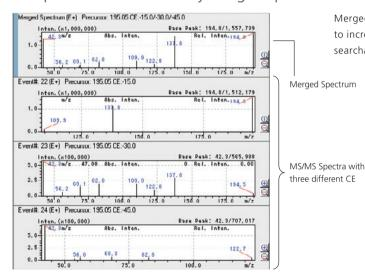


To accelerate customized method development, the 'Compound List Creation Tool' can be used to select specific panels of targets from the library for analysis by LC-MS/MS.





Synchronized Survey Scan (Including three Product Ion Scan events with three different CE)

Compound Identification by Merged Spectra



Merged Spectra using three MS/MS spectra with three different CE help to increase the confidence in reporting results by using library searchable spectra.





Report by Library Search Results with Merged Spectra

Remarks and Precautions

- 1. Shimadzu makes no warranty regarding the accuracy of information included in the database or the usefulness of information obtained from using the database
- 2. It is the user's responsibility to adopt appropriate quality control tests using standard samples to confirm qualitative and quantitative information obtained with the database.
- 3. LabSolutions LCMS Ver. 5.91 or later is required for this database.



Shimadzu Corporation www.shimadzu.com/an/

For Research Use Only. Not for use in diagnostic procedures.
This publication may contain references to products that are not available in your country. Please contact us to check the availability of these products in your country.

Company names, products/service names and logos used in this publication are trademarks and trade names of Shimadzu Corporation, its subsidiaries or its affiliates, whether or not they are used with trademark symbol "TM" or "®".

Third-party trademarks and trade names may be used in this publication to refer to either the entities or their products/services, whether or not they are used with trademark symbol "TM" or "®".

Shimadzu disclaims any proprietary interest in trademarks and trade names other than its own.

The contents of this publication are provided to you "as is" without warranty of any kind, and are subject to change without notice. Shimadzu does not assume any responsibility or liability for any damage, whether direct or indirect, relating to the use of this publication.