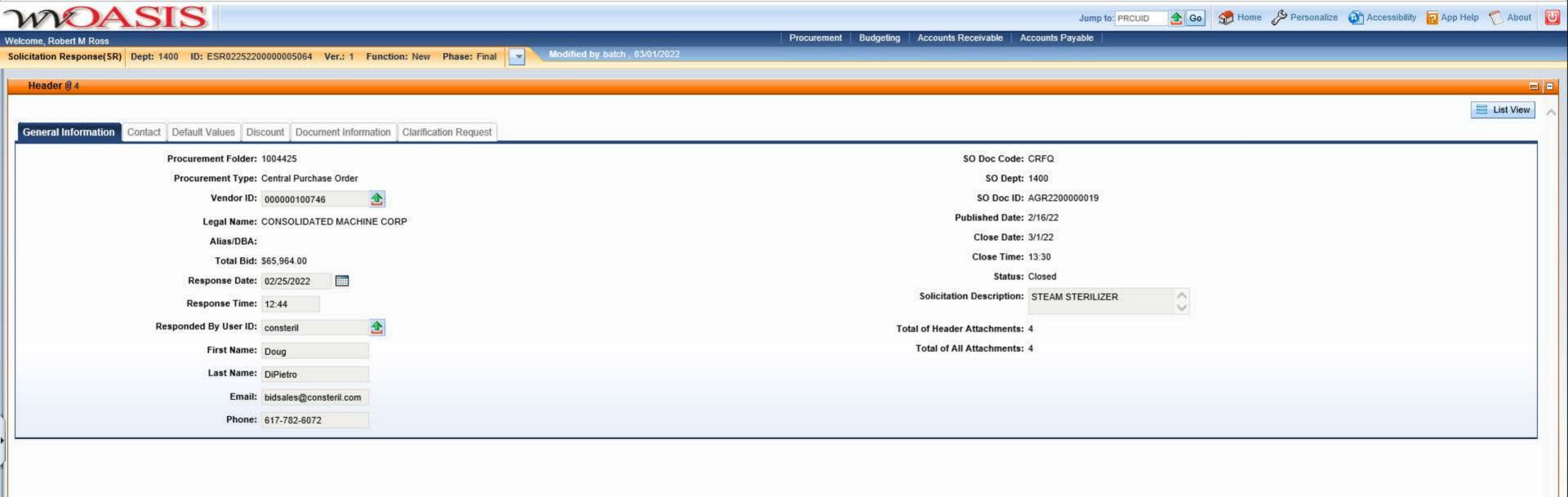



2019 Washington Street, East Charleston, WV 25305 Telephone: 304-558-2306 General Fax: 304-558-6026

Bid Fax: 304-558-3970

The following documentation is an electronically-submitted vendor response to an advertised solicitation from the *West Virginia Purchasing Bulletin* within the Vendor Self-Service portal at *wvOASIS.gov*. As part of the State of West Virginia's procurement process, and to maintain the transparency of the bid-opening process, this documentation submitted online is publicly posted by the West Virginia Purchasing Division at *WVPurchasing.gov* with any other vendor responses to this solicitation submitted to the Purchasing Division in hard copy format.





State of West Virginia Solicitation Response

Proc Folder: 1004425

Solicitation Description: STEAM STERILIZER

Proc Type: Central Purchase Order

 Solicitation Closes
 Solicitation Response
 Version

 2022-03-01 13:30
 SR 1400 ESR02252200000005064
 1

VENDOR

000000100746

CONSOLIDATED MACHINE CORP

Solicitation Number: CRFQ 1400 AGR2200000019

Total Bid: 65964 **Response Date:** 2022-02-25 **Response Time:** 12:44:26

Comments: Consolidated is offering its best pricing direct to the State of West Virginia.

Consolidated's current leadtimes are ~180 days ARO. This timeframe could shorten or lengthen between now and

time of award. Contact us if your project has particular timeframe requirements.

FOR INFORMATION CONTACT THE BUYER

Crystal G Hustead (304) 558-2402 crystal.g.hustead@wv.gov

Vendor
Signature X FEIN# DATE

All offers subject to all terms and conditions contained in this solicitation

 Date Printed:
 Mar 1, 2022
 Page: 1
 FORM ID: WV-PRC-SR-001 2020/05

Line	Comm Ln Desc	Qty	Unit Issue	Unit Price	Ln Total Or Contract Amount
1	Steam Sterilizer	1.00000	EA	51612.000000	51612.00

Comm Code	Manufacturer	Specification	Model #	
41000000				

Commodity Line Comments: Length of unit is 51" - all other unit dimensions meet specification; this should have no impact on users or

installation

Chamber size is 20"x20"x38" which is US manufacturer industry standard and most comparable to the vessel size

specified

Standard generator power for this model is 25kW. CSS can provide 30kW if desired for no additional cost;

Extended Description:

Steam Sterilizer

Line	Comm Ln Desc	Qty	Unit Issue	Unit Price	Ln Total Or Contract Amount
2	Water Treatment System	1.00000	EA	4117.000000	4117.00

Comm Code	Manufacturer	Specification	Model #	
41000000				

Commodity Line Comments: Produces 350 gpd, which is rated exceedingly higher than the max consumption rate for the sterilizer

Extended Description:

Water Treatment System

Line	Comm Ln Desc	Qty	Unit Issue	Unit Price	Ln Total Or Contract Amount
3	Installation	1.00000	EA	8500.000000	8500.00

Comm Code	Manufacturer	Specification	Model #	
41000000				

Commodity Line Comments: Includes:

De-installation of existing sterilizer, including disconnection of all utilities, and moving of sterilizer to location within the building for customer removal. Does not include replacement of any site-required equipment or removal of any

material.

Installation Level 3A: Includes uncrating, setting in place, leveling, final assembly, final utility connections, start

Extended Description:

Installation

Date Printed: Mar 1, 2022 Page: 2 FORM ID: WV-PRC-SR-001 2020/05

Line	Comm Ln Desc	Qty	Unit Issue	Unit Price	Ln Total Or Contract Amount
4	Shipping and Handling	1.00000	EA	1735.000000	1735.00

Comm Code	Manufacturer	Specification	Model #	
78121603				

Commodity Line Comments: Dock to dock LTL shipment

Extended Description:

Shipping and Handling

 Date Printed:
 Mar 1, 2022
 Page: 3
 FORM ID: WV-PRC-SR-001 2020/05



Sales Rep **Collin Sayde**

Sales Rep Phone # (201) 527-5315 Quote Date February 25, 2022 collin.sayde@daiscientific.com March 24, 2022 Sales Rep Email **Expiration Date**

Quote To:

West Virginia Department of Agriculture Crystal Hustead 60 C Industrial Park Rd Moorefield, WV 26836 (304) 558-2402 crystal.g.hustead@wv.gov

Ship To:

West Virginia Department of Agriculture Crystal Hustead 60 C Industrial Park Rd Moorefield, WV 26836 (304) 558-2402 crystal.g.hustead@wv.gov

14654-1

Quote #

We are pleased to submit the following quotation for your consideration:

Line	Description	Qty.	Extended Price
1.0	And deligant 2011 and 2011 and an experience of the state	4	ĆĘ4 642 00
1.0	Model 3AV: 20" × 20" × 38" chamber single door sterilizer with the following features:	1	\$51,612.00
	Selected Options		
	X1 Controls: Top Mount 7" Color Touchscreen, up to 50 programmable cycles		
	SteriNET Dataport - USB		
	Password Protection (up to 50 users & passwords) and Lockable Cycle Parameters		
	Thermal Printer		
	Controls: 110 Volts, 60 Hz (Standard)		
	Controls Mounted on Left Side 316L Stainless Steel Chamber with Carbon Steel Jacket		
	Standard Finish (Passivated Chamber)		
	ProGEN Model Integral Electrically Heated Steam Generator - 25 KW Generator: 208 Volts, 3 Phase		
	Automatic Generator Blowdown With Motorized Ball Valve		
	Hi-Vacuum System with Water Ejector (MINIMUM 45 psi dynamic water required) Brass, Bronze, and Copper Piping		
	EZ-Glide Vertical Sliding Door with Non-Stick Gasket		
	Automatic Power Door		
	Cabinet Mounting with Stainless Steel Front and Side Panels (Standard)		
	WaterEco® Water Conservation & Monitoring System		
	Automatic Jacket Blowdown for Liquids Cycle		
	Whisper-Quiet On-Board Air Compressor (Supplied if house air is not available)		
	Emergency Stop Button		
	Loading Cart, Transfer carriage, and chamber tracks		
	Standard Features		
	EcoCalendar & Auto Idle Shut-Off capability for energy efficient control of steam		
	ASME (American Society of Mechanical Engineers) U-1 Code Stamping		
	1/2" Thermocouple Port		
	UL, cUL Listed		
	End-of-Cycle Vacuum Drying		
	Fully Opening Front Service Panel		
	CSS Starter Kit including C3 cleaner and scrubbing pads, a pair of autoclave gloves,		
	printer paper and printer ribbon (if applicable), and electronic manuals		

Additional Options













1. 1	WPS-1200-RO Reverse Osmosis Water Filtration System - 40 gallon tank	1	\$4,117.00
	Subtotal - Additional Items fo	r Line 1	\$4,117.00

\$8,500.00

Quotation Notes

Standard generator configuration for this model is 25kW. If 30kW is required, this can be provided at no additional cost. Specify when ordering.

Comparable vessel size of 20x20x38 is being provided in lieu of specified vessel. This size is an industry standard and will provide users the same experience.

Pricing Summary	
Total Base Configuration Price	\$51,612.00
Additional Options Total	\$4,117.00
Installation Total	\$8,500.00
Shipping & Handling: Prepay & Add	\$1,735.00
Additional services such as liftgate, inside delivery, or guaranteed shipments not included unless otherwise specified. Please contact Consolidated if additional services are required.	

Grand Total: \$65,964.00

Thank you for your interest in Consolidated Sterilizer Systems! For questions about your quotation, please contact your sales representative, Collin Sayde, at (201) 527-5315.

Consolidated recommends a Preventative Maintenance inspection by an authorized service team once every 300 cycles or once per year, whichever comes first. For more information on preventative maintenance please visit our website https://consteril.com/support-and-services/sterilizer-maintenance/ or contact your sales representative.

Terms and Conditions:

- *Domestic Quote Terms/Warranty: https://www.consteril.com/domestic-quote-terms-and-conditions/
- *International Quote Terms/Warranty: https://www.consteril.com/international-quote-terms-and-conditions/

Quotation does not include applicable Sales/Use taxes. The purchaser will be invoiced for such taxes unless exempt.













Please email purchase orders to sales@consteril.com - Purchase orders must reflect our remit-to address to be accepted. Please remit payment to: 3 Enterprise Road, Suite C, Billerica, MA 01821













Models		
3AV (20" x 20" x 38")		
26AV (26" x 26" x 39")		
26BV (26" x 26" x 49")		

EZ-Glide™ Lab Series Steam Sterilizers **General Specifications**

General Specification

Steam Sterilizer, EZ-Glide™ Vertical Sliding Door, Single Chamber, Double Wall

Consolidated EZ-Glide™ Series Sterilizers are designed to sterilize at temperatures between 212° F and 275° F* (100° C and 135° C*) through the use of steam. Choose a stainless steel vessel construction in a variety of sizes and programmable control options for pre-vacuum or gravity operation. Consolidated sterilizers offers a range of performance options to meet the most demanding applications in clinical, animal and life science, biotechnology, pharmaceutical, and commercial/industrial applications.

Features and Benefits

Simplified Maintenance, Low Cost of Ownership.

All Consolidated sterilizers are manufactured in the USA and built from commonly available parts to allow quick and cost effective field-level service and maintenance.

Serviceability.

Easy access to replaceable components, local component availability and common electrical and plumbing parts permit qualified facility or area service companies to maintain the sterilizer.

Control Flexibility.

A choice of programmable controllers allows a broad range of performance functions, complete with alarm, monitoring and communications required for internal or third-party compliance.

Performance Cycles—Basic to Advanced.

The fully-jacketed sterilizer design permits vacuum and pressure control when configured for pre-vacuum, postvacuum, and more sophisticated functions such as air-overpressure. Consolidated sterilizers are ideal for sterilizing wrapped and unwrapped goods, liquids, waste, and other applications.



Green and Environmentally Friendly.

Unique, new technologies reduce water and energy consumption without compromising performance.

Table of Contents

Model Sizes and Weights	2
Sterilizer Construction	2
Sterilization Cycles	6
Options	8
Accessories	9
Validation and Installation	9
Preventative Maintenance	10
Footprint Drawings	11
Utility Information	13



Consolidated EZ-Glide™ Series Sterilizers are available in single door models. A versatile control system offers a range of performance options to meet the mostdemanding applications in clinical, life science, biotechnology, pharmaceutical, and commercial/industrial applications. Model 3AV-X1 shown with X1 $^{\text{TM}}$ programmable logic controller

^{*} Exact upper temperature limit is model specific and may vary depending on model and/or options. Contact Consolidated for a solution tailored to your requirements.

MODEL SIZES & WEIGHT

Summary Selection Chart

Model	Chamber Dimensions	Volume	Ship Weight	Overall Dimensions
	(wxhxf-b)	(cu. ft./ liters)	(lbs/kg)	(wxhxf-b)
Sliding Door Model				
3AV	26AV 26BV			
3AV	20" x 20" x 38"	8.8 cu. ft.	1,650 lbs	39.375" x 71" x 47"
	50.8 x 50.8 x 96.5 cm	249 liters	750 kg	100 x 180.3 x 119.4 cm
26AV	26" x 26" x 39"	15.25 cu. ft.	2600 lbs	46.375" x 77.25" x 54"
	66.04 x 66.04 x 99.1 cm	431.8 liters	1179 kg	117.8 x 196.2 x 137.2 cm
26BV	26" x 26" x 49"	19.2 cu. ft.	2850 lbs	46.375" x 77.25" x 64"
	66.04 x 66.04 x 124.5 cm	543.7 liters	1293 kg	117.8 x 196.2 x 162.6cm

High Performance Sterilization

Consolidated sterilizers are used in a wide range of applications including clinical, animal and life science, biotechnology, pharmaceutical, and commercial/industrial markets.

Consolidated sterilizers are suitable for conventional or prevacuum sterilization for quality control, safety and regulatory compliance. In addition, all units can be customized to suit any unique requirements and applications of a particular facility.

Consolidated uses only commonly-available, open-source parts in all phases of sterilizer design and construction, thereby permitting quick, economical and locally-managed service throughout the life of the product. With maximum uptime engineered into the product, Consolidated sterilizers offer a superior return on investment as demonstrated through thousands of installations worldwide.

STERILIZER CONSTRUCTION

Sterilizer Chamber

Consolidated steam sterilizer vessels are manufactured with an inner chamber and a full outer jacket. The inner chamber is available in type 316L stainless steel construction. Jacket construction is available in carbon steel, type 304L stainless steel or type 316L stainless steel. Material selection is directly related to the chemical properties of available water supply and intended application. All vessels with type 316L stainless steel inner chambers are polished to a high luster finish and passivated. Sterilizers are equipped standard with a 1/2" NPT port for use with validation or process measurement. Pressure vessels are welded in compliance with ASME Section VIII, Division I.

EZ-Glide™ Sliding Door

- The EZ-GlideTM sliding door steam sterilizer simplifies chamber access with a sliding counterbalanced door that seals safely against an air actuated non-stick gasket.
- The gasket is recessed into a precision-machined slot and will maintain a secure seal even in the event of a total utility loss. The gasket is easy to replace and does not require special tools or lubrication.
- The door sealing mechanism includes redundancy for added security; a safety lock prevents the door from opening if the chamber is under pressure.
- Ergonomic benefits include a wide-grip handle and smooth, vertical open/close action on a counterbalanced assembly that is easy-to-operate with one-hand access.
- Standard configuration is manual operation. One-touch, automatic power door configuration is available as an option.

- Safety features
 - Low closing force, can be stopped with minimal effort.
 - Powered door is closed using a push and hold button.

Chamber Door and Gasket System

Consolidated's sterilizer doors are designed with redundant, independent mechanical and software features to ensure maximum safety. Door design specifications meet all ASME code requirements.

- Door engagement is clearly visible to confirm closure.
- An electrical door switch ensures that the door is fully closed and locked prior to the start of the cycle. If the signal is lost during a sterilizing cycle, the cycle is automatically aborted.
- The door is mechanically locked during a cycle to prevent inadvertent opening.
- Abrasion resistant, low-friction, non-stick sealant on gasket prevents door jams and extends gasket life.

Component

- Piping, fittings, and valves are available in stainless steel or brass/bronze. All parts and components subject to repair are publicly available (i.e. non-proprietary) from open market sources, including controls, valves and fittings.
- Safety relief valves and drains are integral to the plumbing configuration.
- Baffled steam inlets minimize direct condensate on the load, reduce load wetting, and help assure proper steam uniformity within the chamber.
- Cabinet insulation retains heat and minimizes heat loss (see Table 10) to the room. The sterilizer jacket and all steam service piping include a minimum 1" fiberglass-based insulation.
- On units equipped with steam generators, a manual reset pressure switch is included to back up the safety relief valve by automatically shutting down the steam generator if an overpressure condition exists.
- Easy-to-read pressure gauges ensure simple and safe operation.
- Other components required for the intended application may include a steam generator, vacuum pump, water ejector, etc. depending on the options chosen.

X1™ Control and Monitoring System

Consolidated offers a state-of-the-art control system built from industry standard, open source components for international availability of parts and service. Consolidated's $X1^{\mathsf{TM}}$ controllers offer proven reliability, based on an industrial PLC platform programmed specifically for Consolidated's sterilizers, complete with modern user interface and an intuitive touchscreen display (see chart on page 5).

- Permits industry standard and custom sterilizer cycles.
- Simplifies operation with intuitive operator interfaces.
 Optional features allow the operator to add favorite shortcuts for frequently-used cycles and prevent users from modifying sterilization parameters on individual cycles.
- Assures quality control and process integrity.
- Features sterilizer cycle quality reporting and optional printed documentation.
- Internal battery retains all data in memory for at least 6 months.

Alarms

Detailed performance and function alarms are included with the X1TM controller, as well an alarm history report visible on the touchscreen. Standard safety alarms are included in all Consolidated sterilizers. Process alarms are documented and communicated both audibly and visually.

Service and Preventative Maintenance Reminder Alerts will be



displayed on the touch screen and printed at adjustable use-based or time-based intervals. If desired, this functionality can be disabled.

Cycle Safeguards

The following cycle safeguards help assure safe operation.

- No cycle can start unless the door is properly closed and locked.
- Control inputs automatically reject incorrect cycle parameters.
- Chamber gauges are installed on the operating end of the sterilizer to display pressure in psig and vacuum in inches-Hg.
- Exhaust is automatically condensed and cooled to a safe drainage temperature.
- Multi-rate liquid exhaust allows users to select an exhaust rate above and below an adjustable temperature set-point.
 This prevents boil-over of liquids and reduces total cycle time.
- Emergency Stop button cuts power to all 120VAC outputs and stops all processes.

Calibration

All temperature and pressure sensors on the sterilizer can be calibrated using an intuitive three-point calibration method.

Printer

A thermal printer is integrated into the main control panel. Printout includes all important information regarding the sterilization cycle recorded at user-defined intervals. Information includes: operator identification, cycle type, cycle parameters, cycle phase, time, chamber pressure and temperature, alarms or messages and cycle completion status.

Electronic Data Storage via SD/USB

Cycle data is stored on a non-volatile flash memory device and saved in CSV format. The flash memory device can be used to transfer the data to other computers or tablets. The user can use the data to create graphs and perform data analysis. This feature allows users to extract Raw Cycle Data (Time, Temp, Pressure), Cycle History (User ID, Cycle Name, Time, Temp, Alarm Code, Cycle Result), and Duplicate Cycle Data (an electronic copy of the paper print-out).

Steam Sources

Consolidated sterilizers can operate on house steam or steam produced by integral or remote steam generators. Incoming water quality is always a primary consideration in selection of a steam generator (see Table 9).

Selection of the steam source is based on facility steam availability and other factors associated with sterilizer use and throughput.

House Steam

In most situations standard house steam, when available, is adequate. An inlet steam filter may be required to clean the steam prior to injection into the sterilizer plumbing system.

Electric Steam Generator

When house steam is not available, an electric boiler may serve as the steam source. Higher wattage generators produce a higher rate of steam to the chamber. Standard voltages available are 208, 240, 380, 480. Three-phase or single-phase voltage connections are available.

• Integrated Boiler

Consolidated can provide an integral (fits under the sterilizer chamber) steam generator up to 45 kW.

A standard steam boiler, constructed of carbon steel, is utilized on units fed with tap, softened or RO water. (See Table 9 for water quality requirements).

A clean steam boiler, constructed of type 316L stainless steel, is required when the feed water quality is >1 $M\Omega$ •cm. This option typically requires that the sterilizer be constructed with a stainless-steel chamber, jacket, and plumbing.

• Remote Boiler

Steam generators larger than 45 kW are typically too large to fit beneath the sterilizer chamber and must be remote mounted. Remote boilers are available up to 180 kW.

Electric/Steam Combination

Sterilizers can be configured to accommodate both house steam and an integral electric generator. This feature allows for easy switching between either steam sources.

Steam-to-Steam Generator

A steam-to-steam generator provides clean steam to the sterilizer from a DI water source. A 316L stainless steel heat exchanger uses a house provided steam source and condensate return line to generate steam without the use of 3-phase power. This is useful when clean steam is required, but 3-phase power is not available. Generators can be provided integral to the sterilizer footprint.

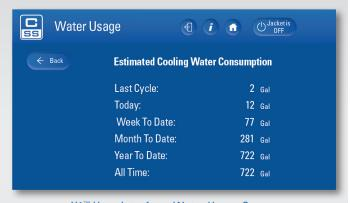
Generator Blowdown

In facilities where water quality is poor, a generator blowdown function is required to flush impurities from the system and prevent collection of contaminants on the heating elements. The blowdown function can be initiated manually or ordered as an automatic blowdown function if desired.

Sustainable Features (Included with Every Autoclave)

Water Conservation & Monitoring System

All units are equipped with an integral WaterEco® water saving system that cools effluent discharge temperature (to drain) to less than 140° F (60° C) while keeping water consumption to a minimum (reduces cooling water by up to 90% over conventional sterilizers). This system also monitors, measures and reports quenching-water consumption through the touch screen.



X1[™] User-Interface: Water Usage Screen

CoCalendar™ Output Description:

The X1 controls are equipped with a calendar-based automatic start-up and shut-down feature known as EcoCalendar. This feature helps minimize utility consumption and HVAC load through a software controlled, automatic steam shut-off program. Utilities can be programmed for automatic start-up and shut-down based on time of day and day of the week.

Auto Idle Shut-Off

Like the EcoCalendar, this feature helps save energy by shutting the autoclave off when not in use. It functions similarly to a "sleep-mode" for your home computer. Simply set the desired idle time and the autoclave will enter Sleep Mode after the set idle time has elapsed.

EcoJacket automatically lowers the temperature of the sterilizer jacket in between cycles, reducing steam and water usage, as well as heat-load to the room



- A. Hinged front panels for easy access
- B. EZ-Glide™ vertical sliding door
- C. ProGEN™ electric steam generator (optional)
- D. X1[™] control column

Model 26AV (Front View) Service access panels on left- and right-hand hinges place all interior components and plumbing within easy reach and front access. Controls, printers, communications, electrical, mechanical and plumbing circuits are positioned for proactive maintenance.

Sterilizer Mounting

Consolidated sterilizers are available for installation as floor-standing cabinet-enclosed units with a stainless-steel superstructure to conceal plumbing and wiring. These sterilizers are also available for installation as recessed into one wall. Hookups for utility connections can be located anywhere on the unit as required, however house connections must be within 5 feet of the unit unless otherwise specified prior to installation.

Air Removal

Depending on the application and required cycle, air removal may be achieved by gravity displacement or mechanical assistance through vacuum for pre- and post-cycle use as required.

 For gravity air removal, the bouyancy of steam is used to displace the air.

- For pre-cycle vacuum, Consolidated offers a choice of a water-ejector vacuum system, or a water-minimizing liquid ring pump.
- For post-cycle vacuum where drying assistance is desired, the sterilizer can use a water-ejector vacuum system or a water-minimizing liquid ring pump.
- Following completion of the post-vacuum function and throughout return to ambient pressure equilibrium, the returning air is filtered through a 0.3 micron bacteriaretentive HEPA filter.

Shelving

Various shelving options are available upon request. Please see Accessories section on page 9 for further details.

Water Quality Compatibility (Stainless Steel vs. Non-Stainless Selection)

Materials that contact the water supply to the sterilizer, including the steam generator, water-cooled devices, water-actuated accessories, valves and piping must be compatible with the purity of the water. See Table 9.

- If deionized or distilled water or water with a purity greater than 1 MΩ•cm is supplied, then all such points of contact must be of stainless steel construction.
- If softened water, water purified by reverse osmosis or tap water with purity of less than 0.2 MΩ•cm is supplied, then such points of contact must be of carbon steel, bronze or brass construction, as appropriate.

Compliance and Certifications

Depending on desired application, Consolidated sterilizers can be certified for compliance to the following standards for performance and safety.

- Buy America Act compliant
- ASME (American Society of Mechanical Engineers): Section VIII, Division I (Unfired Pressure Vessel) code.
- ASME: Section I Code (Miniature Boilers).
- ASME: CSD-1 Code (Controls and Safety for Boilers).
- CRN (Canadian Registration Number): requirements for pressure vessels.
- IEC (International Electrotechnical Commission):
 EN 61010-1:96—Safety requirements for electrical equipment for measurement, control, and laboratory use.
 EN 61010-2-041:96—Specific requirements for steam autoclaves.
- UL and cUL (Underwriters Laboratory): Standard 61010-1 and 61010-2.
- US NEC (National Electrical Code) and National Plumbing Code: NFPA-70.
- EN ISO 17665-1: 2006(R2016)—AAMI (Association for the Advancement of Medical Instrumentation) Industry Standard for Moist Heat Sterilization.
- 21 CFR Part 11 (US Code of Federal Regulations, Section 21—Food and Drugs; Electronic Records; Electronic Signatures).
- ANSI/AAMI ST-8: Hospital Steam Sterilizers.

Consolidated Sterilizer Systems — The $X1^{\text{TM}}$ Control System

Consolidated's X1TM controllers offer proven reliability, based on an industrial PLC platform programmed specifically for each Consolidated sterilizer based upon the application. The X1 control system has an intuitive user interface with modern touchscreen display and can be equipped with up to 50 programmable cycles. The entire system is built from industry-standard, open-source components for international availability of parts and service.

Operator Interface	
Display	7" (17.8 mm) Widescreen Color Touchscreen
Resolution	WVGA 800 x 400

Industry Standard Sterilizer Cycles		
Gravity	• Liquid	
Optional Sterilizer Cycles		
Pre-Vacuum	Bowie-Dick (Air Removal Test)	
Liquid with Controlling Load Probe	Vacuum Leak Test	
F _o with Controlling Load Probe	Air-Over-Pressure	
Low Temperature (Isothermal)	Steam-Air Mix	
Continuous (Product Lifecycle Testing)	ATF Bioreactor	
Rapid Cool	• USP 660	
Temperature/Pressure Ramping	Customized to Application	

Sterilizer Control	
Configurable Cycle Parameters	Standard
Improper Parameter Rejection	Standard
E-Stop	Standard
Three Point Calibration of Sensors	Standard
Automatic Condensate Exhaust Management for all Cycles	Standard
Battery Backup of Program, Memory, & Configuration Data	Standard
Ability to Favorite Cycles	Standard

⚠ Green Features	
WaterEco® Water Conservation & Monitoring System	Standard
Energy Saver EcoCalendar for Scheduled On/Off Steam Supply	Standard
Auto Idle Shut-Off	Standard
EcoJacket	Standard

Security and Process Integrity	
Multi-layered Password Security for Manager and Service	Standard
Ability for Manager to Lock Cycle Configuration	Standard
User Traceability Password Protection	Standard
Up to 50 Usernames and Passwords	Standard

Documented Cycle Data Information	
User Defined Cycle Name	Standard
Start Time and Date	Standard
Cycle Type	Standard
Chamber Temperature/Pressures	Standard
Cycle Summary	Standard
Operator ID (If Applicable)	Standard
Cycle Set-Points and Parameters	Standard
Alarms	Standard

Visual and Audible Alarms	
Cycle Complete, Sensor Failure, Over Temperature, Under Temperature, Over Pressure, Time Limit, Door Seal	Standard
Alarm History Report on Touchscreen	Standard
Preventative Maintenance & Service Reminders	Standard

System Monitoring and Data Storage	
Thermal Printer	Standard
Electronic Data Storage via SD/USB	Standard
Dry Contacts for Door Open, Alarm Condition, and/or Sterilizer On	Optional
SteriNET™ Connex (Remote Troubleshooting) via Ethernet	Optional

Sterilization Cycles

Consolidated sterilizers can be easily configured for numerous cycles and functions. Each cycle is customizable to meet user specific requirements. All cycle parameters are easily viewed prior to and during the cycle run. The following cycles are pre-configured and installed on all sterilizers:

Gravity

The gravity cycle uses gravity to displace the air in the chamber with pressurized steam. This cycle is used mainly for unwrapped and nonporous goods. The operator may select a sterilization temperature anywhere between 212° F and 275° F* (100° C and 135° C*), as well as sterilization time and dry time (see Figure 1).

Liquid

The liquid cycle prevents boil-over when vented liquids are sterilized. The controller is factory-configured to automatically release steam pressure at an adjustable exhaust rate. The operator may select a sterilization temperature anywhere between 212° F and 275° F* (100° C and 135° C*), as well as sterilization time (see Figure 2).

Automatic Jacket Blowdown is standard on all sterilizers and is activated during liquid cycles. This feature is used to exhaust steam in the chamber as well as the jacket to prevent liquid loads from boiling over. Factory installed.

Additional Sterilization Cycles (available upon request)

Gravity with Post-Vacuum Drying

This cycle draws a vacuum following sterilization and significantly decreases drying time. Post-vacuum is usually used for wrapped goods, fibers, rubber, bedding, glassware and similar loads. The operator may select a sterilization temperature anywhere between 212° F and 275° F* (100° C and 135° C*), as well as sterilization time and dry time (see Figure 3).

Liquid with Load Probe

This cycle uses a temperature probe placed within the liquid load to detect, display and print temperature. Applications include sterilization of temperature-sensitive liquids or large volume liquid sterilization (i.e. >2 liter flasks).

Pre-Vacuum

This cycle performs a series of steam pulses and vacuum draws prior to sterilization to assure that air has been removed from the load. This also permits the ability to vacuum dry. The number of pulses, pulse steam pressure, vacuum pulse pressure, sterilization time and temperature, and dry time are customizable for each cycle (see Figure 4).

Bowie-Dick (Air Removal Test)

Available on pre-vacuum units only. This air-removal test cycle validates the vacuum function using ad hoc test packs as per requirements listed in AAMI ST-8.

Vacuum Leak Test

Available on pre-vacuum units only. This cycle provides easy verification of vacuum depth, vacuum seal and chamber piping integrity. Detects leaks greater than 1 mmHg (1 Torr) per minute.

Air-Over-Pressure

This cycle uses compressed air to maintain chamber pressure at or above the sterilization pressure until the liquid has cooled to a user adjustable temperature. This is useful for small volumes of liquid susceptible to boil-over (see Figure 5). Air is provided using a house air source.

Low Temperature

Typically used for temperature-sensitive goods, this function creates a zero-pressure, temperature only cycle between 190° F and 212° F (88° C and 100° C). Often referred to as an isothermal or inspissation cycle.

Rapid Cooling

Useful for rapidly cooling liquid media via an interior water spray mechanism or jacket quench, post-sterilization.

F. Cycle with Load Probe

Useful for heat-sensitive liquid media. Sterilization begins when temperature reaches $212^{\circ}F$ and is completed when the desired F_0 set-point is reached. F_0 is adjustable.

Temperature/Pressure Ramping

Allows the user to specify a) the amount of time it takes for the load to rise to sterilization temperature/pressure and b) the amount of time it takes to exhaust the sterilizer chamber post-cycle. Ideal for loads that are sensitive to rapid pressure changes.

Continuous/Product Life Cycle Testing

Any sterilization cycle can be programmed to be continuously repeated (number of times is adjustable) without any input from the operator. Used for product lifecycle testing.

Steam-Air Mix

Useful for liquid-filled syringes or other sealed containers. Sterilization occurs at an elevated pressure relative to temperature. Extra pressure is achieved using a house air source.

ATF Bioreactor Cycle

The ATF bioreactor cycle is designed to permit the sterilization of hollow fiber filters while housed in bioreactors. ATF (Alternating Tangential Flow) is a technology used in the perfusion culture of mammalian cells, proteins and antibodies. This cycle incorporates a series of temperature ramps and hold times to prevent damage to the fiber filter.

USP 660 Cycle

The USP 660 cycle is used for sterilizing glass containers for pharmaceutical packaging as defined in the US Pharmacopeia in Chapter <600> Containers. Comes with load probe.

Custom Cycles

Custom cycles are available upon request. Please contact Consolidated to further discuss your application.

^{*} Exact upper temperature limit is model specific and may vary depending on model and/or options. Contact Consolidated for a solution tailored to your requirements.



Sterilizer Cycle Selection

Gravity. (Figure 1)

Steam flows through the sterilizer; temperature and pressure ramps slightly to a continuous flow purge.

The controller closes the exhaust valve and interior temperature and pressure ramp up to desired setpoint.

The program maintains dwell until desired time is reached, when pressure is released.

The interior is restored to ambient pressure although contents remain relatively hot.

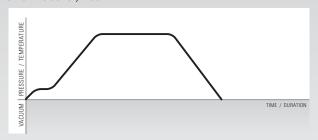


Figure 1: Gravity Cycle

Liquid. (Figure 2)

Steam flows through the sterilizer; temperature and pressure ramps slightly to a continuous flow purge.

The controller closes the exhaust valve and interior temperature and pressure ramp up to desired setpoint.

The program maintains dwell until desired time is reached. Pressure is gradually released to allow dissolved gases to reach equilibrium to prevent boil-over.

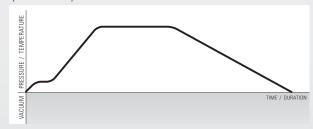


Figure 2: Liquid Cycle

Gravity with Post-Vacuum Drying. (Figure 3)

Steam flows through the sterilizer; temperature and pressure ramps slightly to a continuous flow purge.

The controller closes the exhaust valve and interior temperature and pressure ramp up to desired setpoint.

The program maintains dwell until desired time is reached, when pressure is released.

A vacuum system draws the interior atmosphere through ambient to negative pressure, accelerating drying time as programmed.

Once completed the vacuum is released and the load is restored to ambient pressure.

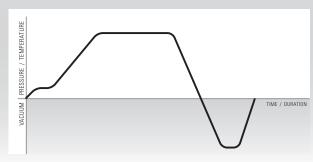


Figure 3: Gravity with Post-Vacuum Drying Cycle

Pre-Vacuum with Post-Vacuum Drying. (Figure 4)

Steam flows through the sterilizer; temperature and pressure ramps slightly to a continuous flow purge.

The controller closes the exhaust valve and interior temperature and pressure ramp to an intermediate setpoint without dwell.

A vacuum system draws the interior atmosphere to negative pressure to remove latent air from concealed pockets within the load.

The process is repeated per program and protocol. Following the final pre-vacuum pulse, the sterilizer ramps to desired setpoint.

The program maintains dwell until desired time is reached, when pressure is released.

If a post-vacuum program is used, the vacuum system draws the interior atmosphere through ambient to negative pressure, accelerating drying time as programmed, after which the vacuum is released and the load is restored to ambient pressure.

If a post-vacuum program is not used, the load is restored to ambient pressure.

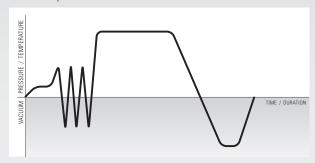


Figure 4: Pre-Vacuum with Post-Vacuum Drying Cycle

Liquid, Air-Over-Pressure. (Figure 5)

Usually used with smaller amounts of media to prevent liquid loss.

The air-over-pressure function operates identical to the liquid cycle except that pressurized air is injected to cool the load while maintaining pressure to displace steam.

After sterilization, air is injected, pressure is maintained, this prevents boil-over and minimizes evaporation.

Air pressure is then released and the load is restored to ambient pressure.

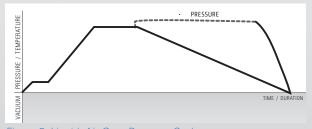


Figure 5: Liquid, Air-Over-Pressure Cycle

Options

Consolidated offers a range of options and accessories to optimize and customize your sterilizer, to meet requirements for internal or third-party compliance, and to improve workflow. Options are factory installed and must be specified when ordering. For further information about available options and tailoring your sterilizer to meet your needs contact Consolidated.

Sterilizer Configuration Options

Chamber Finish

Chambers can be provided with a passivated and electropolished and/or high polished (mirror finish) to less than 10Ra interior surface.

Interior Chamber Tracks

Chamber tracks may be installed into the sterilizer to permit use of an existing CSS cart & carriage or use with a future cart and carriage. Chamber tracks must be factory installed.

Controller Mounting

Sterilizer control system for Model 3AV is top-mounted. For Models 26AV and 26BV, controls may be mounted on left or right side, or remote-mounted on an adjacent wall.

Plumbing Side

Depending on the area surrounding the autoclave, and to make it easy for your service team, choose the desired location (left or right side) of the sterilizer's components and piping.

Stainless Steel Piping

Upgrade from brass/bronze piping & components to type 316 stainless steel for all product wetted surfaces.

Rollers

Sterilizer mounted on rollers for ease of installation, placement and service. When service clearance is limited, sterilizer may be moved for greater accessibility. Available only on 3AV without seismic anchoring.

Other Options:

Add your organization's logo to the autoclave, add additional shelving, add extra sampling ports, request a custom frame width, and many more!

Generator Options

Steam Generator

For installations where house steam is not available, a variety of integral or remote mounted steam generators are available in both carbon steel and 316L stainless steel construction. Consolidated will assist with selection according to site preparation requirements. Generators are available in electric, or steam-powered configurations. Integral generators

are factory installed and must be specified when ordering

Automatic Generator Blowdown

Recommended to remove accumulated impurities from the steam generator when used with low quality incoming water.

Water and Energy Saving Options

Steam Sterilizer Water Conservation & Monitoring Systems

The Consolidated WaterEco® Systems reduce water consumption to the autoclave by up to 99%. All WaterEco® systems communicate with the sterilizer control system to provide real-time data for cooling water consumed per cycle, day, month, and year. The system also triggers an alarm (displayed on the touchscreen, printout, and history report) if the waste temperature exceeds set-point or if there is a sensor failure. Factory or field installed. Available on gravity and pre-vacuum units in the following configurations:

- WaterEco®: This device is included on all Consolidated sterilizers and reduces cooling water usage by up to 90%.
 In addition to saving water, it monitors water consumption through the touchscreen display. The system is designed to cool effluent using a minimal amount of cold water, air, and previously cooled effluent.
- WaterEco® Plus: Reduces cooling water consumption by up to 99% through a stainless steel heat exchanger that utilizes a facility chilled water supply. This system virtually eliminates once-through cooling water.
- WaterEco® Vac Plus: This full recovery system reduces water consumption by the vacuum and cooling systems by up to 99%. Designed to integrate with pre-vacuum autoclaves when facility chilled water is readily available. This system is the best solution to minimize water consumption.

Jacket Steam Return

Sterilizer is configured with a jacket steam return connection port. This helps save energy and reduce steam consumption by returning sterile steam from the jacket back to the "house" facility boiler through a user-supplied condensate return line. For house steam units only.

Form C Dry Contacts — Hood Control

This feature integrates the sterilizer with a local canopy hood to reduce unnecessary venting of conditioned air. Form C Dry Contacts signal your building automation system to power-down the hood when the door of the autoclave is closed.

System and Data Monitoring

Cycle Alerts

Consolidated autoclaves can be configured to send alerts via text or email for messages such as "cycle over" or "cycle aborted."



SteriNET® Remote Monitoring and TroubleshootingSteriNET® Connex permits Consolidated engineers to provide quick, accurate and economical offsite

diagnosis of operation problems through an Ethernet connection. This option is ideal for facilities located in remote areas where service assistance is hours or days away. This option includes one year of free, remote-transmitted software upgrades from the Consolidated technical support center.

Form C Dry Contacts

Offers dry connection to building monitoring system. Specify desired outputs when ordering: door open/close, power on/off or sterilize alarm conditions.

Probe and Access Port Options

Load Probe

Includes a temperature probe with lead wire permitting placement in the load to be sterilized such as liquid, red-bag or other. Sterilization cycle time is based on load temperature instead of chamber temperature. Factory installed.

Multi-Probe Sealing Gland

Multi-port gland permits safe installation of thermocouples or other probes inside the chamber. Factory installed. Specify desired quantity and location when ordering.

Validation Port

All CSS sterilizers are equipped standard with one 1/2" NPT opening into the chamber. An additional port of up to 1" NPT or 2" tri-clamp may be added.



Safety Options

Flood Switch

In the event of excessive liquid in the chamber or jacket, an alarm will sound and a message will be displayed warning the user about the flood condition. Factory installed.

Seismic Anchorage Details

May be required to meet building codes in seismically active areas. Contact your facility manager to determine if required. If ordered, Consolidated will provide anchor attachment points and suggested seismic anchorage details.

Vertical Door Options

Integral Air Compressor

If a facility compressed air source is not available, compressed air for the the EZ-Glide door and gasket can be supplied by an integral whisper quiet air compressor. Air-Over-Pressure and Steam-Air Mix cycles require facility provided compressed air.

Power Door

EZ-Glide sterilizers may be equipped with an automatically opening and closing powered door. Door is counterweighted to ensure motion is smooth, controlled and low force for safe and efficient operation.

Accessories

Water Purification System

High-purity water purification systems are available for facilities that do not meet the minimum water purity requirements (see Table 9) or that require clean steam. Specify when ordering.

- Option 1: A reverse osmosis (RO) water filtration system designed to pre-treat autoclave feed-water can be supplied (Model WPS-1200-RO).
- **Option 2:** If deionized water is required for clean steam generation, an RO/DI system that incorporates extra filtration to produce Type II deionized water (>1 M Ω resistivity) can be supplied (Model WPS-1200-DI).

Shelving

Shelves and racks are constructed of electro-polished type 316L stainless steel. Specify when ordering.

- **Option 1:** One (1) stationary full-length wire-grid bottom shelf and one (1) upper stationary shelf suspended in the middle of the chamber on shelf brackets.
- Option 2: One (1) stationary full-length wire-grid bottom shelf and two (2) upper stationary shelves suspended on two evenly spaced shelf brackets.
- **Option 3:** One (1) extendable full-length wire-grid bottom shelf and one (1) upper extendable shelf suspended in the middle of the chamber on shelf brackets.
- Option 4: One (1) extendable full-length wire-grid bottom shelf and two (2) upper extendable shelves suspended on two evenly spaced shelf brackets.

Loading Cart & Transfer Carriage

A loading cart, mounted on rollers, with two stainless steel shelves and a wheeled transfer carriage. The transfer carriage mates to guides on the interior chamber tracks to ease loading and unloading of sterilization loads up to 500 lbs evenly distributed. Chamber tracks must be configured in chamber at time of build to utilize loading cart and carriage; specify when ordering.



Uninterruptible Power Supply (UPS)

Allows the control system to remain on in the event of a brief power loss or brownout. Specify when ordering.

Sump Pump

Required when gravity drain is not available. Provides positive pump to remove condensate effluent to hard-plumbed drain. Specify when ordering.

Steam Inlet Filter

Recommended to clean dirty steam (i.e. remove particulates) from facility steam sources. Specify when ordering.

Validation

Validation protocols and/or execution of protocols is available from Consolidated for new or existing autoclaves. Steril-QTM Validation Services & Documentation includes an array of documentation, tools and expertise required to successfully qualify and validate an autoclave within accepted protocols that comply with the current USA and international standards for steam sterilization as set forth in ISO 17665. The various protocols and services include:

- Installation Qualification (IQ): Provides documented evidence that the equipment has been built and installed to specification, and that all supporting services (i.e., utilities such as electricity, water, and steam) are available and connected properly.
- **Operation Qualification (00)**: Provides documented evidence that the sterilizer operates in accordance with design specifications.
- Performance Qualification (PQ): Documents the sterilizer's ability to achieve the desired outcome (i.e. sterilization of specific loads when operated in accordance with predefined operating procedures).
- Steam Quality Testing (SQ): Documents the suitability of the steam delivered to the chamber, ensuring compliance with the requirements of ISO 17665. A successful test result ensures a predictable level of process lethality.
- Factory Acceptance Testing (FAT): Evaluates the sterilizer after assembly to verify that its operation complies with design specifications prior to shipment from Consolidated's corporate headquarters.
- Onsite validation and execution of protocols as well as cycle development services are available. For more information see the Autoclave Validation E-Book.

Site Preparation and Utilities

General

Utilities of ample capacity required for operation of the sterilizer shall be provided at the place of installation at the facility. Key considerations include electric power availability, steam source, water type and flow capacity, and compressed air (if air-over-pressure or steam-air mix cycle is desired). For information on required utilities and locations refer to the sterilizer architectural drawings and Tables 3–6, 9.

- Drain and ventilation considerations include wastewater and the facility HVAC system.
- Clearances include door and cart allowances, recommended 18–24" for access to plumbing, adequate load-bearing capacity of floor at installation site, and biointegrity.
- Consider the location of sprinklers, smoke detectors, and canopy capture hoods.
- Contact Consolidated or your Consolidated sales representative for planning and selection assistance.

Installation

Consolidated offers a choice of installation options to accommodate the facility schedule. In general, Consolidated can arrange for any of the following installation preferences:

- Level 1: Sterilizer start-up and user training.
- Level 2: Sterilizer uncrating, setting in place, leveling, final assembly, start-up, and user training.
- Level 3A: Sterilizer uncrating, setting in place, leveling, final assembly, final utility connections, start-up, and user training.
- Level 3B: Receiving the shipment, sterilizer uncrating, setting in place, leveling, final assembly, start-up, and user training.
- Level 4 (Turnkey): Receiving the sterilizer, uncrating, setting in place, leveling, final assembly, final utility connections, start-up, and user training.
- Installation Supervision: Consolidated will supervise on-site installation work performed by facility designated labor.

Preventative Maintenance

At Consolidated, we believe that sterilizers should be easy to use, service, and maintain. To maximize uptime and keep your equipment in peak condition, we offer SterilCARE™ service plans and PartsPAX solutions to simplify autoclave maintenance.

Parts

Consolidated offers the convenience of three PartsPAX for both the steam sterilizer and integral steam generator. Each PartsPAX includes the recommended certified components to keep the sterilizer working reliably and safely over time.

- Safety PAX: Includes components that ensure your autoclave is running safely. Recommended to be changed out annually regardless of number of cycles.
- Performance PAX: Includes all essential components to ensure the sterilizer is running smoothly. Recommended to be changed out every 300 cycles.
- Complete PAX: Includes all Performance PAX and Safety PAX components plus a few other key recommended replacement parts. Recommended to be used if maintenance hasn't been performed in over a year and/or the autoclaves sees heavy use.

Service

Consolidated offers two simple SterilCare service plans: Safety Plus and Proactive. Consolidated Sterilizer Systems recommends a safety inspection annually (Safety Plus) and a preventative maintenance inspection by an authorized factory trained service representative once every 300 cycles (Proactive).



SIDE VIEW

(RECESSED UNITS)

TOP VIEW

(RECESSED UNITS)

Table 1: Sterilizer Dimensions ²

Model	3AV		
Chamber Dimensions	20" x 20" x 38"		
(w x h x f-b)	50.8 x 50.8 x 96.5 cm		
Volume	8.8 cu. ft (249 L)		
Overall Length (Y)	51"		
Overall Length (X)	129.5 cm		
Overall Width (Y)	31"		
` ′	78.6 cm		
Overall Height (Z) 5+6	72.875"		
with rollers	185.1 cm		
Overall Height (Z) ⁵	71"		
with leveling feet only	180.3 cm		
Frame Length (L)	45"		
	114.3 cm		
Frame Width (W)	29"		
	73.7 cm		
Wall Opening 8	32"		
Width (A)	81.3 cm		
Wall Opening	74"		
Height (B)	188 cm		
Max Recessed Trim	76"		
Height (T)	193 cm		
Access Door Swing ⁷ (D)	31"		
Access Door Swing (D)	78.6 cm		

FRONT VIEW

(RECESSED UNITS)

- 1. Recommended service clearance is 18-24" both sides and back. If necessary, service clearance can be decreased to accommodate facility space requirements. If no service access is available on either side, optional rollers must be ordered and flexible utility connections must be used to allow unit to forward for service.
- 2. Additional options may require a larger footprint.
- 3. Optional power door with optional control foot pedal shown, does not add to Overall Length (X) and is shipped detached from the sterilizer.
- 4. All views contain configuration specific components. These are for illustrative purposes only; actual configuration may vary.
- 5. After adjustment, leveling feet may add up to 1" to Overall Height (Z).
- 6. To make installation and service easier, optional rollers can be ordered. When set in place, leveling feet adjust to prevent unintentional movement.
- 7. Service panel swings open at front for ease of access to components.
- 8. Wall Opening Width (A) may be reduced to 29.5". Contact CSS for details.

Standard Mounting Configurations - 26AV, 26BV

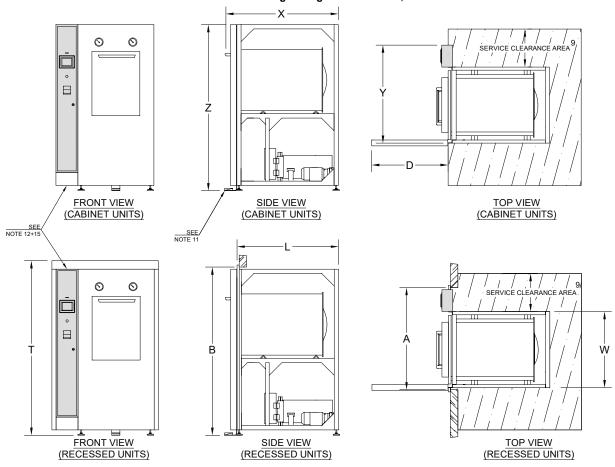


Table 2: Sterilizer Dimensions 10

Table 2. Otermizer Dimensions				
Model	26AV	26BV		
Chamber Dimensions	26" x 26" x 39"	26" x 26" x 49"		
(w x h x f-b)	66 x 66 x 99 cm	66 x 66 x 124.5 cm		
Volume	15.3 cu. ft (433L)	19.2 cu. ft (543L)		
Overall Length (X)	54"	64"		
Overall Length (X)	137.2 cm	162.6 cm		
Overall Width (Y) 12	46.375"	46.375"		
Overall Width (1)	117.8 cm	117.8 cm		
Overall Height (Z) ¹⁴	77"	77"		
Includes leveling feet	195.6 cm	195.6 cm		
Frame Length (L)	48"	58"		
r rame Lengur (L)	121.9 cm	121.9 cm		
Frame Width (W)	36"	36"		
. ,	91.4 cm	91.4 cm		
Wall Opening	48.5"	48.5"		
Width (A)	123.2 cm	123.2 cm		
Wall Opening	80"	80"		
Height (B)	203.2 cm	203.2 cm		
Max Trim Height (T)	81"	81"		
wax mini neight (1)	205.7 cm	205.7 cm		
Access Door Swing (D)	36"	36"		
Access Door Swing (D)	91.4 cm	91.4 cm		

- 9. Recommended service clearance is 18-24" both sides and back. If necessary, service clearance can be decreased to accommodate facility space requirements, but some access on both sides is necessary for door service.
- 10. Additional options may require a larger footprint.
- 11. Optional power door control with optional foot pedal shown, does not add to Overall Length (X) and is shipped detached from the sterilizer.
- 12. The control housing is shipped detached from the sterilizer to allow passage through doorways, reducing pre-installation Overall Width (Y) by 10.375 When the sterilizer is installed, the control housing and electrical connections are easily attached.
- 13. All views contain configuration specific components. These are for illustrative purposes only, actual configuration may vary.
- 14. After adjustment, leveling feet may add up to 1" to the Overall Height (Z).
- 15. Left side control housing with vertical sliding door is standard.
- 16. Service panel swings open at front for ease of access to components.

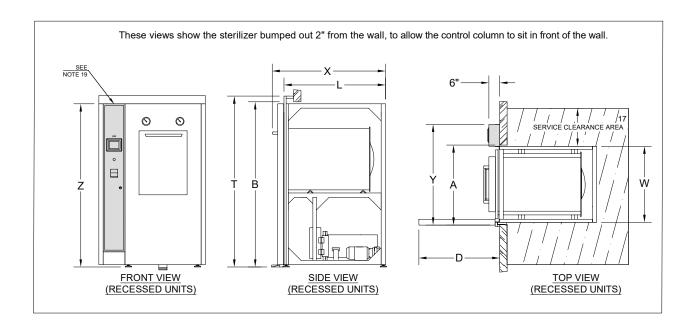


Table 3: Sterilizer Dimensions ¹⁸

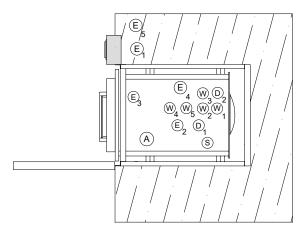
Model	26AV	26BV
Chamber Dimensions	26" x 26" x 39"	26" x 26" x 49"
(w x h x f-b)	66 x 66 x 99 cm	66 x 66 x 124.5 cm
Volume	15.3 cu. ft (433L)	19.2 cu. ft (543L)
Overall Length (X)	54"	64"
Overall Length (X)	137.2 cm	162.6 cm
Overall Width (Y) 19	46.375"	46.375"
Overall Width (1)	117.8 cm	117.8 cm
Overall Height (Z)	77"	77"
Includes leveling feet	195.6 cm	195.6 cm
Frame Length (L)	48"	58"
r rame Lengur (L)	121.9 cm	121.9 cm
Frame Width (W)	36"	36"
Frame Widin (W)	91.4 cm	91.4 cm
Wall Opening	37"	37"
Width (A)	94.1 cm	94.1 cm
Wall Opening	80"	80"
Height (B)	203.2 cm	203.2 cm
Max Trim Height (T)	81"	81"
wax min neight (1)	205.7 cm	205.7 cm
Access Door Swing (D)	36"	36"
Access Bool Swilly (b)	91.4 cm	91.4 cm

^{17.} Recommended service clearance is 18-24" both sides and back.

^{18.} Additional options may require a larger footprint.

^{19.} The control housing is shipped detached from the sterilizer to allow passage through doorways, reducing pre-installation Overall Width (Y) by 10.375' When the sterilizer is installed, the control housing and electrical connections are easily attached.

Typical Utility Requirements



UTILITY LEGEND

- (E) Electrical
- (D) Drain
- (W) Water
- S Steam
- (A) Air

SIDE VIEW (CABINET UNITS)

TOP VIEW (CABINET UNITS)

Table 4: General Connections

Table 4. Ocheral			
Name	Symbol	Connection on Sterilizer	MEP Requirements ²²
Water Eco/Vacuum System	W ₁	<u>1</u> " NPT	45 psig dynamic min, 80 psig static max, $\frac{3}{4}$ "-1" NPT, 12 gpm capacity, with shut off valve and union 20
Controls System	€ ₁	NEMA 5-15 Plug	120VAC 10A non-GFCI outlet/220VAC 10A hard wire
Ethernet Port (Optional)	E ₅	RJ-45	Standard RJ-45 ethernet cable with internet access
Sterilizer Drain	© ₁	1 ½" NPT	2 ½" air gap, 3" diameter minimum funnel required, 15 gpm, min 1½" drain piping, location external to unit footprint recommended
Direct Steam (Optional)	S	3/4" NPT	50-80 psig dynamic, $\frac{3}{4}$ -1" NPT, 180 lbs/hr capacity, insulated line with shut-off valve and union
Dry Contacts (Optional)	€,	2-Wire Terminal	2 signal wires per contact compatible with Form C Dry Contacts
Compressed Air (Optional)	A	1/2" NPT	50-75 psig, 10-35 SCFM, 99% dry & oil free, backflow preventer not provided by CSS

Table 5: Vacuum Systems

Name	Symbol	Connection on	MEP Requirements ²²
Name	Symbol	Sterilizer	·
Economy Post-Vac	W) ₂	½" NPT	45 psig dynamic min, 80 psig static max, $\frac{3}{4}$ "-1" NPT, 12 gpm capacity, with shut off valve and union 20
Hi-Vac with Water Ejector	W ₂	½" NPT	45 psig dynamic min, 80 psig static max, $\frac{3}{4}$ "-1" NPT, 12 gpm capacity, with shut off valve and union 20
Vacuum Pump - Electrical	(E) ₂	Hard Wire	208/240/480VAC, 3-phase, minimum 20 Amp circuit required
Booster Pump	€ ₂	Hard Wire	120VAC/208-230VAC, single phase, minimum 20 Amp circuit required
Vacuum Pump - Water	W ₂	½" NPT	45 psig dynamic min, 80 psig static max, $\frac{3}{4}$ "-1" NPT, 12 gpm capacity, with shut off valve and union 20

^{20. (}w) and (w) cold water connections can be from a single source for a combined 12 gpm capacity. Water quality must comply with the General Vacuum Device & Quench specification in Table 10. Backflow preventer not provided by CSS.

Table 6: Optional Electric Steam Generator

rable 6. Optional	Electric	Steam Generator	
Name	Symbol	Connection on Sterilizer	MEP Requirements ²²
Power Supply	E ₃	Hard Wire	Available in 208/240/380/480VAC, 3-phase, see Table 7 for Amp Draw, Fused Disconnect Required.
Generator Water Feed	₩ ₃	½" NPT	45 psig dynamic min, 80 psig static max, ½" NPT, 1 gpm, with shut off valve and union ²¹
Manual Generator Drain	(D) ₂	1/2" NPT	See D1 in Table 4

^{21.} Generator feedwater must comply with the Generator Water Feed specification in Table 10. Backflow preventer not provided by CSS.

Table 7: Optional Chilled Water (WaterEco Plus Only)

Table 7. Optional	Cillieu	Water (Water LCO Flus Or	ny)
Name	Symbol	Connection on Sterilizer	MEP Requirements ²²
Chilled Water Feed	W ₄	1" NPT	20 psig dynamic min, 35°F-55°F, 10 gpm, insulated with ball valve and union
Chilled Water Return	W ₅	1" NPT	-5 psi drop on return side, +15°F max rise

^{22.} For a more detailed list of MEP requirements and specifications see document 92006-01 "Autoclave Installation and Utility Overview".



Table 8: Power and Steam Usage ²³

Power and Steam Usage			Electrically Heated				Steam Heated Steam Consumption			
Madal	Chamber Dimensions	Air Removal	Generator	Gene	erator Cu	urrent (a	mps) ²⁴		Per Cycle	
Model	(w x h x f-b)	Method	Size (KW)	208V	240V	380V	480V	(lb/hr)	(lb/cycle)	(lb/hr)
241/	20" X 20" X 38"	Gravity	25	69	60	37	30	180	20	7
3AV	50.8 X 50.8 X 96.5 cm	Vacuum	25	69	60	37	30	180	35	7
26AV	26" X 26" X 39"	Gravity	25	69	60	37	30	180	35	9
20AV	66 X 66 X 99 cm	Vacuum	30	83	72	46	36	180	55	9
26BV	26" X 26" X 49"	Gravity	30	83	72	46	36	180	40	9
20DV	66 X 66 X 124.5 cm	Vacuum	45	125	108	68	54	180	70	9

^{23.} Assuming 30 Minute sterilizing time at 250°F (121°C) and 5 minute drying time.

Table 9: Water Consumption (Per Chamber) ²⁵

			Water Consumption						
Model	Chamber Dimensions (w x h x f-b)	Air Removal Method	Cold Water				Hot/Treated Water		
			Peak (gpm)	Per Cycle (gal/cycle)	ldle (gph)	Peak (gpm)	Per Cycle (gal/cycle)	Idle (gph)	
	20" X 20" X 38"	Gravity	6	46	1	1	3	1	
3AV	50.8 X 50.8 X 96.5 cm	Ejector	6	87	1	1	4	1	
	50.6 × 50.6 × 96.5 cm	Vac Pump	6	27	1	1	4	1	
	26" X 26" X 39"	Gravity	6	48	1	1	4	1	
26AV	66 X 66 X 99 cm	Ejector	6	104	1	1	7	1	
	00 × 00 × 99 CIII	Vac Pump	6	38	1	1	7	1	
26BV 26" X 26" X 66 X 66 X 124	26" Y 26" Y 40"	Gravity	6	49	1	1	5	1	
	66 X 66 X 124.5 cm	Ejector	6	115	1	1	9	1	
	00 X 00 X 124.5 CIII	Vac Pump	6	45	1	1	9	1	

^{25.} Assuming 30 minute sterilizing time at 250°F (121°C) and 5 minute drying time.

Table 10: Nominal Water Quality Requirements

	Carbon S	Steel	General		
Characteristic	Steam Gen	erators ²⁶	Vacuum Device & Quench		
Characteristic	Recommended	Maximum	Recommended	Maximum	
	Condition	Condition	Condition	Condition	
Temperature [°F (°C)]	As Supplied	140 (60)	40-60 (4-16)	70 (21)	
Total Hardness (mg/L)	17	85	10-85	171	
Alkalinity (mg/L)	50-180	350	50-180	350	
Total Dissolved Solids (mg/L)	50-150	250	50-200	500	
рН	7.5-8.5	7.5-9.0	6.8-7.5	6.5-9.0	
Total Silica (mg/L)	0.1-1.0	2.5	0.1-1.0	2.5	
Resistivity (Ω•cm)	2,000-6,000	26,000 ²⁷	2,000-26,000	500,000	

^{26.} Stainless-steel generators require deionized water with resistivity $\geq 1 M\Omega$ -cm.

^{27.} If water supplied is greater than 26,000 Ω -cm contact Consolidated for recommendation.

U/hr at 70°F [21°C])
et Recessed
Front of Back of
Wall Wall
2500 4500
3300 5450
4300 7650
5100 9100
4300 10090
5100 11540

^{28.} Assuming chamber fully loaded with flasks filled 25% with water.

^{24.} Nominal current drawn by a 3-phase generator. Local codes and regulations may affect breaker size.

Notes	



Notes	









Featuring Green Technology of for Energy Savings and Minimal Environmental Impact



WPS-1200 Water Purification Systems

Consolidated offers two water systems as part of the WPS-1200 line. The WPS-1200-RO reverse osmosis water purification system produces Type IV laboratory-grade water ideal for steam sterilizers and glassware washers per ASTM D1193-06. This robust system includes an RO module and a reservoir tank. Each module consists of two pre-treatment filters and a reverse osmosis filter. The pre-treatment filters remove particles larger than 5 microns, free chlorine, chloramines, and other undesirable traits. The reverse osmosis membrane filter removes greater than 90% of inorganic ions, hardness, and dissolved solids, as well as other particles and microorganisms.

If deionized water is required, the WPS-1200-DI system incorporates extra filtration to produce deionized water with >1 megohm•cm resistivity for clean steam or other high-purity applications.

WPS-1200 Benefits

- Improves equipment life and performance by removing at least 90% of all dissolved solids that cause scale build-up.
- Designed specifically for autoclaves and glassware washers.
- Reduction of scale build up translates to increased uptime as well as reduced maintenance and energy costs.
- Designed to be very low maintenance and easy to use with a low cost of ownership.
- System includes a pressurized storage tank.
- Tank is floor standing and can be mounted remotely.
- 100% seamless composite construction with durable, high density polyethylene inner liner.

WPS-1200 Features

- Filters have a special 1/4 turn quick change design that allows simple, quick and clean filter replacement. Filters can be easily changed in minutes without the use of tools or the need for a service call.
- Flexible design allows system to be installed integral to the sterilizer¹ or on a nearby wall.
- Pressurized storage allows purified water to be used for general lab use.
- Environmentally safe; 100% lead-free.
- Color indicator on DI filter signals when to change the filter.

Why Purify Your Water?

Many steam sterilizers use an electric steam generator to create the required steam. When the steam is created, salts and minerals from the feed water are left behind. If hard tap water is used to generate the steam, over time these mineral deposits will accumulate and coat the generator heating elements, continually decreasing the functionality of the generator until it stops working. Consolidated's Water Purification Systems will remove these contaminants and help ensure maximum uptime.

Water Feed Requirements, Carbon-Steel Steam Generators

The table below shows the recommended feed water requirements for a standard steel boiler. If water quality fails to meet maximum condition requirements listed below, then your water will require purification by the WPS-1200-RO. If you are unsure of your facility's water quality, please contact Consolidated to arrange for an initial assessment.

Characteristic	Recommended Condition	Maximum Condition
Temperature	As Supplied	140° F (60° C)
Total Hardness	0-17 mg/L	85 mg/L
Alkalinity	50-180 mg/L	350 mg/L
Total Dissolved Solids	0-150 mg/L	250 mg/L
pH	7.5-8.5	7.5-9.0
Total Silica	0.1-1.0 mg/L	2.5 mg/L
Resistivity	2,000-6,000 ohm•cm	26,000 ohm•cm*

^{*} If water supplied is greater than 26,000 ohm•cm contact

Water Feed Requirements, Stainless Steel Generators

Stainless-steel generators require deionized water with >1 megohm•cm. The WPS-1200-DI system provides high-purity water that meets this requirement.



¹ Increases the footprint of the sterilizer.



Specificaitons	Model WPS-1200-RO	Model WPS-1200-DI	
Production Water Quality	Туре IV (ASTM D1193-06)	DI >1 megohm•cm	
Application	For steam sterilizers with carbon steel steam generators	For steam sterilizers with stainless steel steam generators (i.e. clean steam)	
Dimensions	38.38" H x 20.44" W x 8" D 97.5 x 51.9 x 20.3 cm	38.38" H x 28.75" W x 8" D 97.5 x 73.0 x 20.3 cm	
Required Clearance	Add 6" (15.25 cm) on all sides for cover removal and service access.		
Operating Weight (not including storage tank)	40 lbs 18 kg	54 lbs 24.5 kg	
Daily Production Rate*	350 gpd / 14.5 gph nominal 1,324 lpd / 55.2 lph	350 gpd / 14.5 gph nominal 1,324 lpd / 55.2 lph	
Sterilizer Size (volumetric)	up to 42.4 cu.ft. 1200 liters	up to 42.4 cu.ft. 1200 liters	
Tank			
Tank Dimensions	56.75" H x 16" D	56.75" H x 16" D 144 cm x 41 cm	
Required Clearance	Add 4" (10.16 cm	Add 4" (10.16 cm) for plumbing exit	
Tank Weight (fully loaded)	210 lbs	210 lbs 95.3 kg	
Tank Volume	40 gallons, 22 gallons u	40 gallons, 22 gallons usable 83.3 liters usable	
Water			
Facility Supplied Connection	1/2* NPT Ball Valve; 50 – 80 PSIG D	1/2* NPT Ball Valve; 50 – 80 PSIG Dynamic; 1 GPM; 40-100°F (4.4-37.8°C)	
Drain Connection	1/4" (.64 cm) OD tube connection; F	1/4" (.64 cm) OD tube connection; Floor drain or Floor Sink, Gravity Flow	
Electrical			
	120VAC/60Hz; NEMA 5-15P Plug Branci	h Circuit Protection 20 Amp Ground Fault	

^{*}Feed water temperature, feed water quality and age of filters affects production rate. Incoming water must meet water quality requirements,

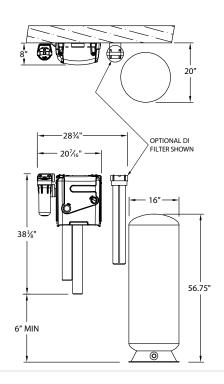
Water Feed Requirements, WPS-1200

The table below shows the recommended feed water requirements for the WPS-1200-RO. If water quality fails to meet maximum condition requirements listed below, or if you are unsure of your facility's water quality, please contact Consolidated to discuss available options.

Characteristic	Recommended Condition
Total Dissolved Solids (TDS)	0-1500 PPM
рН	7.5-9
Chlorine	0-3 PPM
Chloramines	0-3 PPM
Turbidity	0-1 NTU
Iron	0-1 PPM
Hardness	<225 PPM (13 Grains/Gal)

WPS-1200 Maintenance

- Proper pre-treatment is required to control scale formation and/or fouling (recommended preventive maintenance involves pre-treatment filter cartridge changes every 6 months²).
- Change RO cartridges regularly (recommended 2-3 year preventive maintenance program²).







P: 617.782.6072 | F: 617.787.5865 | INFO@CONSTERIL.COM | CONSTERIL.COM







² Feed water quality and usage affects filter life and replacement frequency.



Laboratory Autoclave Specialists

Since 1946, Consolidated Sterilizer Systems has been recognized as an innovator and technical resource in the steam sterilizer industry — providing the most **reliable**, **affordable** and **customizable** sterilization systems for laboratory and medical research facilities. Through ongoing research and development, we continue to create and integrate new technologies into our products that benefit our clients.



"We aim to satisfy our customers and be the thought leaders in the autoclave industry.

Our success is a testament to the quality of our products and the dedication of our employees, who strive for excellence each and every day."

- President and CEO Arthur Trapotsis

















Consolidated Sterilizer Systems markets and sells products to the most respected laboratories and research facilities in over 65 countries around the globe. Our line of products and support services include:

Steam Sterilizers



SMALL LAB SERIES



MEDIUM LAB SERIES



LARGE LAB SERIES (MINIBULK)



BIOCONTAINMENT (BSL-3) SERIES



REFURBISHED SERIES

Options



WATERECO® WATER CONSERVATION SYSTEMS



LOADING CARTS & TRANSFER CARRIAGES



PROGEN™ STEAM GENERATORS



WPS™ WATER PURIFICATION **SYSTEMS**

Services



PREVENTATIVE MAINTENANCE PLANS



PARTS AVAILABILITY



TURNKEY INSTALLATION



VALIDATION (IQ/OQ/PQ)

Why Consolidated Sterilizers?

LOWEST TOTAL COST OF OWNERSHIP



MADE TO ORDER, CUSTOMIZABLE

LOCAL SERVICE AND SUPPORT



† INTUITIVE, EASY-TO-USE, CONTROLS

REAL TIME MONITORING & DATA COLLECTION



PROVEN QUALITY & RELIABILITY



3 ENTERPRISE RD. SUITE C | BILLERICA, MA 01821

P: 617.782.6072 | F: 617.787.5865 | INFO@CONSTERIL.COM | CONSTERIL.COM







