

The following documentation is an electronicallysubmitted vendor response to an advertised solicitation from the *West Virginia Purchasing Bulletin* within the Vendor Self-Service portal at *wvOASIS.gov*. As part of the State of West Virginia's procurement process, and to maintain the transparency of the bid-opening process, this documentation submitted online is publicly posted by the West Virginia Purchasing Division at *WVPurchasing.gov* with any other vendor responses to this solicitation submitted to the Purchasing Division in hard copy format.



WOASIS	Jump to: PRCUID 🛕 Go 😚 Home 🌽 Personalize 🕥 Accessibility 🛜 App Help 🌾 About 🥻
elcome, Robert M Ross	Procurement Budgeting Accounts Receivable Accounts Payable
licitation Response(SR) Dept: 0803 ID: ESR1127230000002505 Ver.: 1 Function: New Phase: Final Modified by batch, 11/2	D/2023
Header 🔘 4	
	📃 List View
General Information Contact Default Values Discount Document Information Clarification Request	
Procurement Folder: 1300745	SO Doc Code: CRFQ
Procurement Type: Central Master Agreement	SO Dept: 0803
Vendor ID: 000000218366	SO Doc ID: DOT2400000041
Legal Name: RUDD EQUIPMENT COMPANY INC	Published Date: 11/20/23
Alias/DBA:	Close Date: 11/29/23
Total Bid: \$358,170.00	Close Time: 13:30
Response Date: 11/27/2023	Status: Closed
Response Time: 14:16	Solicitation Description: ADDENDUM NO_4 Hydraulic Hammer w/mounting
Responded By User ID: Ruddequip	Total of Header Attachments: 4
First Name: Leigh	Total of All Attachments: 4
Last Name: Tetrick	
Email: Itetrick@ruddequipment.com	
Phone: 304-755-7788	



Department of Administration Purchasing Division 2019 Washington Street East Post Office Box 50130 Charleston, WV 25305-0130

State of West Virginia Solicitation Response

Proc Folder:	1300745	1300745				
Solicitation Description:	ADDENDUM NO_4 Hydraulic Hammer w/mounting					
Proc Type:	Central Master Agreement					
Solicitation Closes Solicitation Response Version						
2023-11-29 13:30		SR 0803 ESR11272300000002505	1			

VENDOR							
00000218366 RUDD EQUIPMENT COMPANY INC							
Solicitation Number:	CRFQ 0803 DOT2400000041						
Total Bid:	358170	Response Date:	2023-11-27	Response Time:	14:16:52		
Comments:							

FOR INFORMATION CONTACT THE BUYER
John W Estep
304-558-2566
john.w.estep@wv.gov

Vendor Signatur

Signature X

FEIN#

DATE

All offers subject to all terms and conditions contained in this solicitation

Line	Comm Ln Desc	Qty	Unit Issue	Unit Price	Ln Total Or Contract Amount
1	Hydraulic Hammer	10.00000) EA	34981.000000	349810.00
Comm	Code Manufacture	r	Specifica	ation	Model #
21017	700				
commo	odity Line Comments: w/ hoses, lube sys	tem, 4 tools.	nventory is subje	ect to prior sale	
	led Description: lic Hammer				
Line	Comm Ln Desc	Qty	Unit Issue	Unit Price	Ln Total Or Contract Amount
2	Complete Mounting for Link Belt 145X3	1.00000	EA	2090.000000	2090.00
Comm	Code Manufacture	r	Specifica	ation	Model #
221017	700				
Commo	odity Line Comments: w/ dedicated pins				
	led Description: ete Mounting for Link Belt 145X3				
Line	Comm Ln Desc	Qty	Unit Issue	Unit Price	Ln Total Or Contract Amount
3	Complete Mounting for John Deere 1350	G 1.00000	EA	2090.000000	2090.00
Comm	Code Manufacture	r	Specifica	ation	Model #
221017	700				
Comme	odity Line Comments: w/ dedicated pins				
	led Description: ate Mounting for John Deere 135G				
Line	Comm Ln Desc	Qty	Unit Issue	Unit Price	Ln Total Or Contract Amount
4	Complete Mounting for Volvo EC140E	1.00000	EA	2090.000000	2090.00
Comm	Code Manufacture	r	Specifica	ation	Model #
221017	700				
Commo	odity Line Comments: w/ dedicated pins				
	led Description: ete Mounting for Volvo EC140E				
Line	Comm Ln Desc	Qty	Unit Issue	Unit Price	Ln Total Or Contract Amount
5	Complete Mounting for Case CX145D	1.00000	EA	2090.000000	2090.00
Comm	Code Manufacture	r	Specifica	ation	Model #
221017			epoonio		
Commo	odity Line Comments: w/ dedicated pins				
Extend	led Description:				
Comple	ete Mounting for Case CX145D				

Hydraulic hammers

HP Series







Hydraulic hammers Indeco HP

Indeco HP hydraulic hammers are an outstanding expression of Italian high-tech and construction quality applied to demolition. In-depth research into hydraulic systems, materials, heat treatment and accessories have enabled Indeco to establish a reputation in markets throughout the world for product excellence. With its many different models, divided into large, medium and small and available in various versions, Indeco has the widest range of hammers available anywhere in the world. This provides end-users with a huge choice, ensuring that they can find the ideal hammer/excavator match.





Small hammers

Despite their compact size, Indeco's range of small hammers are exceptionally reliable, quiet and efficient, and best suited for such jobs as excavations work, highway maintenance, demolitions and recycling in city areas and building refurbishment. Their versatility makes them extremely efficient in specialist jobs such as maintenance in iron foundries.




Medium hammers

Their excellent weight/power ratio and their slimline structure make the mid-range Indeco hammers the ideal choice for classical applications, such as demolishing buildings, earthworks in inhabited areas and secondary demolitions in quarries, as well as for more specific tasks. In fact, mid-range hammers are used for underwater work (using a special kit) as well as for digging narrow deep trenches and removing casting slag from blast furnaces.



Large hammers

Combining maximum power with the effectiveness of intelligent technology, Indeco's larger hammers are unbeatable when it comes to completing the toughest jobs in the shortest possible time-frame – whether it's the biggest demolition jobs, primary breaking in quarries, digging foundations, or excavating huge rail and road tunnels.



Features of Indeco hammers

All Indeco hammers have a special intelligent hydraulic system [1], enabling them to automatically vary the energy and frequency of the blows according to the hardness of the material being demolished.

This optimises the hydraulic pressure delivered by the machine, thus improving productivity and enhancing the overall performance.

Exclusive features such as the synchronised internal distributor **2** aligned with the piston, the oil cushions **3** for vibration dampening and the short hydraulic flow pattern **4** make it possible to completely do away with seals in the distribution area, a decisive factor in extending the working life of the hammer and significantly reducing downtimes.

The use of special low-alloy steels, exclusively manufactured according to Indeco's own formula greatly lengthen the average working life of the major hammer components. The housing **|5|** is made out of extra-strength HARDOX[®] steel wear plates, which eliminate buckling.

The piston **|6**| is divided into two parts, for greater impact energy and lower operating costs.

The centralised greasing system [7] enables the sliding parts to remain lubricated even when the hammer is operating horizontally, thus considerably reducing wear and tear on components and extending product lifetime.

The "quick change" interchangeable bushing **[8]** is available in various materials for different jobs; it is inserted into the lower tool bushing where the tool moves, and reduces maintenance times and costs, by cutting out the long machine downtimes needed to replace the traditional fixed bushing.

All carriers which mount Indeco hammers benefit from the Indeco dual shock-absorption system [9]: an internal hydraulic one and a mechanical one, located outside the body, which substantially reduce the vibrations transmitted to the excavator.

The excavator boom is also subject to lower stress levels, as Indeco hammers are considerably lighter under working conditions than rival makes in the same class. Alongside the standard versions there is also a super-soundproofed Whisper version, whose body is lined internally with soundabsorbent material **10** and an "anti-rumble" paint, which – combined with a few modifications to the bushing – enable noise emission levels to be considerably reduced. By lowering pressure peaks, the rechargeable hydraulic/ nitrogen accumulator **11** also reduces stress in the excavator hydraulic circuit, keeps the gas charge and energy per blow constant, and reduces maintenance and operating costs.

T ABF technology la

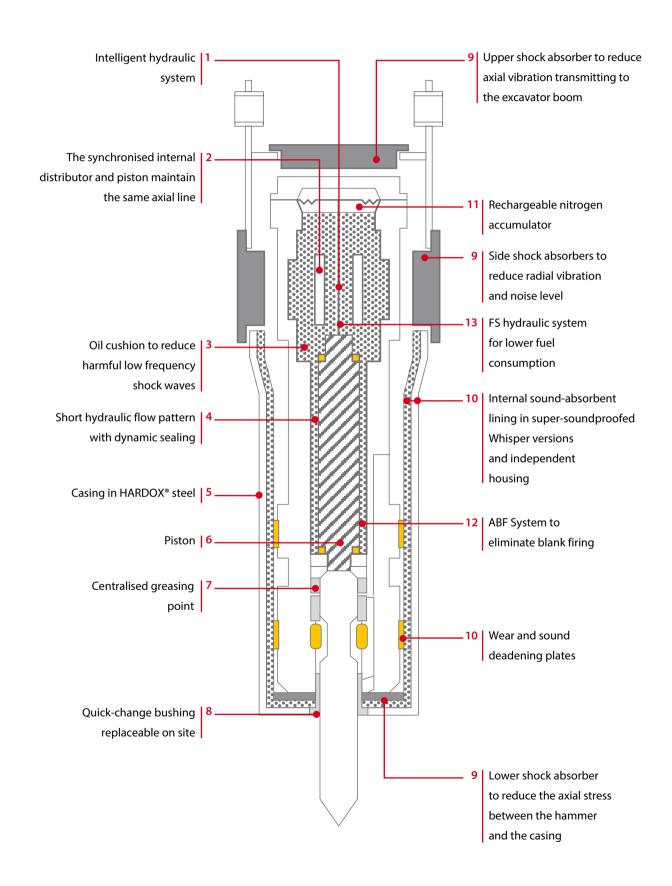
The ABF (Anti Blank Firing) system **12**, installed as standard on all of the medium- and large-range Indeco hammers, cuts out blank fire by eliminating any down pressure from

the hammer whenever the tool is not resting firmly on the surface to be demolished.

This increases the service life of all components subject to wear and tear, as well as reducing stress to the hammer body and excavator arm.

As well as being efficient and reliable, Indeco hydraulic hammers are now proving to be even more environmentally-friendly and low on fuel consumption. With a now even more efficient

hydraulic system [13], the HP series has now also become FS (Fuel Saving). Compared to other manufacturers' models of equivalent weight and performance, Indeco hammers require less oil per minute and lower operating pressure. And as using lower hydraulic power means reducing the number of revolutions per minute on the carrier, they lead to fuel savings o f up to 20%, while ensuring optimum performance and maximum productivity. This becomes even more evident when comparing the Indeco hammer with gas or gas/oil powered products of similar size manufactured by competitors.



Small hammer range HP series

These excellent jobsite companions are the most numerous class of models in the Indeco range.



Technical Data	HP 150 FS	HP 200 FS / HP 200 FS Heavy Duty	HP 350 FS	HP 550 FS
Type of carrier	1 2	1 2	1 2	1 2 3
Excavator weight (possible)	1150 ÷ 4450 lbs	1550 ÷ 6650 lbs	3100 ÷ 11000 lbs	3750 ÷ 14300 lbs
Weight of hammer when operated	135 lbs	180 / 220 lbs (Heavy Duty)	360 lbs	510 lbs
Steel diameter	1.66 in	1.80 in	1.90 in	2.60 in
Pressure adjusted to the excavator	2400 psi	2400 psi	2400 psi	2400 psi
Back pressure max	240 psi	160 psi	150 psi	170 psi
Energy class per blow	150 lb.ft	200 lb.ft	350 lb.ft	550 lb.ft
Number of blows per minute	400 ÷ 1900 bpm	540 ÷ 2040 bpm	700 ÷ 1800 bpm	540 ÷ 1670 bpm

Carrier key









HP 800 FS	HP 1000 FS	HP 1100 FS	HP 1250 FS
1 2 3	1 2 3	1 3	1 3
6650 ÷ 19800 lbs	7750 ÷ 23100 lbs	8850 ÷ 26450 lbs	11050 ÷ 30850 lbs
710 lbs	860 lbs	980 lbs	1220 lbs
3 in	3 in	3.15 in	3.55 in
2400 psi	2500 psi	2500 psi	2500 psi
170 psi	160 psi	170 psi	160 psi
800 lb.ft	1000 lb.ft	1100 lb.ft	1250 lb.ft
780 ÷ 1720 bpm	600 ÷ 1340 bpm	620 ÷ 1500 bpm	570 ÷ 1180 bpm

For data on the pressure adjusted to the hammer and on oil flow, please consult the "Parameters for selecting and adjusting the hammer" page.

Compact excavator

Miniloader

Backhoe loader

Wheeled excavator

Tracked excavator

N.B. All illustrations and numerical data in this catalog are purely indicative and subject to change at our discretion and without notice. We therefore reserve the right to modify them with a view to improving and continuously developing our product.



Medium hammer range **HP** series

A perfect blend of power and agility characterises the mid-range Indeco hammers, tireless partners even on the toughest of jobs.



Technical Data	HP 1500 FS	HP 1800 FS	HP 2000 FS	HP 3000 FS
Type of carrier	1 3 4	4 5	4 5	4 5
Excavator weight (possible)	14400 ÷ 35200 lbs	22100 ÷ 44000 lbs	26500 ÷ 48500 lbs	33000 ÷ 55000 lbs
Weight of hammer when operated	1440 lbs	1880 lbs	2250 lbs	2650 lbs
Steel diameter	3.55 in	4.30 in	4.55 in	4.80 in
Pressure adjusted to the excavator	2500 psi	2700 psi	2700 psi	2700 psi
Back pressure max	120 psi	140 psi	120 psi	120 psi
Energy class per blow	1500 lb.ft	1800 lb.ft	2000 lb.ft	3000 lb.ft
Number of blows per minute	450 ÷ 980 bpm	420 ÷ 1000 bpm	440 ÷ 1060 bpm	460 ÷ 940 bpm

Carrier key













HP 4000 FS	HP 4500 FS	HP 5000 FS
4 5	5	5
35500 ÷ 61500 lbs	35500 ÷ 66000 lbs	42000 ÷ 70500 lbs
3320 lbs	3740 lbs	4200 lbs
5.10 in	5.35 in	5.55 in
2700 psi	2800 psi	3000 psi
100 psi	100 psi	120 psi
4000 lb.ft	4500 lb.ft	5000 lb.ft
400 ÷ 870 bpm	400 ÷ 870 bpm	360 ÷ 870 bpm

For data on the pressure adjusted to the hammer and on oil flow, please consult the "Parameters for selecting and adjusting the hammer" page.

N.B. All illustrations and numerical data in this catalog are purely indicative and subject to change at our discretion and without notice. We therefore reserve the right to modify them with a view to improving and continuously developing our product.

Compact excavator

Miniloader

Backhoe loader

Wheeled excavator

Tracked excavator



Large hammer range **HP** series

This is the most prestigious class, containing the top range of Indeco hammers. They are top hammers not only in terms of size, but also in their outstanding performance.

1

HP

fb



1

-

fb

Technical Data	FIF 0000 F3	HF 7300F3	HF 10000 F3	HF I 1000 F3
Type of carrier	5	5	5	5
Excavator weight (possible)	46500 ÷ 84000 lbs	51000 ÷ 93000 lbs	60000 ÷ 110000 lbs	66500 ÷ 121000 lbs
Weight of hammer when operated	5000 lbs	5550 lbs	6950 lbs	7950 lbs
Steel diameter	5.75 in	5.95 in	6.30 in	6.70 in
Pressure adjusted to the excavator	3100 psi	3100 psi	3100 psi	3100 psi
Back pressure max	100 psi	120 psi	100 psi	100 psi
Energy class per blow	6000 lb.ft	7500 lb.ft	10000 lb.ft	11000 lb.ft
Number of blows per minute	370 ÷ 760 bpm	340 ÷ 820 bpm	300 ÷ 670 bpm	300 ÷ 650 bpm

Carrier key







Wheeled excavator



1

C. B. B.

HP

fÞ

1

HP_

Ð

.

Tracked excavator



HP 12000 FS	HP 14000 FS	HP 16000 FS	HP 25000 Plus FS
5	5	5	5
75000 ÷ 138000 lbs	86000 ÷ 175000 lbs	100000 ÷ 265000 lbs	132000 ÷ 310000 lbs
9900 lbs	11600 lbs	17200 lbs	24400 lbs
7.10 in	7.70 in	8.50 in	10 in
3100 psi	3100 psi	3400 psi	3400 psi
120 psi	120 psi	130 psi	160 psi
12000 lb.ft	14000 lb.ft	16000 lb.ft	25000 lb.ft
320 ÷ 580 bpm	270 ÷ 540 bpm	240 ÷ 550 bpm	240 ÷ 460 bpm

For data on the pressure adjusted to the hammer and on oil flow, please consult the "Parameters for selecting and adjusting the hammer" page.

N.B. All illustrations and numerical data in this catalog are purely indicative and subject to change at our discretion and without notice. We therefore reserve the right to modify them with a view to improving and continuously developing our product.

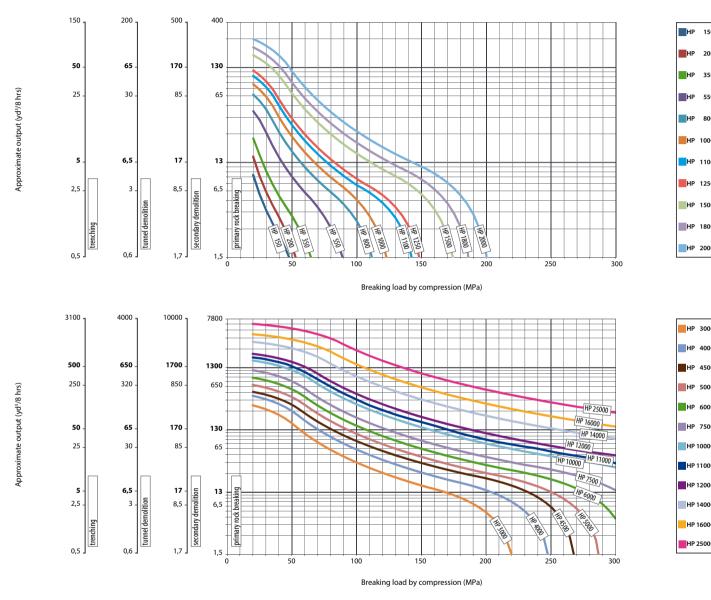
Compact excavator

Miniloader

Backhoe loader



Productivity



N.B. These nominal values are for reference purposes and are not binding

Noise levels

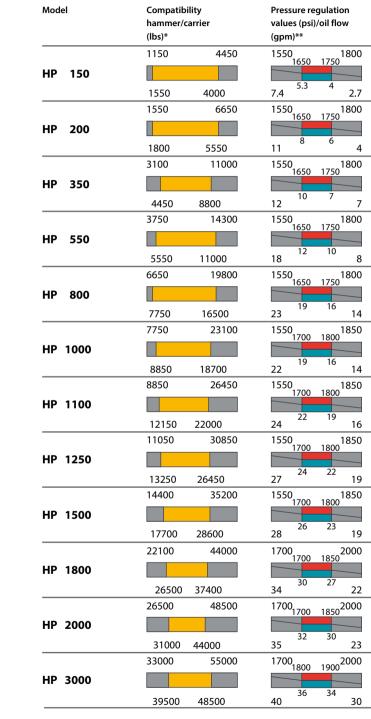
Noise levels measured* at various distances

Distance	33 ft	50 ft	65 ft	80 ft	100 ft	
All HP models	96*	92.5*	90*	88.1*	86.5*	
*values everysed in dP (A)						

Noise level guaranteed* by the 2006/42/CE directive

All HP models 126*

Parameters for selecting and adjusting the hammer



*Suggested uses on machines with an overall weight (lbs):

E Best

Possible (match subject to approval by the Indeco dealer)

**Pressure adjusted to the hammer (psi) relative to oil flow (gpm):

Optimum pressure adjusted to the hammer (psi)

*values expressed in dB (A)

Model	Compatibility hammer/carrier (lbs)*	Pressure regulation values (psi)/oil flow (gpm)**
	35500 61500	1700 2000 1800 1900
HP 4000		
	42000 52500	43 37 35 34
	35500 66000	1750 2100 1850 2000
HP 4500		
	44500 57000	43 ^{39 36} 39
	42000 70500	1850 2150 1950 2050
HP 5000		
	46500 61500	48 45 43 39
	46500 84000	1900 2300 1950 2050
HP 6000		
	53000 66000	53 43
	51000 93000	1900 2300 2000 2150
HP 7500		
	57500 72500	61 43
	60000 110000	1900 2300 2000 2150
HP 10000		
	66500 88000	71 61 59 5
	66500 121000	1900 2300 2000 2150
HP 11000		64 61
	77500 99000	74 53
	75000 138000	2050 2350 2100 2200
HP 12000		
	79000 115000	81 63
	86000 175000	2050 2350 2150 2250
HP 14000		86 84
	101000 150000	94 77
	100000 265000	2050 2600 2300 2400
HP 16000		101 98
	128000 198000	111 80
	132000 310000	2050 _{2300 2500} 2600
HP 25000		125 122
	165000 265000	138 125 122 111

Accessories

Indeconnect system

New remote monitoring system, based on the principles of the Internet of Things, to prevent equipment obsolescence and keep high performance. The **'Indeconnect'** [1] system consists of a **device** equipped with 4G technology for a wireless connection to the network, to be mounted on the equipment, and a cloud-based **web platform** you can access from mobile devices (with an app) or from PC, that lets you view the data transmitted in real time by each installed device: working hours, working position in space, hydraulic oil temperature, ambient temperature, GPS position, and more.

Through Indeconnect you can:

- Monitor productivity, making sure each Indeco tool is working as intended
- **Check operations**, verifying in real time the various internal and external parameters of the equipment to make sure that it is used in optimal conditions and correctly
- **Increase security**, by remotely checking the position of the equipment through GPS
- Plan maintenance, monitoring the health of each Indeco tool in real time, also through the automatic alert and messaging system that lets you order spare parts and reduce machine downtime to a minimum
- **Optimise rental**, by supervising and monitoring the management of rented equipment.

IDA (Indeco Dust Abatement) System

An innovative system that is particularly effective for reducing wear and tear on components, extending the working life of the hammer and protecting operators against exposure to microparticles of crystalline silica. It consists of a jet of high-pressure water spray, emitted by a number of nozzles [2] on the casing, which prevents dust from harming both the tool and the operator.







5





8



Recently updated to comply with the latest OSHA directives, the system is available in two different versions:

• High-pressure system

Available for medium-large to large hammers, it is made up of an air compressor and a high-pressure water pump, mounted onto the excavator and driven by two hydraulic motors powered by the excavator. A set of electrohydraulic valves enable the excavator operator to activate the pump and compressor independently, thus starting up either one or both of the protection devices: the dust-abatement kit, which uses a fine water spray and the dust shield, which uses the internal pressurization of the hammer **[3]** to prevent dust, water and debris from getting into the hammer through the bushing, as can occur during tunnel demolitions and underwater excavations.

Low-pressure system

Designed for smaller hammers and pulverizers, the technology involves inserting a vaporizing plate with four nozzles **[4]**, where the mounting bracket is attached, which enables it to cover the whole working area (whatever position it is in) and reduce the amount of dust produced, even on windy days. The new system only needs a lowpressure water supply and the sprayers turn on automatically only when the attachment is in action, thus also reducing water consumption.

Anti-Grease and Anti-Dust System

This system, which is crucial when working in dusty environments and when tunnelling, is made up of two collars. Both are adherent to the tool [5], and which prevent dust from getting in and grease from getting out, improving lubrication levels and thus lengthening the working life of the main hammer components.

Indeco Lube automatic greasing systems

Among the most important accessories on hydraulic hammers, automatic greasing systems developed exclusively for Indeco by Bekalube technical staff are designed to keep hammers in perfect working order, by using just the right amount of lubricant and cutting out the down times needed for the operator to carry out manual greasing. There are two types of greasing unit – either an on-board system that can be fitted directly onto the hammer and which uses a cartridge pump, or else an excavator-mounted unit with its own grease tank [6]. In both cases, these systems are connected to the hammer through a single centralized greasing point [7], which enables the lubricant to reach all of the bushings and the moving parts at the tool, inside the hammers and on the retaining axle.

On-Board greasing systems

- Single-shot cartridge pump works with only one hydraulic line 8, accepts the standard LubeMaxx cartridge, and is recommended for hammers HP 350 - HP 2000
- LubeMaxx Continuous-Flow greaser 9 is recommended for hammers HP 3000 HP 10000
- LubeMaxx XL Continuous-Flow greaser accepts two standard LubeMaxx cartridges [10] and is recommended for hammers HP 12000 to HP 25000

Carrier-mounted systems

- 1.6 gal hydraulically or electrically-operated tank
- 5.8/6.6 gal drumimmersion pump and hydraulic or electric action

Special Indeco Supreme lubricant


It is vital that a specific lubricant be used to ensure the durability of the main components of the hammer. Indeco's **11** Supreme lubricant, with solid additives is













15 | [



particularly resistant to oxidation, can withstand extreme pressures and temperatures and shows excellent adhesion and water-resistance.

Pins and bushings

[12] Designed to make it easier to mount all Indeco products onto the excavator boom, with or without a mounting bracket.

Mounting brackets

Each Indeco mounting bracket model [13] can be used with all Indeco products in the same class.

Folding mounting bracket

A special mounting bracket **14** for folding the hammer away directly under the carrier boom.

Connecting hoses

We recommend using original Indeco high- and lowpressure hoses **[15]** to connect various tools to the hydraulic system on the carrier.

The tools

Chisel tool

Suitable for all earthworking or narrow-section excavation jobs on medium to hard stratified rock.

Moil point tool

Suitable for breaking up concrete or medium-hard, non-stratified rock. Secondary demolition: average, hard or extremely hard blocks.

Asphalt cutter / shovel tool

For cutting or breaking the road surface, breaking floors, walls, brick or tuff walls. Available in the in-line (asphalt cutter) and 90° transversal (shovel) versions according to the working direction.

Pile driver

Suitable for pilework or press-moulded supports for guardrails, etc.

Pyramidal point

Suitable for demolishing hard reinforced concrete flooring, as well as sedimentary material.

Cobra chisel tool

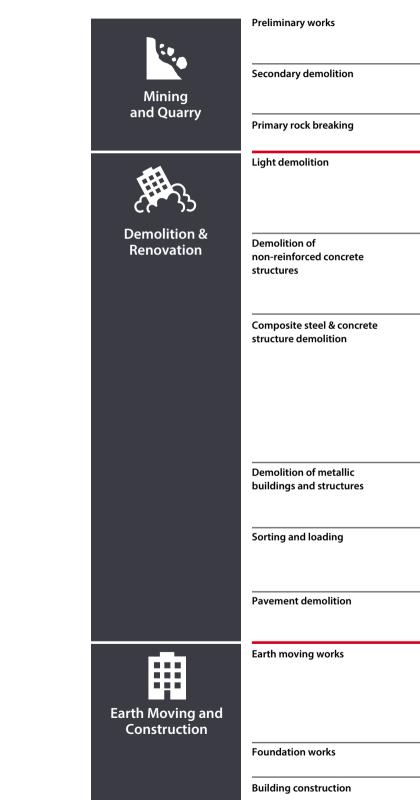
Suitable for all types of excavation work on medium-hard to hard rock, non-stratified rock or rock which tends to pulverise when being broken up, puddingstones.


Blunt tool

Suitable for breaking up blocks of any hardness, or to reduce the size of rubble.




Application areas





 $\overline{}$





• Overburden removalOO• Bench, road & ramp levelingOO• Boulder reduction in rock pileOO• Boulder reduction in rock pileOO• Removing blockagesOOat crushing systemsOO• Selective rock breakingOO• Blastfree miningOO• Demolition of masonry structuresOO• Demolition of masonry structuresOO• Natural stoneOO• Natural stoneOO• Autoclaved aerated concreteOO• Primary demolition of lightweight and standard concreteOO• Primary demolition of lightweight and standard concreteOO• Primary demolition of lightweight and standard reinforced concreteOO• Primary demolition floors, slabs and beamsOO• Primary demolition floors, slabs and beamsOO• Secondary Demolition floors, slabs and beamsOO• Separating rebars from pillars and strutsII• Fiber-reinforced concreteOO• Cutting relensesII• Cutting relensesII• Cutting relensesII• Cutting relensesOO• Cutting relensesOO• Cutting relensesOO• Cutting relensesOO• Cutting relensesOO• Cutting relensesOO• Cu		L	Μ	S
Bench, road & ramp leveling O O Roof, face & rib scaling O O Boulder reduction in rock pile O O Removing blockages O O at crushing systems O O • Selective rock breaking O O • Blastfree mining O O • Demolition of masony structures O O • Renovation of interiors O O • Natural stone O O • Renovation of interiors O O • Autoclaved aerated concrete O O • Primary demolition of lightweight and standard concrete O O • Wall Elements O O O • Verimary demolition of lightweight and standard reinforced concrete O O • Primary demolition of flops, slabs and beams O O • Secondary Demolition floors, slabs and beams O O • Fiber-reinforced concrete O O O • Fiber-reinforced concrete O O O • Cutting rebars and steel reinforcements I I <td>• Overburden removal</td> <td></td> <td>0</td> <td></td>	• Overburden removal		0	
• Roof, face & rib scaling O O • Boulder reduction in rock pile O O • Removing blockages O O at crushing systems O O • Selective rock breaking O O • Blastfee mining O O • Bendition of masonry structures O O • Demolition of masonry structures O O • Brickwork O O • Natural stone O O • Autoclaved aerated concrete O O • Primary demolition of lightweight and standard concrete O O • Primary demolition of heavyweight concrete O O • Primary demolition of heavyweight stel - reinforced concrete O O • Primary demolition of nors, slabs and beams O O • Secondary Demolition floors, slabs and beams O O • Secondary Demolition of refineries O O • Cutting rebars from pillars I I and struts I I I • Loting of Metal and steel structures I I			-	
Boulder reduction in rock pile O Removing blockages O O at crushing systems O O Selective rock breaking O O Blastfree mining O O Demolition of masonry structures O O Natural stone O O Renovation of interiors O O Autoclaved aerated concrete O O Primary demolition of lightweight and standard concrete O O Primary demolition of lightweight and standard creinforced concrete O O Primary demolition of lightweight and standard reinforced concrete O O Primary demolition of loghtweight sel - reinforced concrete O O Secondary Demolition floors, slabs and beams O O Secondary Demolition of refineries I I Cutting rebars and	·		-	
• Removing blockages at crushing systems O O O • Selective rock breaking O O O • Blastfree mining O O O • Demolition of masonry structures O O O • Natural stone O O O • Primary demolition of lightweight and standard concrete O O O • Primary demolition of lightweight and standard reinforced concrete O O O • Primary demolition of heavyweight stel - reinforced concrete O O O • Primary demolition floors, slabs and beams O O O • Separating rebars from pillars and struts I I • Fiber-reinforced concrete O O O • Cutting rebars and stel el reinforcements I I • Cutting refere	_	_		
at crushing systemsOOOSelective rock breakingOOOBlastfree miningOOODemolition of masonry structuresOOOBrickworkOOONatural stoneOOORenovation of interiorsOOOAutoclaved aerated concreteOOOPrimary demolition of lightweight and standard concreteOOOPrimary demolition of heavyweight concreteOOOPrimary demolition of heavyweight and standard concreteOOOPrimary demolition of heavyweight stel- reinforced concreteOOOPrimary demolition flors, slabs and beamsOOOSecondary Demolition flors, slabs and beamsOOOSeparating rebars from pillars and strutsOOOFiber-reinforced concreteOOOOCutting rebars and steel structuresOOOCutting reinforcementsDOOSortingOOOOSite clean-upOOOOAsphaltOOOOFibor-reteOOOOConcreteOOOOSortingOOOOStec dean-upOOOFibor levelingOOOFilor levelingOO <td>· · · · · · · · · · · · · · · · · · ·</td> <td></td> <td>0</td> <td></td>	· · · · · · · · · · · · · · · · · · ·		0	
• Selective rock breaking O O • Blastfree mining O O • Demolition of masonry structures O O • Brickwork O O • Natural stone O O • Renovation of interiors O O • Autoclaved aerated concrete O O • Primary demolition of lightweight and standard concrete O O • Primary demolition of heavyweight concrete O O • Wall Elements O O O • Secondary demolition of heavyweight steel - reinforced concrete O O O • Primary demolition of heavyweight steel - reinforced concrete O O O • Secondary Demolition floors, slabs and beams O O O • Secondary Demolition floors, slabs and beams O O O • Secondary Demolition floors, slabs and beams O O O • Secondary Demolition floors, slabs and beams O O O • Secondary Demolition floors, slabs and beams O O O • Cutting rebars from pillars and struts I I<		0	0	0
Blastfree mining O O Demolition of masonry structures O O Brickwork O O Natural stone O O Natural stone O O Natural stone O O Autoclaved aerated concrete O O Primary demolition of lightweight and standard concrete O O Primary demolition of heavyweight concrete O O Wall Elements O O O Secondary demolition of heavyweight steel - reinforced concrete O O Primary demolition floors, slabs and beams O O Secondary Demolition floors, slabs and beams O O Secondary Demolition forcerete O O O Fiber-reinforced concrete O O O Cutting rebars and steel reinforcements I I I Loading I I I I Cutting of Metal and steel structures I I I Storting I I I I Loading				
Demolition of masony structuresOOBrickworkOONatural stoneOORenovation of interiorsOOAutoclaved aerated concreteOOPrimary demolition of lightweight and standard concreteOOPrimary demolition of lightweight concreteOOWall ElementsOOOSecondary demolition of heavyweight concreteOOWall ElementsOOOSecondary demolition of heavyweight steel - reinforced concreteOOPrimary demolition of hoavyweight steel - reinforced concreteOOSecondary Demolition floors, slabs and beamsOOSeparating rebars from pillars and strutsOOSeparating rebars and steel reinforcementsOOCutting of Metal and steel structuresOOCutting rebars and steel structuresOOSortingOOOSte clean-upOOAsphaltOOOConcreteOOOComposite surfacesOOOComposite surfacesOOOFloordalingOOOSortingOOOLoadingOOOSortingOOOSte clean-upSOOComposite surfacesOOOFloordalionOOO <t< td=""><td>5</td><td></td><td>0</td><td></td></t<>	5		0	
Brickwork O O Natural stone O O Renovation of interiors O O Autoclaved aerated concrete O O Primary demolition of lightweight and standard concrete O O Primary demolition of heavyweight concrete O O Wall Elements O O O Secondary demolition O O O Primary demolition of heavyweight steel - reinforced concrete O O O Primary demolition floors, slabs and beams O O O Secondary Demolition floors, slabs and beams O O O Separating rebars from pillars and struts O O O Fiber-reinforced concrete O O O O Cutting rebars and steel reinforcements O O O O Loading O O O O O O Sorting O O O O O O O O O O O O O O O O </td <td>• Blastfree mining</td> <td>0</td> <td></td> <td></td>	• Blastfree mining	0		
Natural stone O O Renovation of interiors O O Autoclaved aerated concrete O O Primary demolition of lightweight and standard concrete O O Primary demolition of heavyweight concrete O O Wall Elements O O O Secondary demolition O O O Primary demolition of lightweight and standard reinforced concrete O O O Primary demolition of heavyweight stel - reinforced concrete O O O Primary demolition floors, slabs and beams O O O Secondary Demolition floors, slabs and beams O O O Separating rebars from pillars and struts O O O Fiber-reinforced concrete O O O O Cutting rebars from pillars O O O O Cutting rebars and steel reinforcements O O O O Loading O O O O O O Vaste handling O O O <	Demolition of masonry structures	0	0	0
• Renovation of interiors O • Autoclaved aerated concrete O O • Primary demolition of lightweight and standard concrete O O • Primary demolition of heavyweight concrete O O O • Wall Elements O O O O • Wall Elements O O O O • Secondary demolition of lightweight and standard reinforced concrete O O O • Primary demolition of lightweight steel - reinforced concrete O O O • Primary demolition floors, slabs and beams O O O • Secondary Demolition floors, slabs and beams O O O • Secondary Demolition floors, slabs and beams O O O • Secondary Demolition of refineres O O O O • Cutting rebars and steel reinforcements I I I I • Demolition of refineries I<	Brickwork		0	0
Autoclaved aerated concrete O O Primary demolition of lightweight and standard concrete O O Primary demolition of heavyweight concrete O O Wall Elements O O O Secondary demolition O O O Primary demolition of lightweight and standard reinforced concrete O O O Primary demolition of heavyweight steel - reinforced concrete O O O Secondary Demolition floors, slabs and beams O O O Separating rebars from pillars and steel reinforced concrete O O O Fiber-reinforced concrete O O O O Cutting rebars and steel reinforcements I I I Ubernolition of refineries I I I Cutting of Metal and steel structures I I I Cutting reinforcements I I I I Sorting I I I I I I I Sorting I I I I I I I <td>Natural stone</td> <td></td> <td>0</td> <td>0</td>	Natural stone		0	0
• Primary demolition of lightweight and standard concrete 0 0 0 • Primary demolition of heavyweight concrete 0 0 0 • Wall Elements 0 0 0 0 • Secondary demolition 0 0 0 0 • Primary demolition of lightweight and standard reinforced concrete 0 0 0 • Primary demolition floors, slabs and beams 0 0 0 • Secondary Demolition floors, slabs and beams 0 0 0 • Separating rebars from pillars and struts 0 0 0 0 • Fiber-reinforced concrete 0 0 0 0 0 • Cutting rebars from pillars and steel reinforcements 0 0 0 0 • Demolition of refineries 0				0
standard concreteOOOPrimary demolition of heavyweight concreteOOOWall ElementsOOOOSecondary demolitionOOOOPrimary demolition of lightweight and standard reinforced concreteOOOPrimary demolition of heavyweight steel - reinforced concreteOOOSecondary Demolition floors, slabs and beamsOOOSeparating rebars from pillars and strutsOOOFiber-reinforced concreteOOOOCutting rebars and steel reinforcementsIIIOutgoing of Metal and steel structuresIIIICutting reinforcementsIIIIISortingIIIIIIILoadingIII </td <td>Autoclaved aerated concrete</td> <td>0</td> <td>0</td> <td>0</td>	Autoclaved aerated concrete	0	0	0
standard concrete Image: Concrete Image: Concrete Image: Concrete Image: Primary demolition of lightweight and standard Image: Concrete Image: Concrete Image: Concrete Image: Primary demolition of heavyweight steel - reinforced concrete Image: Concrete Image: Concrete Image: Concrete Image: Primary demolition of heavyweight steel - reinforced concrete Image: Concrete Image: Concrete Image: Concrete Image: Secondary Demolition floors, slabs and beams Image: Concrete Image: Concrete Image: Concrete Image: Secondary Demolition floors, slabs and beams Image: Concrete Image: Concrete Image: Concrete Image: Secondary Demolition of refineries Image: Concrete Image: Concrete Image: Concrete Image: Cutting refineries Image: Concrete Image: Concrete Image: Concrete Image: Concrete Image: Cutting refindercements Image: Concrete Image: Concrete Image: Concrete Image: Concrete Image: Concrete Image: Concrete Image: Concrete Image: Concrete Image: Concrete Image: Concrete Image: Concrete Image: Concrete Image: Concrete Image: Concrete Image: Concrete Image: Conconconcrete Image: Concrete <td> Primary demolition of lightweight and </td> <td></td> <td>0</td> <td>0</td>	 Primary demolition of lightweight and 		0	0
Wall ElementsOOOSecondary demolitionOOOPrimary demolition of lightweight and standard reinforced concreteOOPrimary demolition of heavyweight steel - reinforced concreteOOSecondary Demolition floors, slabs and beamsOOSeparating rebars from pillars and strutsOOFiber-reinforced concreteOOCutting rebars and steel reinforcementsOOCutting of Metal and steel structuresOOCutting reinforcementsOOCutting reinforcementsOOCutting celores/beamsOOCutting reinforcementsOOSortingOOLoadingOOVaste handlingOOSite clean-upOOAsphaltOOConcreteOOOOOFloor levelingOOSoil compactionOOFloor levelingOOSoil compactionOOTrench compactionOOGround levelingOOSourd goil of bulk materialOOBuilding foundation excavationOOFloor levelingOOFloor levelingOOFloor levelingOOFloor levelingOOFloor levelingOOFlourd levelingOO </td <td>standard concrete</td> <td></td> <td><u> </u></td> <td></td>	standard concrete		<u> </u>	
Secondary demolition O O Primary demolition of lightweight and standard reinforced concrete O O Primary demolition of heavyweight steel - reinforced concrete O O Secondary Demolition floors, slabs and beams O O Separating rebars from pillars and struts O O Fiber-reinforced concrete O O O Cutting rebars and steel reinforcements O O O Cutting of Metal and steel structures O O O Cutting reinforcements O O O Cutting reinforcements O O O Sorting O O O O Loading O O O O Vaste handling O O O O Sorting O O O O Loading O O O O Sorting O O O O O Corcrete O O O O O O O Soil compaction </td <td></td> <td></td> <td>0</td> <td>-</td>			0	-
• Primary demolition of lightweight and standard 0 0 • Primary demolition of heavyweight steel - 0 0 • reinforced concrete 0 0 • Secondary Demolition floors, slabs and beams 0 0 • Separating rebars from pillars 0 0 and struts 0 0 0 • Fiber-reinforced concrete 0 0 0 • Cutting rebars from pillars 0 0 0 • Cutting rebars and steel reinforcements 0 0 0 • Demolition of refineries 0 0 0 0 • Cutting relars/beams 0 0 0 0 0 0 0 0 1		-	-	-
reinforced concreteOOPrimary demolition of heavyweight steel - reinforced concreteOOSecondary Demolition floors, slabs and beamsOOSeparating rebars from pillars and strutsIIFiber-reinforced concreteOOOCutting rebars and steel reinforcementsIIDemolition of refineriesIIICutting steel girders/beamsIIICutting relars/beamsIIICutting relars/beamsIIISortingIIIICutting relars/beamsIIIICutting relars/beamsIIIIConcreteOO <td>Secondary demolition</td> <td>0</td> <td>0</td> <td>0</td>	Secondary demolition	0	0	0
reinforced concrete O O •Primary demolition of heavyweight steel - O O •secondary Demolition floors, slabs and beams O O •Separating rebars from pillars A A and struts O O O •Fiber-reinforced concrete O O O •Cutting rebars and steel reinforcements O O O •Cutting rebars and steel structures O O O •Cutting steel girders/beams O O O •Cutting reinforcements O O O •Sorting O O O O •Loading O O O O •Ste clean-up O O O O •Asphalt O O O O •Concrete O O O O •Conrete O	 Primary demolition of lightweight and standard 		0	
reinforced concreteO• Secondary Demolition floors, slabs and beamsOO• Separating rebars from pillars and strutsI• Fiber-reinforced concreteOO• Cutting rebars and steel reinforcementsI• Demolition of refineriesI• Cutting of Metal and steel structuresI• Cutting steel girders/beamsI• Cutting reinforcementsI• Cutting steel girders/beamsI• Cutting reinforcementsI• SortingI• LoadingI• Ste clean-upI• AsphaltOO• Composite surfacesOO• Composite surfacesOO• Composite surfacesOO• Floor levelingI• Soil compactionI• Trench compactionI• Loading soil or bulk materialO• Cound excavationO• Cound levelingO• Soil compactionI• Floor levelingO• Cutting foundation excavationO• Cound levelingO• Cound levelingO• Cound levelingO• Cound levelingO• Soil compactionI• Floor levelingO• Cutting foundation excavationO• Cound levelingO• Cound levelingO• Cound levelingO• Cound levelingO• Cuttion pile drivingO			<u> </u>	
reinforced concrete 0 0 •Secondary Demolition floors, slabs and beams 0 0 •Separating rebars from pillars and struts - •Fiber-reinforced concrete 0 0 0 •Cutting rebars and steel reinforcements - 0 0 •Cutting rebars and steel structures - - 0 0 •Cutting of Metal and steel structures - - - - •Cutting steel girders/beams - </td <td>Primary demolition of heavyweight steel -</td> <td></td> <td></td> <td></td>	Primary demolition of heavyweight steel -			
Separating rebars from pillars and struts Fiber-reinforced concrete O Cutting rebars and steel reinforcements Demolition of refineries Cutting steel girders/beams Cutting reinforcements Cutting reinforcements Cutting reinforcements Cutting reinforcements Cutting reinforcements Sorting Loading Waste handling Site clean-up Asphalt O O Concrete O O O Floor leveling O Soil compaction O Trench compaction O Loading soil or bulk material O Building foundation excavation O Ground leveling O Soil compaction O Floor leveling O <	reinforced concrete		<u> </u>	
and strutsImage: constraint of the structure of t	· · · · · · · · · · · · · · · · · · ·	0	0	0
Fiber-reinforced concreteOO•Cutting rebars and steel reinforcementsI•Demolition of refineriesI•Cutting of Metal and steel structuresI•Cutting steel girders/beamsI•Cutting reinforcementsI•Cutting reinforcementsI•SortingI•LoadingI•Vaste handlingI•Site clean-upI•AsphaltOO•ConcreteOO•Composite surfacesOO•TenchingOO•Floor levelingI•Soil compactionI•Loading soil or bulk materialOO•Foundation pile drivingOO•Foundation pile drivingOO				
Cutting rebars and steel reinforcementsCutting rebars and steel reinforcements• Demolition of refineriesImage: Cutting of Metal and steel structures• Cutting of Metal and steel structuresImage: Cutting steel girders/beams• Cutting reinforcementsImage: Cutting reinforcements• Cutting reinforcementsImage: Cutting reinforcements• SortingImage: Cutting reinforcements• LoadingImage: Cutting reinforcements• Site clean-upImage: Cutting reinforcements• Site clean-upImage: Cutting reinforcements• ConcreteImage: Cutting reinforcements• Composite surfacesImage: Cutting reinforcements• Composite surfacesImage: Cutting reinforcements• Composite surfacesImage: Cutting reinforcements• Floor levelingImage: Cutting reinforcements• Soil compactionImage: Cutting reinforcements• Floor levelingImage: Cutting reinforcements• Loading soil or bulk materialImage: Cutting reinforcements• Building foundation excavationImage: Cutting reinforcements• Floornd levelingImage: Cutting reinforcements• Foundation pile drivingImage: Cutting reinforcements				
• Demolition of refineriesImage: Cutting of Metal and steel structures• Cutting of Metal and steel structuresImage: Cutting steel girders/beams• Cutting reinforcementsImage: Cutting reinforcements• Cutting reinforcementsImage: Cutting reinforcements• LoadingImage: Cutting reinforcements• Waste handlingImage: Cutting reinforcements• Site clean-upImage: Cutting reinforcements• AsphaltOO• ConcreteOO• Composite surfacesOO• Composite surfacesOO• Composite surfacesOO• Composite surfacesOO• Floor levelingImage: Cutting reinforcements• Soil compactionImage: Cutting reinforcements• Floor levelingImage: Cutting reinforcements• Loading soil or bulk materialImage: Cutting reinforcements• Building foundation excavationOO• Ground levelingOO• Foundation pile drivingImage: Cutting reinforcements		0	0	0
• Cutting of Metal and steel structuresImage: Cutting steel girders/beams• Cutting reinforcementsImage: Cutting reinforcements• SortingImage: Cutting reinforcements• LoadingImage: Cutting reinforcements• Waste handlingImage: Cutting reinforcements• Waste handlingImage: Cutting reinforcements• Site clean-upImage: Cutting reinforcements• AsphaltOO• ConcreteOO• Composite surfacesOO• Composite surfacesOO• Cond excavationOO• Floor levelingImage: Cutting reinforcements• Soil compactionImage: Cutting reinforcements• Loading soil or bulk materialImage: Cutting reinforcements• Building foundation excavationOO• Ground levelingOO• Foundation pile drivingImage: Cutting reinforcements	Cutting rebars and steel reinforcements	_		
• Cutting steel girders/beamsImage: Cutting reinforcements• Cutting reinforcementsImage: Cutting reinforcements• SortingImage: Cutting reinforcements• LoadingImage: Cutting reinforcements• LoadingImage: Cutting reinforcements• LoadingImage: Cutting reinforcements• Waste handlingImage: Cutting reinforcements• Waste handlingImage: Cutting reinforcements• Waste handlingImage: Cutting reinforcements• Site clean-upImage: Cutting reinforcements• Site clean-upImage: Cutting reinforcements• ConcreteImage: Cutting reinforcements• ConcreteImage: Cutting reinforcements• Composite surfacesImage: Cutting reinforcements• Composite surfacesImage: Cutting reinforcements• Composite surfacesImage: Cutting reinforcements• Ground excavationImage: Cutting reinforcements• Floor levelingImage: Cutting reinforcements• Soil compactionImage: Cutting reinforcements• Loading soil or bulk materialImage: Cutting reinforcements• Building foundation excavationImage: Cutting reinforcements• Ground levelingImage: Cutting reinforcements• Foundation pile drivingImage: Cutting reinforcements	Demolition of refineries			
• Cutting reinforcements Image: Cutting reinforcements • Sorting Image: Cutting reinforcements • Loading Image: Cutting reinforcements • Waste handling Image: Cutting reinforcements • Waste handling Image: Cutting reinforcements • Waste handling Image: Cutting reinforcements • Site clean-up Image: Cutting reinforcements • Asphalt O O • Concrete O O • Concrete O O • Composite surfaces O O • Composite surfaces O O • Trenching O O • Ground excavation O O • Floor leveling Image: Cutter reinforcement Image: Cutter reinforcement • Soil compaction Image: Cutter reinforcement Image: Cutter reinforcement • Loading soil or bulk material Image: Cutter reinforcement Image: Cutter reinforcement • Building foundation excavation O O Image: Cutter reinforcement • Ground leveling Image: Cutter reinforcement Image: Cutter reinforcement Image: Cutter reinforcement • Floor nule dri				
• Sorting				
• Loading	-			
•Waste handling•Waste handling•Site clean-up•AsphaltOO•ConcreteOO•Composite surfacesOO•Conund excavationOO•Floor leveling•Soil compaction•Trench compaction•Loading soil or bulk materialOO•Ground levelingOO•Foundation excavationOO•Foundation pile drivingOO				
• Site clean-up O O O • Asphalt O O O O • Concrete O O O O • Composite surfaces O O O O • Trenching O O O O • Trenching O O O O • Ground excavation O O O O • Floor leveling O O O O • Soil compaction Image: Compaction Image: Compaction Image: Compaction Image: Compaction • Loading soil or bulk material Image: Compaction Image: Compaction Image: Compaction Image: Compaction • Building foundation excavation O O O Image: Compaction Image: Compaction • Ground leveling O O O Image: Compaction Image: Compaction • Building foundation excavation O O Image: Compaction Image: Compactit				
• AsphaltOOO• ConcreteOOO• Composite surfacesOOO• Composite surfacesOOO• TrenchingOOO• Ground excavationOOO• Floor levelingOOO• Soil compactionOOO• Trench compactionOOO• Loading soil or bulk materialOOO• Building foundation excavationOOO• Ground levelingOOO• Foundation pile drivingOOO				
• Concrete 0 0 0 • Composite surfaces 0 0 0 • Trenching 0 0 0 • Trenching 0 0 0 • Ground excavation 0 0 0 • Floor leveling - - - • Soil compaction - - - • Trench compaction - - - • Loading soil or bulk material - - - • Building foundation excavation 0 0 - • Ground leveling 0 0 0 • Foundation pile driving 0 0 0				
Composite surfacesOO• Composite surfacesOO• TrenchingOO• Ground excavationOO• Floor levelingOO• Soil compactionOO• Trench compactionOO• Loading soil or bulk materialOO• Building foundation excavationOO• Ground levelingOO• Foundation pile drivingOO	· · · · · · · · · · · · · · · · · · ·			
TrenchingOO• TrenchingOO• Ground excavationOO• Floor levelingOO• Soil compactionOO• Trench compactionOO• Loading soil or bulk materialOO• Building foundation excavationOO• Ground levelingOO• Foundation pile drivingOO				-
• Ground excavation O O O • Floor leveling - - - • Soil compaction - - - • Trench compaction - - - • Loading soil or bulk material - - - • Building foundation excavation O O - • Ground leveling O O - • Foundation pile driving O O -	Composite surfaces	0	0	0
Floor leveling C C • Floor leveling • Soil compaction • Trench compaction • Loading soil or bulk material • Building foundation excavation O O • Ground leveling O O • Foundation pile driving O O		0	0	0
Soil compaction Trench compaction Loading soil or bulk material Building foundation excavation Ground leveling O O Foundation pile driving O O		0	0	0
• Trench compaction Image: Compact of the second secon				
• Loading soil or bulk material O • Building foundation excavation O • Ground leveling O • Foundation pile driving O				
Building foundation excavation O Ground leveling O Foundation pile driving O O				
Ground leveling O O O O Foundation pile driving O O		_		
Foundation pile driving O O		0	0	
	Ground leveling	0	0	
Compaction around pillars			0	0
	Compaction around pillars			

			L	Μ	S
	Tunnelling	Tunnel excavation	1 0	0	0
		Roof, face & rib scaling	0	0	0
	Underwater application	Dredging	0	0	0
	onderwater application	Dredging Dock deepening & extension	0	0	0
		Canal deepening & extension	0	0	0
uctures		Loading soil or bulk material	- U		0
		Handling rock or breakwaters			
	Tuanahina				
	Trenching	Oil & gas, water & sewage	0	0	0
		(deep trenching) • Trenching			
		Trench soil compaction		0	0
				0	0
	Road construction	Pile driving and guard rail driving		0	0
		Asphalt repair			
		 Maintenance work (driveways, sidewalks and 			
		parking lots)			
		Block paving			
	Slag recycling	Boulder reduction in slag heaps	0	0	
		Removing blockages	0	0	0
		at crushing systems	Ŭ	–	
· ·	Cleaning & debricking	• Ladles	0	0	0
irgical		Converter mouths	0	0	0
stry		• Kilns	0	0	0
	Gardening	• Fencing	0	0	0
	& Landscaping	Ground excavation	0	0	0
		Rock breaking	0	0	0
		• Pit planting	0	0	0
lture		Stump splitting	0	0	0
restry		Golf course maintenance			
		Root and stump grinding			
		Hedgerow clearance and rejuvenation			
		 Grinding of logging residues 			
	Forestry	Timber log handling			
		Maintenance of green area, small trees and brush			
		Creation and upkeep of woodland corridors and			<u> </u>
		firebreaks			
		Tree clearing			
		Vegetation clearing			<u> </u>
		Branch clearing			










Α an

L Large hammers

Small hammers



The full range of other Indeco products

Pro	oducts	Wei	ght	I	Pro	ducts	Wei	ght
HP	150	135	lbs	<u>_</u> H	Р	3000	2650) lbs
HP	200	180	lbs	Н	Р	4000	3320) Ibs
HP	200 Heavy Duty	220	lbs	Н	Ρ	4500	3740	lbs
HP	350	360	lbs	Н	Р	5000	4200) Ibs
HP	550	510	lbs	Н	Р	6000	5000) lbs
HP	800	710	lbs	Н	Р	7500	5550) Ibs
HP	1000	860	lbs	Н	Р	10000	6950) Ibs
HP	1100	980	lbs	Н	Р	11000	7950) Ibs
HP	1250	1220	lbs	Н	Р	12000	9900	lbs
HP	1500	1440	lbs	Н	Р	14000	11600	lbs
HP	1800	1880	lbs	Н	Ρ	16000	17200) Ibs
HP	2000	2250	lbs	Н	Ρ	25000 Plus	24400) Ibs

Platinum Warranty

The professional competency which Indeco technicians bring to their job and the easy availability of spare parts in all of its distribution centers enables Indeco to guarantee after-sales service anywhere in the world, that is both rapid and capable of resolving any type of problem. Indeco North America offers an optional Platinum Warranty, which guarantees a hammer owner maximum productivity for a minimal up front purchase. The Platinum Warranty offers virtual "bumper-to-bumper" coverage for a period of twenty-four months.

USA Version

EN

INDECO North America

135 Research Drive Milford CT, 06460 **PH.** (203) 713-1030 - **F** (203) 713-1040 www.indeco-breakers.com

AUTHORISED DEALER

The contents of this publication may not be reproduced in whole or in part without prior authorization from the Indeco ind S.p.a. All rights reserved. Trademarks used in this catalog are the property of their respective holders.



Department of Administration Purchasing Division 2019 Washington Street East Post Office Box 50130 Charleston, WV 25305-0130

State of West Virginia Centralized Request for Quote Equipment

Proc Folder:

1300745

Doc Description: ADDENDUM NO_4 Hydraulic Hammer w/mounting

Reason for Modification: ADDENDUM NO_4

Vendor Questions and Responses

Central Master Agreement **Proc Type:**

Date Issued

Solicitation Closes

Solicitation No



and a second	and the second second and the second	
2023-11-29 13:30	CRFQ 0803 DOT2400000041	5
	and a second of a second second as a second property of the second of the second second second second second se	the second of th

BID RECEIVING LOCATION	
BID CLERK DEPARTMENT OF ADMINISTRATION PURCHASING DIVISION 2019 WASHINGTON ST E CHARLESTON WV 25305	
US	

VENDOR

Vendor Customer Code:

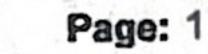
ner Code: 218366 Ruad Equipment Vendor Name :

```
per Book 600
Address :
Street :
          Nitro
City:
                                                               Zip: 25143
                                              USA
                                     Country:
           wv
State :
Principal Contact: Run Jacobs
Vendor Contact Phone: 304-755-7188
                                              Extension:
FOR INFORMATION CONTACT THE BUYER
John W Estep
304-558-2566
john.w.estep@wv.gov
```

DATE (1-21-23 Vendor Signature X FEIN# 61-0445455 Jacla

All offers subject to all terms and conditions contained in this solicitation

Nov 20, 2023 Date Printed:



FORM ID: WV-PRC-CRFQ-002 2020/05

ADDITIONAL INFORMATION

ADDENDUM NO_4

Addendum No_4 issued to publish and distribute the attached information to the Vendor Community

REQUEST FOR QUOTATION:

The West Virginia Purchasing Division is soliciting bids on behalf of West Virginia Division of Highways to establish an open-end contract for a Rammer R16P or Equal Hydraulic Hammer. Per the Bid Requirements, Specifications, Terms and conditions attached to this solicition.

INVOICE TO		SHIP TO			
DIVISION OF HIGHWAYS	S and the second s	DIVISION O	F HIGHWA	YS	
EQUIPMENT DIVISION F	RT 33	EQUIPMENT	DIVISION	1	
83 BRUSHY ROAD CROSSING, PO BOX 610)	83 BRUSHY CROSSING	FORK RD		
BUCKHANNON	WV	BUCKHANN	ON	WV	
US		US		•	
Line Comm Ln De	SC	Qty	Unit Iss		
1 Hydraulic Har	nmer	10.00000	EA	d 34.981	\$349,810.00
Comm Code	Manufacturer	Specification	I successive and the second	Model #	
22101700	Indeco	Nyd. Honne	2-V	HPZUUD	-FS

Extended Description: اس المن المحرفة, المحرفة المحة المحرفة المحموة المحموة المحرفة المحموة المحموة المحصوة المحصوة المحصوة المحصوة المحصوة المحموة المحصوة المحموة المحموة المحصوة المحصوة المحصوة المحصوة المحصوة

INVOIC	ETO	SHIP TO			
DIVISIC	ON OF HIGHWAYS	DIVISIO	N OF HIGHWAYS	Water Schligter - Stars - Stars	
WAN SAME LES	MENT DIVISION RT 33	EQUIPM	ENT DIVISION		
83 BRUSHY ROAD CROSSING, PO BOX 610		83 BRUS CROSSI	SHY FORK RD NG		
	IANNON WV	BUCKHA	ANNON	WV	
US		US			
Line	Comm Ln Desc	Qty	Unit Issue	Unit Price	Total Price
2	Complete Mounting for Link Belt 145X3	1.00000	EA	\$ 2.090	# 2,090.007
Comm	Code Manufacturer	Specifica	tion	Model #	

22101700

Indeco mounting Bracket

Extended Description: Complete Mounting for Link Belt 145X3

Date Printed: Nov 20, 2023

Page: 2

FORM ID: WV-PRC-CRFQ-002 2020/05

The states of the

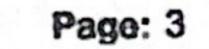
NVOICE TO		SHIP TO			
DIVISION OF HIGHWAYS		DIVISION O	FHIGHWAYS		
EQUIPMENT DIVISION RT 33		EQUIPMEN			
83 BRUSHY ROAD		83 BRUSHY			
CROSSING, PO BOX 610		CROSSING		NAR /	
BUCKHANNON	WV	BUCKHANN	ION	WV	
US	an ana ang a na ang ang ang ang ang ang	US	and a second and a s	and the second s	and have adversed to a second state of the sec
Line Comm Ln Desc		Qty	Unit Issue	Unit Price	Total Price
	for John Deere 135G	1.00000	EA 5	2.090	\$2,090.00
Comm Code	Manufacturer	Specificatio	n	Model #	non i Brann i transmir protestato protestato e i su secondario de la secondaria de la secondaria de la secondari
22101700	Indeco	mounting	bracket	ne ne sin di na mana di man	the water is a set of the second s
Extended Description: Complete Mounting for John De	ere 135G				
INVOICE TO		SHIP TO			
DIVISION OF HIGHWAYS		DIVISION C	F HIGHWAYS		
EQUIPMENT DIVISION RT 33		EQUIPMEN	T DIVISION		
83 BRUSHY ROAD		83 BRUSH	FORK RD		
CROSSING, PO BOX 610		CROSSING			
BUCKHANNON	WV	BUCKHANN	ION	WV	
US		US			
Line Dece		Qty	Unit Issue	Unit Price	Total Price
Line Comm Ln Desc					#2,090.00

Comm Code	Manufacturer	Specification	Model #
22101700	Indeco	mounting bracket	

Extended Description:

Complete Mounting for Volvo EC140E

Date Printed: Nov 20, 2023



FORM ID: WV-PRC-CRFQ-002 2020/05

and and provide the second sec

INVOICE T	0			SHIP TO	

Indeco


Comm (Code Manufacturer	Specifica	tion	Model #	
5	Complete Mounting for Case CX145D	1.00000	EA	\$ 2090	\$ 2,090.0
Line	Comm Ln Desc	Qty	Unit Issue	Unit Price	Total Price
US		US	No. A MARK SAME AND A		
BUCKH	ANNON	BUCKHA	NNON	WV	
83 BRUSHY ROAD CROSSING, PO BOX 610		83 BRUSHY FORK RD CROSSING			
	IENT DIVISION RT 33		ENT DIVISION		
DIVISIO	N OF HIGHWAYS	DIVISION	OF HIGHWAYS		

22101700

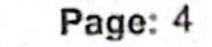
mounting bracklet

Extended Description: Complete Mounting for Case CX145D

SCHEDULE OF EVENTS					
Event	Event Date				
Pre-bid - Equip Division - Buckhannon, WV 1:00PM	2023-11-09				
Tech Question due by 10:00am	2023-11-16				
	<u>Event</u> Pre-bid - Equip Division - Buckhannon, WV 1:00PM				



Date Printed: Nov 20, 2023



FORM ID: WV-PRC-CRFQ-002 2020/05

ADDENDUM ACKNOWLEDGEMENT FORM SOLICITATION NO.: CRFQ DOT2400000041

Instructions: Please acknowledge receipt of all addenda issued with this solicitation by completing this addendum acknowledgment form. Check the box next to each addendum received and sign below. Failure to acknowledge addenda may result in bid disqualification.

Acknowledgment: I hereby acknowledge receipt of the following addenda and have made the necessary revisions to my proposal, plans and/or specification, etc.

Addendum Numbers Received:

(Check the box next to each addendum received)

 Addendum No. 1
 []
 Addendum No. 6

[X] Addendum No. 2 [] Addendum No. 7

[] Addendum No. 3 [] Addendum No. 8

[X] Addendum No. 4 [] Addendum No. 9

[] Addendum No. 5 [] Addendum No. 10

I understand that failure to confirm the receipt of addenda may be cause for rejection of this bid. I further understand that that any verbal representation made or assumed to be made during any oral discussion held between Vendor's representatives and any state personnel is not binding. Only the information issued in writing and added to the specifications by an official addendum is binding.

Rudd Equipment Company

Date

Then

Authorized Signature

11-27.23

NOTE: This addendum acknowledgement should be submitted with the bid to expedite document processing.

VENDOR: _____ Hyd

Hydraulic Hammer

ltem No.	Description:	Model & Part Number Being Bid	Estimated Unit Quantity	Unit Price	Item Total Cost	
1	Rammer R16P Hydraulic Hammer or Equal	INDECO HP2000-FS	10	\$34,981.00	\$349,810.00	
2	Complete mounting for Link Belt 145X3	INDECO MOUNTING BRACKET	1	\$2,090.00	\$2,090.00	
3	Complete mounting for John Deere 135G	INDECO MOUNTING BRACKET	1	\$2,090.00	\$2,090.00	
4	Complete mounting for Volvo EC140E	INDECO MOUNTING BRACKET	1	\$2,090.00	\$2,090.00	
5	Complete mounting for Case CX145D	INDECO MOUNTING BRACKET	1	\$2,090.00	\$2,090.00	
	Total Bid Cost \$358,170.00					
	Bid Will Be Awarded To The Lowest Overall Bid Total For All Items					
	Vendor Information					
	Company Name: RUDD EQUIPMENT COMPANY, INC.					
	Contact Manager: RON JACOBS Address: PO BOX 610, NITRO, WV 25143					
	Phone: 304-755-7788					
	Fax: 304-755-7990					
-	E-mail: RJACOBS@RUDDEQUIPMENT.COM					
	Signature:					

INDECO North America 135 Research Drive



Milford, CT 06460



Standard New Breaker Limited Warranty

INDECO N.A. warrants New Indeco Breakers to be free of defects in materials or workmanship subject to the following terms and conditions.

- Warranty period shall be 12 months from date of first installation, based on a standard, 1 shift, 40 hour, work week, providing the first installation takes place within 12 months of the original INDECO to Distributor Invoice date. If a Breaker is being installed for the first time 12 months after the original Invoice date, the Distributor must contact INDECO for Warranty Policy.
- 2) This Warranty covers hourly Labor as listed in the INDECO Flat Rate Schedule at **75%** of the Distributors shop labor rate. INDECO **does not** reimburse for mileage charges.
- 3) This Warranty covers Breakers used in accordance with published INDECO maintenance and operation procedures.
- 4) This warranty does not cover failures determined by INDECO to be due to lack of lubrication, improper installation, poor maintenance or improper operation.
- 5) This warranty **does not** cover the replacement of Wear Items.

The following parts are considered to be Wear Items:

Insert Bushing & Circlip	Side Shocks
Upper Tool Bushing	Top Shock
Upper Spacer	Tool Retainers
Lock Bolts	Wear Pads
Tool Stool New INDECOT 184 1	

Tool Steel – Note: INDECO Tool Steel is covered by the INDECO Tool Steel Limited Warranty (WAR-0015-TS-90)

6) This Warranty **does not** cover the replacement of service items.

The follo	wing	parts	are	considered	Service	Items:	

O-rings	Seals
Diaphragms	Roll Pins
Grease fittings	Springs

- 7) This warranty **does not** cover loss of operating time, loss of use or consequential damages to the carrier or other equipment.
- 8) This warranty does not cover transportation or freight cost. Associated cost for transportation of the Breaker to an INDECO repair facility is the responsibility of the Unit Owner.
- 9) The repair or replacement of parts during the warranty period **does not** prolong this warranty.
- 10) This Warranty **does not** cover, or include, items sold with, or attached to, the Breaker. Examples: Mounting Brackets, Power Lube Systems, Underwater Kits, Hydraulic Kits and Hoses.
- 11) Use of Non INDECO OEM Spare parts and/or Tools will **terminate** this warranty.
- 12) Altering or modifying of the Breaker without the written approval by INDECO will **terminate** this warranty and any obligations under this warranty.
- 13) **Fraudulent Warranty Claims and Waiver of Right to Future Warranty Claims.** Distributor understands and agrees that if Distributor submits a fraudulent Warranty Claim on this Limited Warranty, Distributor hereby waives it's right to all further Warranty Claims (Fraudulent and NON-Fraudulent).
- 14) Warranty Registration: INDECO assumes no liability for warranty request submitted for products for which a New Product Warranty Registration form has not been completed and submitted to INDECO within 60 days from the time of first installation of the Breaker. Any warranty request submitted for a product for which INDECO does not have a New Product Warranty Registration form on file will be denied.

WAR-0010A-1YR-BR REV 010114a

W-10a